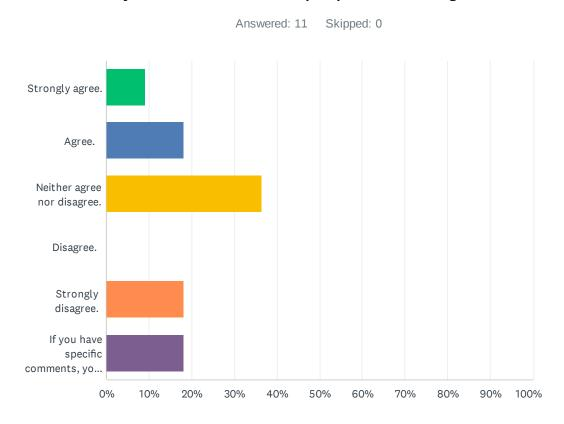
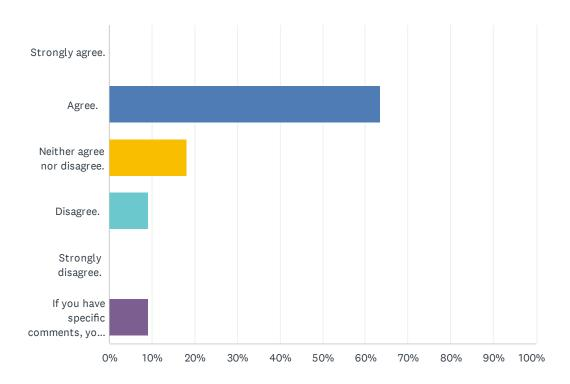
Q1 As part of the APO's Carbon Reduction Program solicitation this spring, the City of Sartell was successful in receiving \$165,333 in federal funding assistance to purchase four electric vehicle (EV) police vehicles. While the federal funds for this project won't be available until 2026, the City of Sartell would like to initiate a purchase order for these vehicles this fall (2024) in order to ensure the prices initially quoted to the police department during the grant process will be honored. As a result, the City is requesting to ADD this project to the 2024-2027 TIP in to allow for a purchase order to be completed at the start of the new federal fiscal year (Oct. 1, 2024). The city will be fronting the federal funds of \$165,333 (waiting for federal reimbursement in 2026) as well as contributing \$51,447 in local funds for this project for a total estimated cost of \$216,780. How do you feel about this proposed change?



ANSWER	CHOICES	RESPONSES	
Strongly a	gree.	9.09%	1
Agree.		18.18%	2
Neither ag	ree nor disagree.	36.36%	4
Disagree.		0.00%	0
Strongly o	isagree.	18.18%	2
If you have specific comments, you may type them in below.		18.18%	2
TOTAL			11
#	IF YOU HAVE SPECIFIC COMMENTS, YOU MAY TYPE THEM IN BELOW.	DATE	
1	I read that this was already a done deal with the city getting two Chevys and two Fords. Or, is that something different?	7/5/2024 6:16 PM	
2	Waste of energy and taxpayers' monies.	7/2/2024 5:54 PM	

Q2 At the conclusion of the 2021 Minnesota Legislative Session, the state legislature had obligated funding to the Saint Cloud APO/Minnesota Department of Transportation (MnDOT) to conduct both a safety study on US 10 (from 32nd Street SE/Sherburne County CSAH 3 to 45th Ave SE/Sherburne County Road 65) as well as fund an intersection safety project on US 10. After the completion of the US 10 safety study (which was funded using MnDOT funds obligated to complete a safety study along that corridor prior to the legislative action), there was an additional \$1 million remaining to construct the intersection safety project. As a result, MnDOT and Sherburne County have identified the US 10 intersection with CR 61 as the location for this project. The county and state are proposing to realign this intersection as well as construct a westbound acceleration lane. The total estimated construction cost is \$1.6 million, with the \$1 million coming from the legislature and the \$600,000 coming from MnDOT's federal funding obligation. Because the legislative funding will expire on June 30, 2025, this project will need to be ADDED to the 2024-2027 TIP to allow for work to continue on this project and ensure funding will not expire before the project can be constructed. While this is a state funded project, MnDOT has requested Sherburne County take the lead on this. How do you feel about this proposed change?

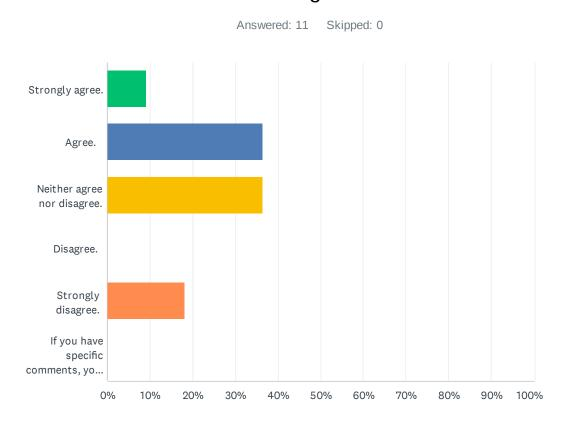
Answered: 11 Skipped: 0



ANSWER CHOICES	RESPONSES	
Strongly agree.	0.00%	0
Agree.	63.64%	7
Neither agree nor disagree.	18.18%	2
Disagree.	9.09%	1
Strongly disagree.	0.00%	0
If you have specific comments, you may type them in below.	9.09%	1
TOTAL	1	L1

#	IF YOU HAVE SPECIFIC COMMENTS, YOU MAY TYPE THEM IN BELOW.	DATE
1	Will this be aligned with the 33rd St S. eastward expansion? It would only make sense it it would.	7/5/2024 6:16 PM

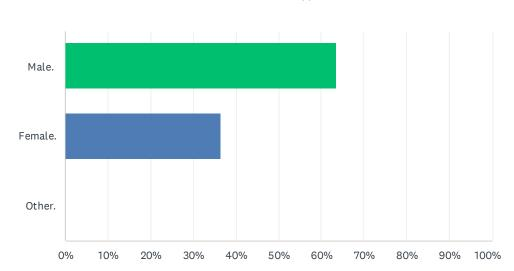
Q3 The Minnesota Department of Transportation is proposing to CHANGE THE SCOPE of a project currently programmed into the APO's 2024-2027 TIP for construction in FY 2025. The state was proposing to install dynamic messaging signs, fiber, and cameras along the I-94 corridor from US 71 in Sauk Centre to MN 24 in Clearwater. Additionally, the state was also looking to complete similar work along the MN 24 corridor in Clearwater from the I-94 interchange to Stearns CSAH 75. However, due to funding received by the state to reconstruct the I-94 interchange with MN 24 in Clearwater (outside of the APO's planning area), the state is seeking to DECREASE the scope of this project. Instead, the state is hoping to install dynamic messaging signs, fiber, and cameras along I-94 between Sauk Centre and MN 15 in Saint Cloud. The project cost of \$530,000 is not anticipated to change. How do you feel about this proposed change?



ANSWER C	HOICES	RESPONSES	
Strongly agr	ee.	9.09%	1
Agree.		36.36%	4
Neither agre	e nor disagree.	36.36%	4
Disagree.		0.00%	0
Strongly dis	agree.	18.18%	2
If you have	specific comments, you may type them in below.	0.00%	0
TOTAL			11
#	IF YOU HAVE SPECIFIC COMMENTS, YOU MAY TYPE THEM IN BELOW.	DATE	
	There are no responses.		

Q5 What is your gender?

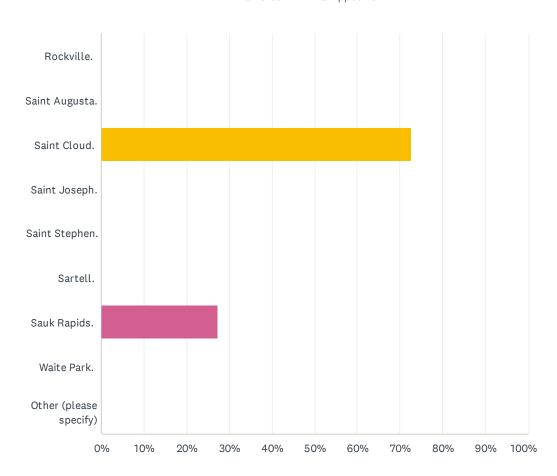
Answered: 11 Skipped: 0



ANSWER CHOICES	RESPONSES	
Male.	63.64%	7
Female.	36.36%	4
Other.	0.00%	0
TOTAL		11

Q6 In what city do you reside?

Answered: 11 Skipped: 0

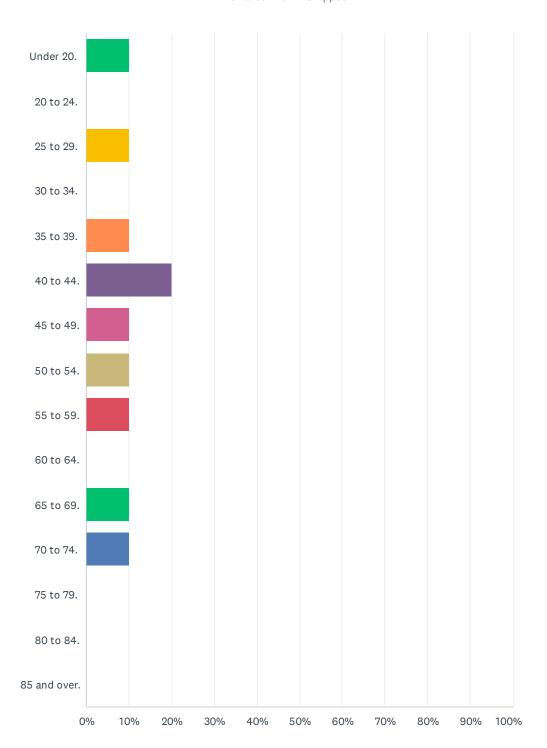


ANSWER CHOICES	RESPONSES	
Rockville.	0.00%	0
Saint Augusta.	0.00%	0
Saint Cloud.	72.73%	8
Saint Joseph.	0.00%	0
Saint Stephen.	0.00%	0
Sartell.	0.00%	0
Sauk Rapids.	27.27%	3
Waite Park.	0.00%	0
Other (please specify)	0.00%	0
TOTAL		11

#	OTHER (PLEASE SPECIFY)	DATE
	There are no responses.	

Q7 What is your age?

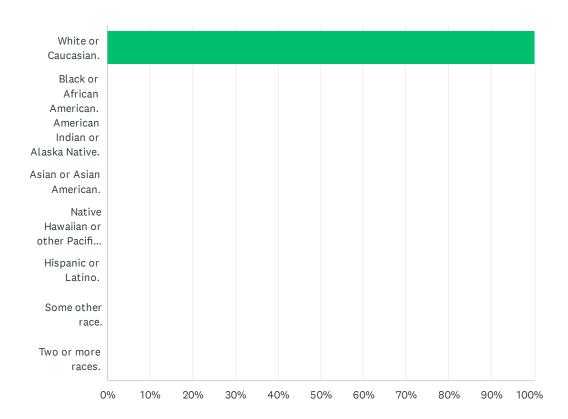
Answered: 10 Skipped: 1



ANSWER CHOICES	RESPONSES	
Under 20.	10.00%	1
20 to 24.	0.00%	0
25 to 29.	10.00%	1
30 to 34.	0.00%	0
35 to 39.	10.00%	1
40 to 44.	20.00%	2
45 to 49.	10.00%	1
50 to 54.	10.00%	1
55 to 59.	10.00%	1
60 to 64.	0.00%	0
65 to 69.	10.00%	1
70 to 74.	10.00%	1
75 to 79.	0.00%	0
80 to 84.	0.00%	0
85 and over.	0.00%	0
TOTAL		10

Q8 With what ethnicity do you most identify?

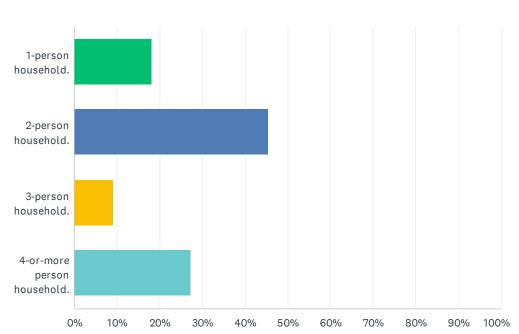
Answered: 10 Skipped: 1



ANSWER CHOICES	RESPONSES	
White or Caucasian.	100.00%	10
Black or African American.	0.00%	0
American Indian or Alaska Native.	0.00%	0
Asian or Asian American.	0.00%	0
Native Hawaiian or other Pacific Islander.	0.00%	0
Hispanic or Latino.	0.00%	0
Some other race.	0.00%	0
Two or more races.	0.00%	0
TOTAL		10

Q9 How many people live in your household?

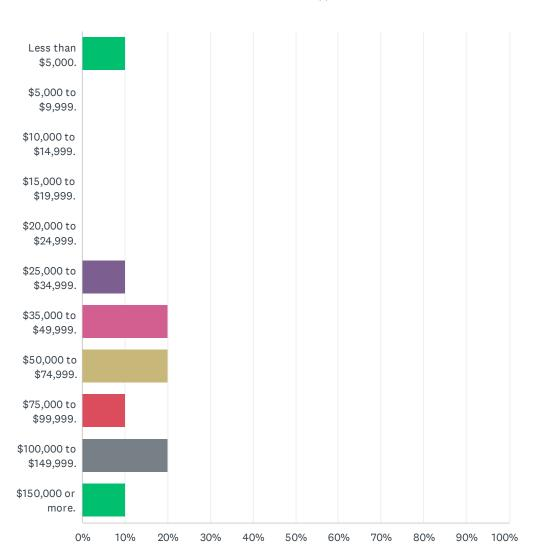




ANSWER CHOICES	RESPONSES	
1-person household.	18.18%	2
2-person household.	45.45%	5
3-person household.	9.09%	1
4-or-more person household.	27.27%	3
TOTAL		11

Q10 What was your total household income last year?

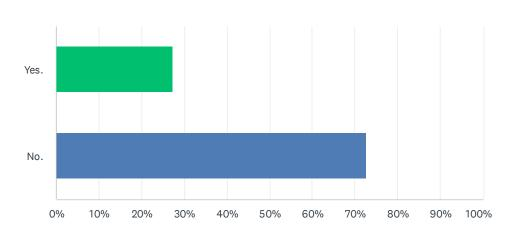




ANSWER CHOICES	RESPONSES	
Less than \$5,000.	10.00%	1
\$5,000 to \$9,999.	0.00%	0
\$10,000 to \$14,999.	0.00%	0
\$15,000 to \$19,999.	0.00%	0
\$20,000 to \$24,999.	0.00%	0
\$25,000 to \$34,999.	10.00%	1
\$35,000 to \$49,999.	20.00%	2
\$50,000 to \$74,999.	20.00%	2
\$75,000 to \$99,999.	10.00%	1
\$100,000 to \$149,999.	20.00%	2
\$150,000 or more.	10.00%	1
TOTAL		10

Q11 Do you have a physical disability?

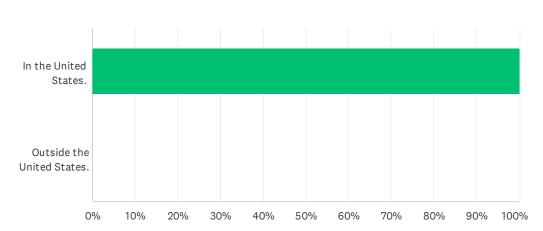




ANSWER CHOICES	RESPONSES	
Yes.	27.27%	3
No.	72.73%	8
TOTAL		11

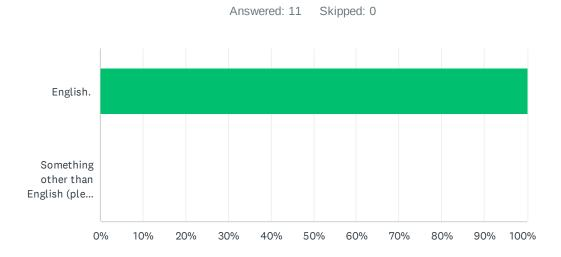
Q12 Where were you born?

Answered: 11 Skipped: 0



ANSWER CHOICES	RESPONSES	
In the United States.	100.00%	11
Outside the United States.	0.00%	0
TOTAL		11

Q13 What is the primary language spoken in your home?



ANSWER C	NSWER CHOICES RESPONSES		
English.		100.00%	11
Something of	other than English (please specify).	0.00%	0
TOTAL			11
#	SOMETHING OTHER THAN ENGLISH (PLEASE SPECIFY).	DATE	
	There are no responses.		