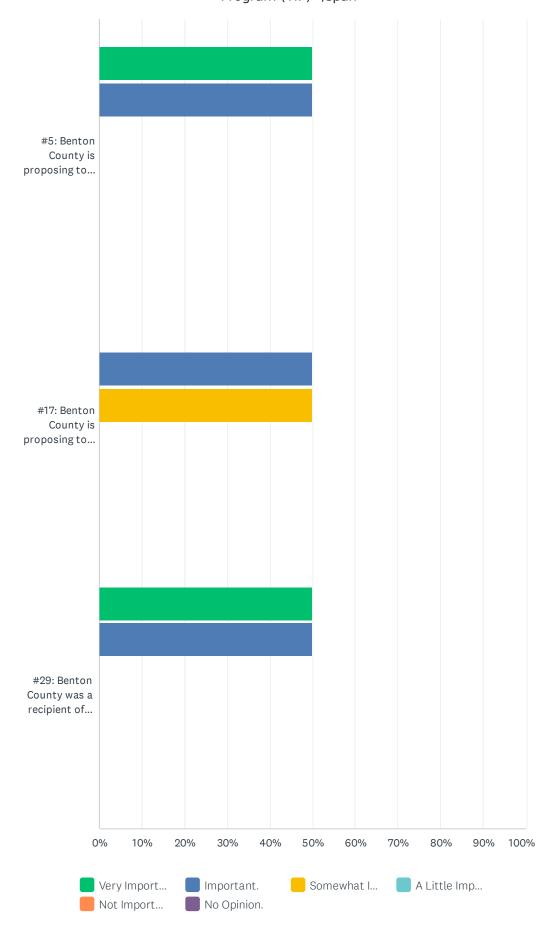
Benton COUNTY

Q1 Benton County has three projects programmed to receive federal funding during the time period of fiscal years 2025 through 2028. Please reference the above map for the next three questions and tell us how important these projects are to you and to regional transportation.

Answered: 2 Skipped: 0



			iii (iii) 4/5pai	•			
	VERY IMPORTANT.	IMPORTANT.	SOMEWHAT IMPORTANT.	A LITTLE IMPORTANT.	NOT IMPORTANT.	NO OPINION.	TOTAL
#5: Benton County is proposing to construct a roundabout at the intersection of CSAH 29 and CSAH 1 in Sauk Rapids. The estimated project cost is \$3,000,000 with \$1,190,000 coming from federal funding and \$1,810,000 coming from local sources.	50.00%	50.00%	0.00%	0.00%	0.00%	0.00%	2
#17: Benton County is proposing to do a full depth reclamation on Benton CSAH 3 (Golden Spike Road NE) from CSAH 1 (Mayhew Lake Road) to County Road 44 (55th Street NE) which is the APO's planning area boundary. The estimated project cost is \$4,721,760 with \$2,953,335 coming from federal funding and \$1,768,425 coming from local funding sources. Please note that this project will continue another mile northeast to Popple Creek (the intersection of CSAH 3 and CSAH 4/65th Street NE). This extension will occur during the same construction season, however, because this falls outside of the APO's planning area, funding to complete this last mile will be funded entirely by the county through local funding sources. The cost to complete this section has NOT been included in the estimated project cost of \$4,721,760 quoted above.	0.00%	50.00%	50.00%	0.00%	0.00%	0.00%	2
#29: Benton County was a recipient of Congressionally Directed Spending (CDS) funding (formerly known as federal earmark funding) to complete a corridor extension of Benton CSAH 29 from CSAH 1 (Mayhew Lake Road) to CSAH 3 (Golden Spike Road NE). This capacity expansion project is tied	50.00%	50.00%	0.00%	0.00%	0.00%	0.00%	2

to the larger, regional priority to complete an urban beltline corridor around the Saint Cloud metro. The estimated project cost is \$6,250,000 with the county receiving \$5,000,000 in CDS funds and \$1,250,000 coming from local funding sources.

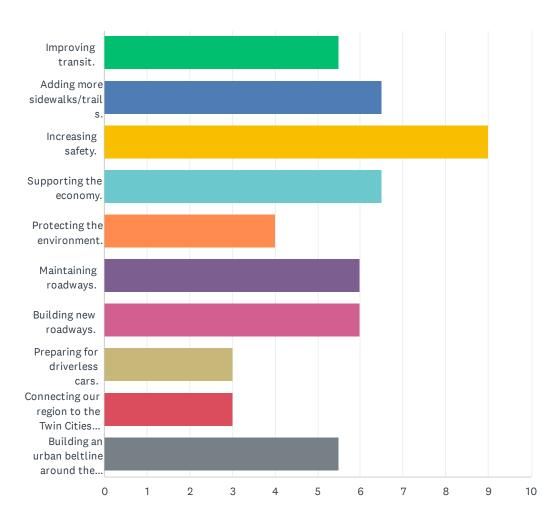
Q2 If there was sufficient funding for Benton County to add one project to be considered for future federal transportation funding opportunities, what project would you add?

Answered: 1 Skipped: 1

#	RESPONSES	DATE
1	Roundabouts on CSAH 1 at both Sauk Rapids High School entrances.	7/23/2024 8:14 AM

Q3 In your opinion, please rank the transportation issues in order from 1 being the most important issue to 10 being the least important issue.





	1	2	3	4	5	6	7	8	9	10	тот
Improving transit.	50.00% 1	0.00%	0.00%	0.00%	0.00%	0.00%	0.00%	0.00%	0.00%	50.00% 1	
Adding more sidewalks/trails.	0.00%	0.00%	50.00%	0.00%	0.00%	50.00%	0.00%	0.00%	0.00%	0.00%	
Increasing safety.	0.00%	100.00%	0.00%	0.00%	0.00%	0.00%	0.00%	0.00%	0.00%	0.00%	
Supporting the economy.	0.00%	0.00%	0.00%	50.00%	50.00%	0.00%	0.00%	0.00%	0.00%	0.00%	
Protecting the environment.	0.00%	0.00%	0.00%	0.00%	50.00%	0.00%	0.00%	0.00%	50.00%	0.00%	
Maintaining roadways.	0.00%	0.00%	0.00%	50.00%	0.00%	50.00%	0.00%	0.00%	0.00%	0.00%	
Building new roadways.	0.00%	0.00%	50.00%	0.00%	0.00%	0.00%	50.00%	0.00%	0.00%	0.00%	
Preparing for driverless cars.	0.00%	0.00%	0.00%	0.00%	0.00%	0.00%	0.00%	100.00%	0.00%	0.00%	
Connecting our region to the Twin Cities Metro.	0.00%	0.00%	0.00%	0.00%	0.00%	0.00%	50.00%	0.00%	50.00%	0.00%	
Building an urban beltline around the Saint Cloud Metro.	50.00%	0.00%	0.00%	0.00%	0.00%	0.00%	0.00%	0.00%	0.00%	50.00%	

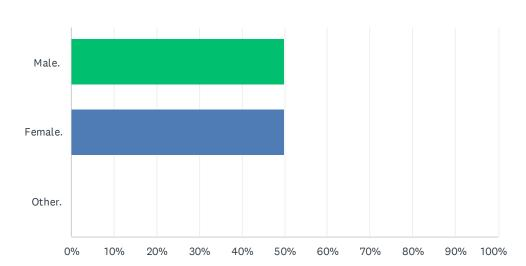
Q4 Do you have any other thoughts or comments about the draft TIP that you would like us to know?

Answered: 0 Skipped: 2

#	RESPONSES	DATE
	There are no responses.	

Q6 What is your gender?

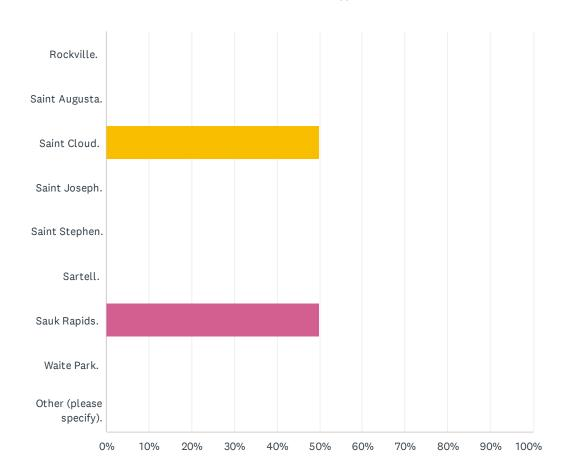
Answered: 2 Skipped: 0



ANSWER CHOICES	RESPONSES	
Male.	50.00%	1
Female.	50.00%	1
Other.	0.00%	0
TOTAL		2

Q7 In what city do you reside?

Answered: 2 Skipped: 0

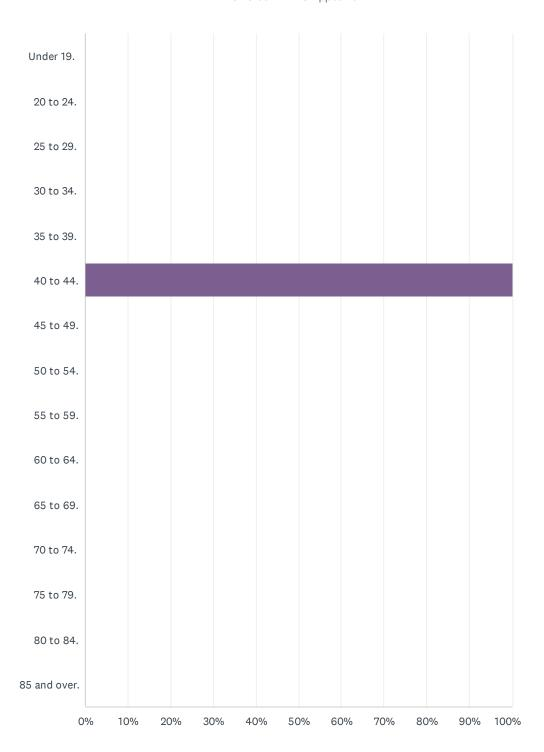


ANSWER CHOICES	RESPONSES	
Rockville.	0.00%	0
Saint Augusta.	0.00%	0
Saint Cloud.	50.00%	1
Saint Joseph.	0.00%	0
Saint Stephen.	0.00%	0
Sartell.	0.00%	0
Sauk Rapids.	50.00%	1
Waite Park.	0.00%	0
Other (please specify).	0.00%	0
TOTAL		2

#	OTHER (PLEASE SPECIFY).	DATE
	There are no responses.	

Q8 What is your age?

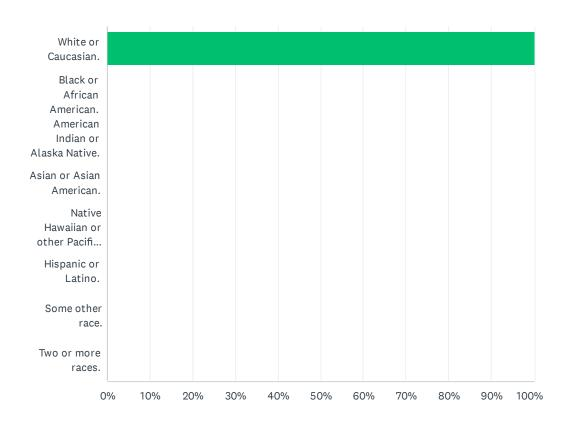
Answered: 2 Skipped: 0



ANSWER CHOICES	RESPONSES	
Under 19.	0.00%	0
20 to 24.	0.00%	0
25 to 29.	0.00%	0
30 to 34.	0.00%	0
35 to 39.	0.00%	0
40 to 44.	100.00%	2
45 to 49.	0.00%	0
50 to 54.	0.00%	0
55 to 59.	0.00%	0
60 to 64.	0.00%	0
65 to 69.	0.00%	0
70 to 74.	0.00%	0
75 to 79.	0.00%	0
80 to 84.	0.00%	0
85 and over.	0.00%	0
TOTAL		2

Q9 With what ethnicity do you most identify?

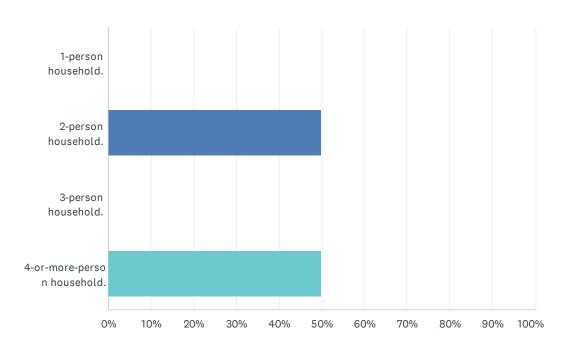
Answered: 1 Skipped: 1



ANSWER CHOICES	RESPONSES	
White or Caucasian.	100.00%	1
Black or African American.	0.00%	0
American Indian or Alaska Native.	0.00%	0
Asian or Asian American.	0.00%	0
Native Hawaiian or other Pacific Islander.	0.00%	0
Hispanic or Latino.	0.00%	0
Some other race.	0.00%	0
Two or more races.	0.00%	0
TOTAL		1

Q10 How many people live in your household?

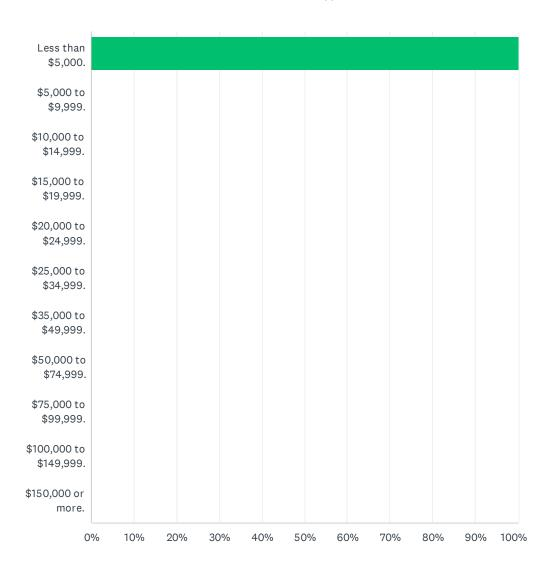




ANSWER CHOICES	RESPONSES	
1-person household.	0.00%	0
2-person household.	50.00%	1
3-person household.	0.00%	0
4-or-more-person household.	50.00%	1
TOTAL		2

Q11 What was your total household income last year?

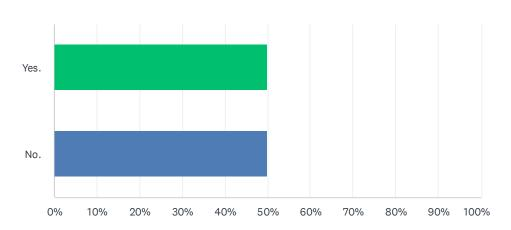
Answered: 1 Skipped: 1



ANSWER CHOICES	RESPONSES	
Less than \$5,000.	100.00%	1
\$5,000 to \$9,999.	0.00%	0
\$10,000 to \$14,999.	0.00%	0
\$15,000 to \$19,999.	0.00%	0
\$20,000 to \$24,999.	0.00%	0
\$25,000 to \$34,999.	0.00%	0
\$35,000 to \$49,999.	0.00%	0
\$50,000 to \$74,999.	0.00%	0
\$75,000 to \$99,999.	0.00%	0
\$100,000 to \$149,999.	0.00%	0
\$150,000 or more.	0.00%	0
TOTAL		1

Q12 Do you have a physical disability?

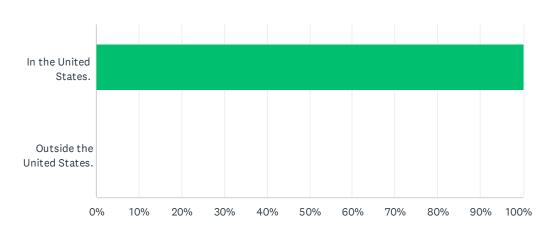




ANSWER CHOICES	RESPONSES	
Yes.	50.00%	1
No.	50.00%	1
TOTAL		2

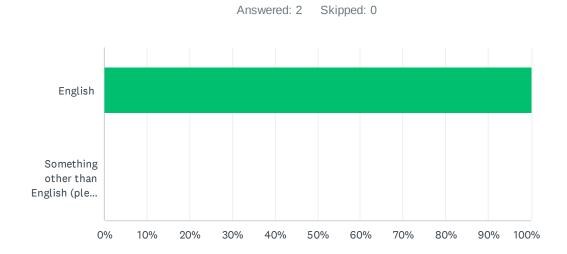
Q13 Where were you born?

Answered: 2 Skipped: 0



ANSWER CHOICES	RESPONSES	
In the United States.	100.00%	2
Outside the United States.	0.00%	0
TOTAL		2

Q14 What is the primary language spoken in your home?

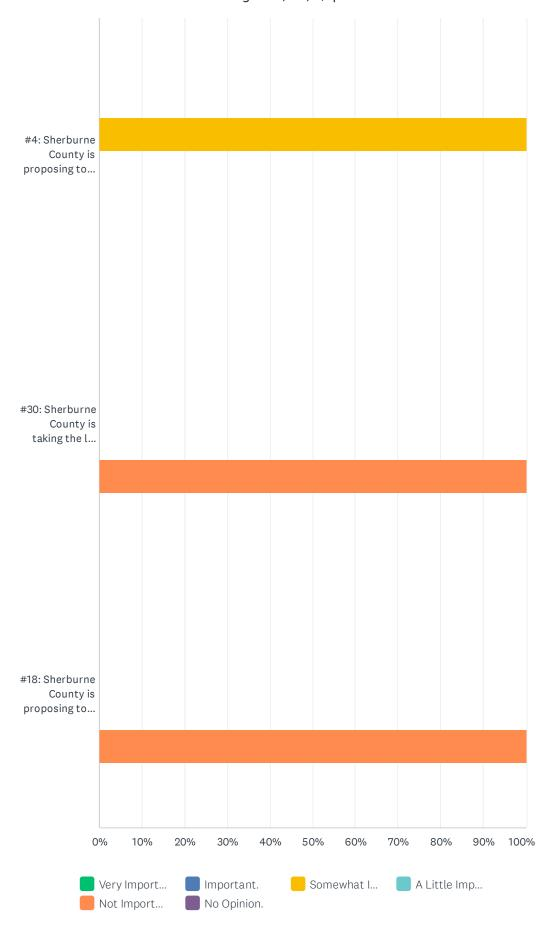


ANSWER C	HOICES	RESPONSES	
English		100.00%	2
Something	other than English (please specify).	0.00%	0
TOTAL			2
#	SOMETHING OTHER THAN ENGLISH (PLEASE SPECIFY).	DATE	
	There are no responses.		

Sherburne County

Q1 Sherburne County has three projects programmed to receive federal funding during the time period of fiscal years 2025 through 2028. Please reference the above map for the next three questions and tell us how important this project is to you and to regional transportation.

Answered: 1 Skipped: 0



		- 3	iii (iii) 4/5pai				
	VERY IMPORTANT.	IMPORTANT.	SOMEWHAT IMPORTANT.	A LITTLE IMPORTANT.	NOT IMPORTANT.	NO OPINION.	TOTAL
#4: Sherburne County is proposing to consolidate two 45-degree intersections of US 10/BNSF railroad (at County Road 65/42nd Street SE and 45th Avenue SE) into one 90-degree intersection. This consolidation would also include the realignment of the two roadways for improved access to this new intersection. The estimated project cost is \$2,500,000 with \$1,960,000 coming from federal funding, \$240,000 coming from state funding, and \$300,000 coming from local funding sources.	0.00%	0.00%	100.00%	0.00%	0.00%	0.00%	1
#30: Sherburne County is taking the lead on a construction project at the intersection of County Road 61 and US 10. At the conclusion of the 2021 Minnesota Legislative session, the state had obligated funding to the Saint Cloud APO/Minnesota Department of Transportation (MnDOT) to conduct both a safety study on US 10 (from 32nd Street SE/Sherburne County CSAH 3 to 45th Avenue SE/Sherburne County Road 65) as well as fund an intersection safety project on US 10. After the completion of the US 10 safety study (which was funded using MnDOT funds obligated to complete a safety study along that corridor prior to the legislative action), there was an additional \$1 million remaining to construct the intersection safety project. As a result, MnDOT and Sherburne County have identified the US 10 intersection with CR 61 as the location for this project. The county and state are proposing to	0.00%	0.00%	0.00%	0.00%	100.00%	0.00%	1

realign this intersection as well as construct a westbound acceleration lane. The total estimated project cost is \$1,600,000 with \$600,000 coming from federal funding and \$1,000,000 coming from the legislature. The county does not have any cost participation in with this project.

tino projecti							
#18: Sherburne County is	0.00%	0.00%	0.00%	0.00%	100.00%	0.00%	
proposing to install	0	0	0	0	1	0	1
transverse rumble strips							
at County Road 65 (both							
north and south of the							
intersection with CSAH 3);							
County Road 62 (west of							
the CSAH 20							
intersection); County							
Road 61 (west of the							
CSAH 20 intersection);							
CSAH 20 (north and south							
of the intersection with							
CSAH 16); and CSAH 20							
(north and south of the							
intersection with CSAH 3)							
within the APO's planning							
area. The estimated							
project cost is \$675,000							
with \$607,500 coming							
from federal funding and							
\$67,500 coming from local							
funding sources. Please							
note, this project is part of							
a countywide project to							
add transverse rumble							
strips/rumble strips as							
well as ground-in wet reflective pavement							
markings along various							
roadways throughout							
Sherburne County. The							
costs reflected here							
reflect the full countywide							
-							
project.							

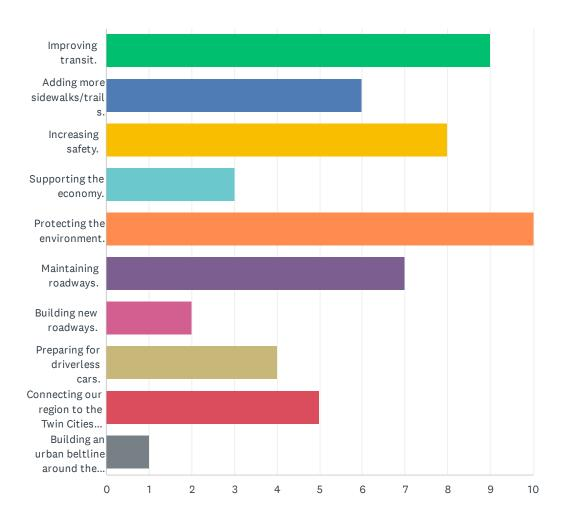
Q2 If there was sufficient funding for Sherburne County to add one project to be considered for future federal transportation funding opportunities, what project would you add?

Answered: 1 Skipped: 0

#	RESPONSES	DATE
1	Lower speed limits all over.	7/24/2024 12:15 PM

Q3 In your opinion, please rank the transportation issues in order from 1 being the most important issue to 10 being the least important issue.





				-						
	1	2	3	4	5	6	7	8	9	10
Improving transit.	0.00%	100.00% 1	0.00%	0.00%	0.00%	0.00%	0.00%	0.00%	0.00%	0.00%
Adding more sidewalks/trails.	0.00%	0.00%	0.00%	0.00%	100.00%	0.00%	0.00%	0.00%	0.00%	0.00%
Increasing safety.	0.00%	0.00%	100.00%	0.00%	0.00%	0.00%	0.00%	0.00%	0.00%	0.00%
Supporting the economy.	0.00%	0.00%	0.00%	0.00%	0.00%	0.00%	0.00%	100.00%	0.00%	0.00%
Protecting the environment.	100.00%	0.00%	0.00%	0.00%	0.00%	0.00%	0.00%	0.00%	0.00%	0.00%
Maintaining roadways.	0.00%	0.00%	0.00%	100.00%	0.00%	0.00%	0.00%	0.00%	0.00%	0.00%
Building new roadways.	0.00%	0.00%	0.00%	0.00%	0.00%	0.00%	0.00%	0.00%	100.00%	0.00%
Preparing for driverless cars.	0.00%	0.00%	0.00%	0.00%	0.00%	0.00%	100.00%	0.00%	0.00%	0.00%
Connecting our region to the Twin Cities Metro.	0.00%	0.00%	0.00%	0.00%	0.00%	100.00%	0.00%	0.00%	0.00%	0.00%
Building an urban beltline around the Saint Cloud Metro.	0.00%	0.00%	0.00%	0.00%	0.00%	0.00%	0.00%	0.00%	0.00%	100.00%

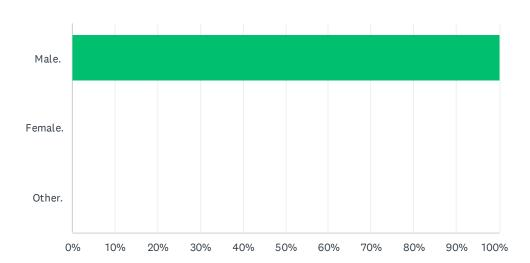
Q4 Do you have any other thoughts or comments about the draft TIP that you would like us to know?

Answered: 1 Skipped: 0

#	RESPONSES	DATE
1	Time is past to build up biking infrastructure. The EBikes are here, now.	7/24/2024 12:15 PM

Q6 What is your gender?

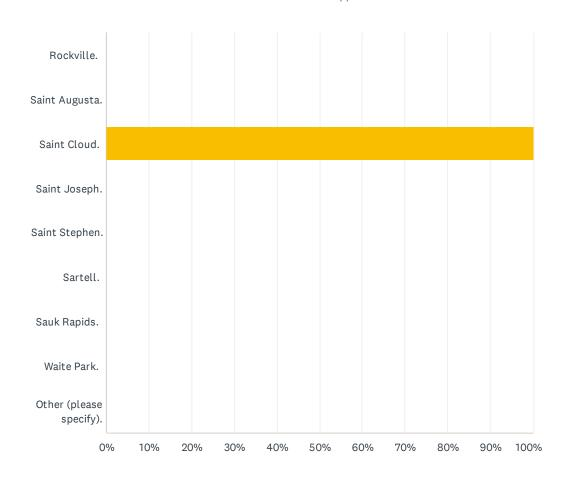
Answered: 1 Skipped: 0



ANSWER CHOICES	RESPONSES	
Male.	100.00%	1
Female.	0.00%	0
Other.	0.00%	0
TOTAL		1

Q7 In what city do you reside?

Answered: 1 Skipped: 0

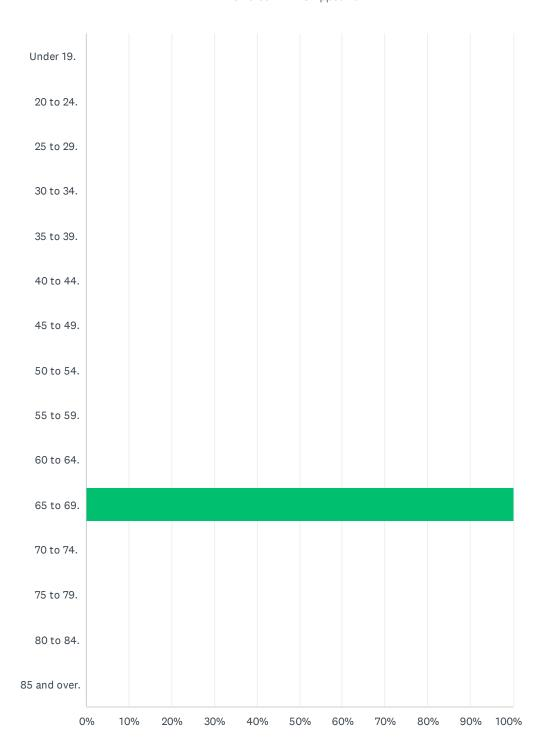


ANSWER CHOICES	RESPONSES	
Rockville.	0.00%	0
Saint Augusta.	0.00%	0
Saint Cloud.	100.00%	1
Saint Joseph.	0.00%	0
Saint Stephen.	0.00%	0
Sartell.	0.00%	0
Sauk Rapids.	0.00%	0
Waite Park.	0.00%	0
Other (please specify).	0.00%	0
TOTAL		1

#	OTHER (PLEASE SPECIFY).	DATE
	There are no responses.	

Q8 What is your age?

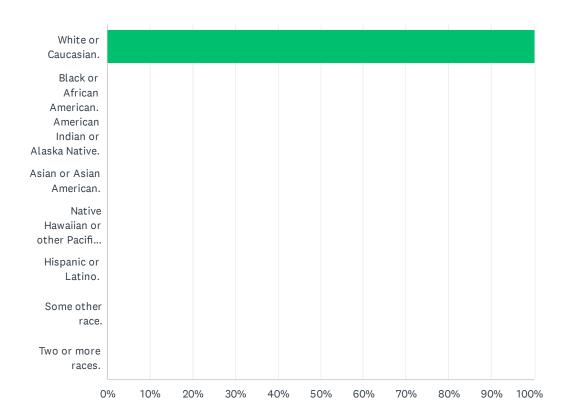
Answered: 1 Skipped: 0



ANSWER CHOICES	RESPONSES	
Under 19.	0.00%	0
20 to 24.	0.00%	0
25 to 29.	0.00%	0
30 to 34.	0.00%	0
35 to 39.	0.00%	0
40 to 44.	0.00%	0
45 to 49.	0.00%	0
50 to 54.	0.00%	0
55 to 59.	0.00%	0
60 to 64.	0.00%	0
65 to 69.	100.00%	1
70 to 74.	0.00%	0
75 to 79.	0.00%	0
80 to 84.	0.00%	0
85 and over.	0.00%	0
TOTAL		1

Q9 With what ethnicity do you most identify?

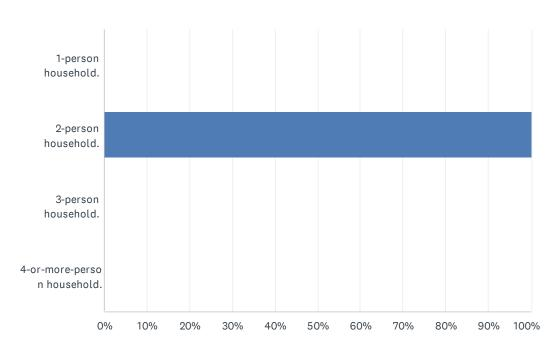
Answered: 1 Skipped: 0



ANSWER CHOICES	RESPONSES	
White or Caucasian.	100.00%	1
Black or African American.	0.00%	0
American Indian or Alaska Native.	0.00%	0
Asian or Asian American.	0.00%	0
Native Hawaiian or other Pacific Islander.	0.00%	0
Hispanic or Latino.	0.00%	0
Some other race.	0.00%	0
Two or more races.	0.00%	0
TOTAL		1

Q10 How many people live in your household?

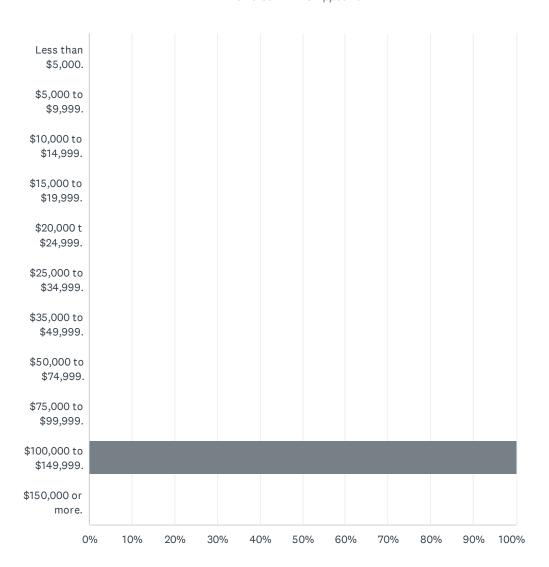




ANSWER CHOICES	RESPONSES	
1-person household.	0.00%	0
2-person household.	100.00%	1
3-person household.	0.00%	0
4-or-more-person household.	0.00%	0
TOTAL		1

Q11 What was your total household income last year?

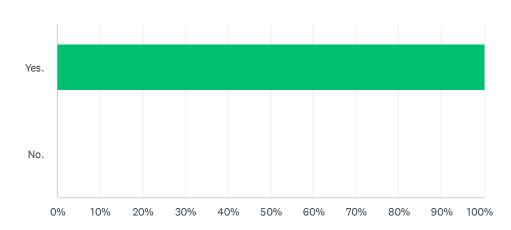




ANSWER CHOICES	RESPONSES	
Less than \$5,000.	0.00%	0
\$5,000 to \$9,999.	0.00%	0
\$10,000 to \$14,999.	0.00%	0
\$15,000 to \$19,999.	0.00%	0
\$20,000 t \$24,999.	0.00%	0
\$25,000 to \$34,999.	0.00%	0
\$35,000 to \$49,999.	0.00%	0
\$50,000 to \$74,999.	0.00%	0
\$75,000 to \$99,999.	0.00%	0
\$100,000 to \$149,999.	100.00%	1
\$150,000 or more.	0.00%	0
TOTAL		1

Q12 Do you have a physical disability?

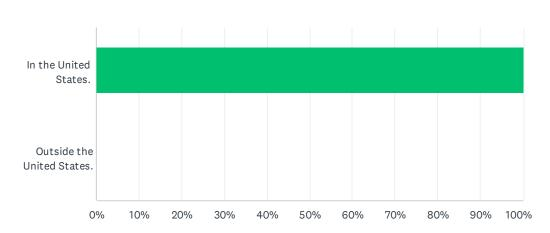




ANSWER CHOICES	RESPONSES	
Yes.	100.00%	1
No.	0.00%	0
TOTAL		1

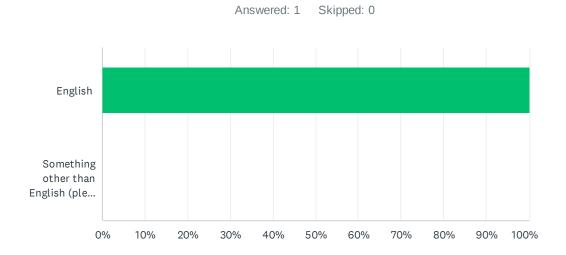
Q13 Where were you born?





ANSWER CHOICES	RESPONSES	
In the United States.	100.00%	1
Outside the United States.	0.00%	0
TOTAL		1

Q14 What is the primary language spoken in your home?

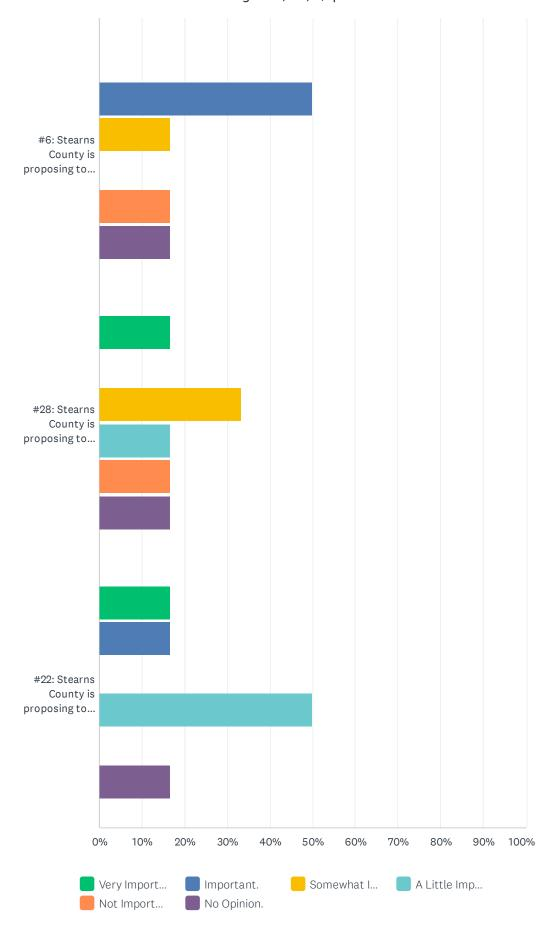


ANSWER C	CHOICES	RESPONSES	
English		100.00%	1
Something	other than English (please specify).	0.00%	0
TOTAL			1
#	SOMETHING OTHER THAN ENGLISH (PLEASE SPECIFY).	DATE	
	There are no responses.		

Steams COUNTY

Q1 Stearns County has three projects programmed to receive federal funding during the time period of fiscal years 2025 through 2028. Please reference the above map for the next three questions and tell us how important these projects are to you and to regional transportation.

Answered: 6 Skipped: 0



			(, 45pai				
	VERY IMPORTANT.	IMPORTANT.	SOMEWHAT IMPORTANT.	A LITTLE IMPORTANT.	NOT IMPORTANT.	NO OPINION.	TOTAL
#6: Steams County is proposing to construct a roundabout at the intersection of CSAH 2 and Minnesota Street in Saint Joseph. The estimated project cost is \$1,800,000 with \$1,440,000 coming from federal funding and \$360,000 coming from local funding.	0.00%	50.00%	16.67% 1	0.00%	16.67% 1	16.67%	6
#28: Stearns County is proposing to replace several traffic signals along CSAH 75 from the intersection of CSAH 75 and CSAH 2 in Saint Joseph through the intersection of CSAH 75 and Washington Memorial Drive in Saint Cloud. The estimated project cost is \$3,000,000 with \$2,377,668 coming from federal funding and \$622,332 coming from local funding.	16.67%	0.00%	33.33% 2	16.67%	16.67%	16.67%	6
#22: Stearns County is proposing to reconstruct CSAH 1 from CSAH 17 near the Rice bridge to the northern county line. The estimated project cost is \$2,500,000 with \$1,448,675 coming from federal funding and \$1,051,325 coming from local funding.	16.67% 1	16.67%	0.00%	50.00%	0.00%	16.67% 1	6

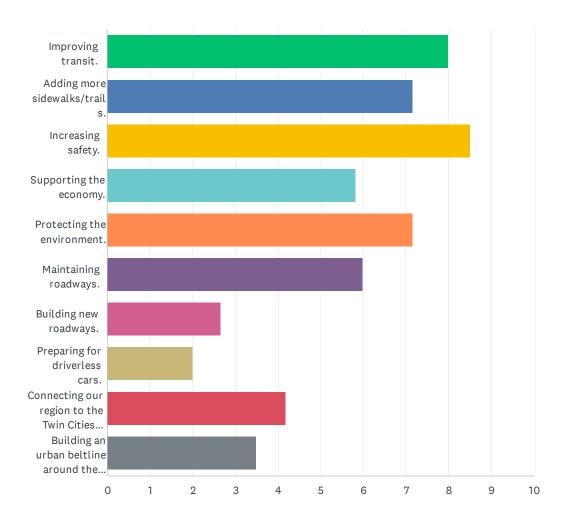
Q2 If there was sufficient funding for Stearns County to add one project to be considered for future federal transportation funding opportunities, what project would you add?

Answered: 3 Skipped: 3

#	RESPONSES	DATE
1	Connecting the Beaver Island Bike/Walk trail to the Clearwater Bike/Walk trail. This would complete access for St Cloud to Clearwater corridor on a non-vehicular route.	7/18/2024 8:05 PM
2	Intercity bike trail expansions/improvements.	7/17/2024 4:21 PM
3	#6 if I could be convinced it is needed and that it would not change the feel of the downtown area.	7/17/2024 1:06 PM

Q3 In your opinion, please rank the transportation issues in order from 1 being the most important issue to 10 being the least important issue.





				_							
	1	2	3	4	5	6	7	8	9	10	TOTAL
Improving transit.	33.33% 2	0.00%	33.33%	0.00%	33.33%	0.00%	0.00%	0.00%	0.00%	0.00%	6
Adding more sidewalks/trails.	33.33%	16.67% 1	0.00%	0.00%	16.67% 1	16.67% 1	0.00%	16.67% 1	0.00%	0.00%	6
Increasing safety.	16.67% 1	50.00%	0.00%	33.33%	0.00%	0.00%	0.00%	0.00%	0.00%	0.00%	6
Supporting the economy.	0.00%	0.00%	16.67% 1	16.67% 1	0.00%	66.67% 4	0.00%	0.00%	0.00%	0.00%	6
Protecting the environment.	0.00%	33.33%	0.00%	50.00%	0.00%	0.00%	16.67% 1	0.00%	0.00%	0.00%	6
Maintaining roadways.	0.00%	0.00%	33.33%	0.00%	33.33%	0.00%	33.33%	0.00%	0.00%	0.00%	6
Building new roadways.	0.00%	0.00%	0.00%	0.00%	0.00%	0.00%	16.67% 1	50.00%	16.67% 1	16.67% 1	6
Preparing for driverless cars.	0.00%	0.00%	0.00%	0.00%	0.00%	0.00%	16.67% 1	16.67% 1	16.67% 1	50.00%	6
Connecting our region to the Twin Cities Metro.	16.67% 1	0.00%	0.00%	0.00%	16.67%	0.00%	0.00%	16.67%	50.00%	0.00%	6
Building an urban beltline around the Saint Cloud Metro.	0.00%	0.00%	16.67%	0.00%	0.00%	16.67%	16.67%	0.00%	16.67%	33.33%	6

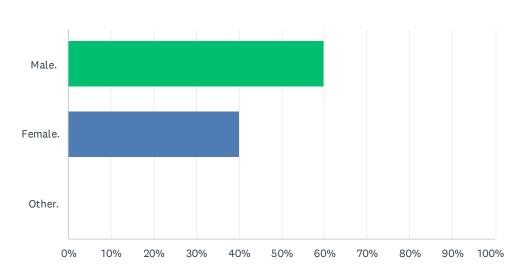
Q4 Do you have any other thoughts or comments about the draft TIP that you would like us to know?

Answered: 2 Skipped: 4

#	RESPONSES	DATE
1	None.	7/18/2024 8:05 PM
2	No	7/17/2024 4:21 PM

Q6 What is your gender?

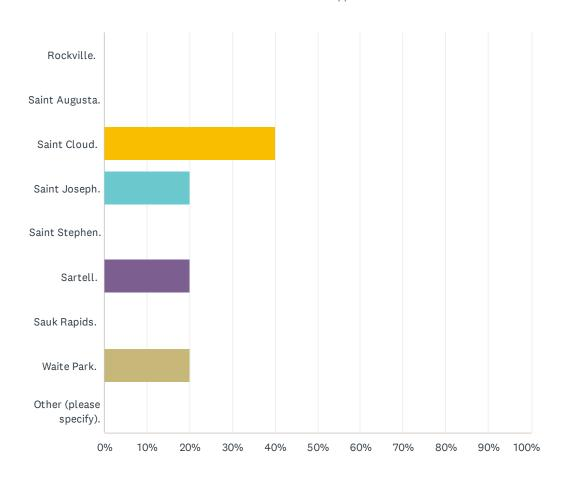
Answered: 5 Skipped: 1



ANSWER CHOICES	RESPONSES	
Male.	60.00%	3
Female.	40.00%	2
Other.	0.00%	0
TOTAL		5

Q7 In what city do you reside?

Answered: 5 Skipped: 1

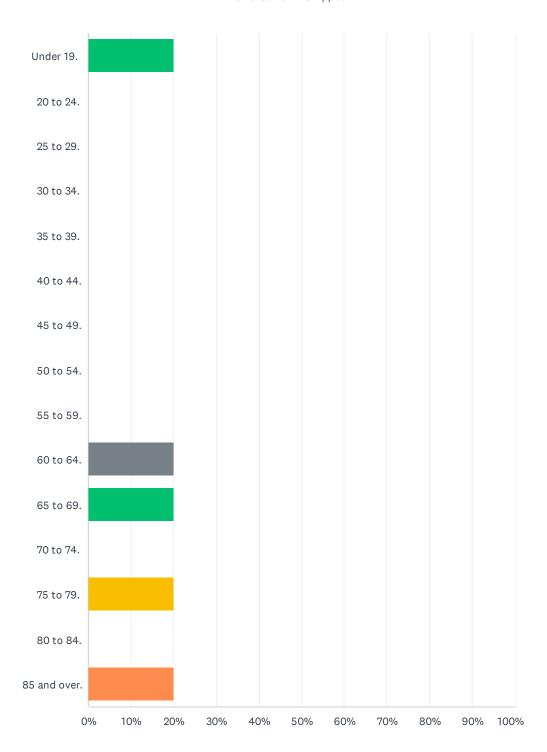


ANSWER CHOICES	RESPONSES	
Rockville.	0.00%	0
Saint Augusta.	0.00%	0
Saint Cloud.	40.00%	2
Saint Joseph.	20.00%	1
Saint Stephen.	0.00%	0
Sartell.	20.00%	1
Sauk Rapids.	0.00%	0
Waite Park.	20.00%	1
Other (please specify).	0.00%	0
TOTAL		5

#	OTHER (PLEASE SPECIFY).	DATE
	There are no responses.	

Q8 What is your age?

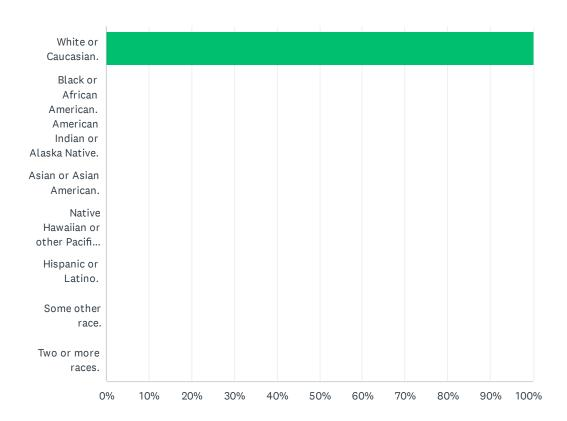
Answered: 5 Skipped: 1



ANSWER CHOICES	RESPONSES	
Under 19.	20.00%	1
20 to 24.	0.00%	0
25 to 29.	0.00%	0
30 to 34.	0.00%	0
35 to 39.	0.00%	0
40 to 44.	0.00%	0
45 to 49.	0.00%	0
50 to 54.	0.00%	0
55 to 59.	0.00%	0
60 to 64.	20.00%	1
65 to 69.	20.00%	1
70 to 74.	0.00%	0
75 to 79.	20.00%	1
80 to 84.	0.00%	0
85 and over.	20.00%	1
TOTAL		5

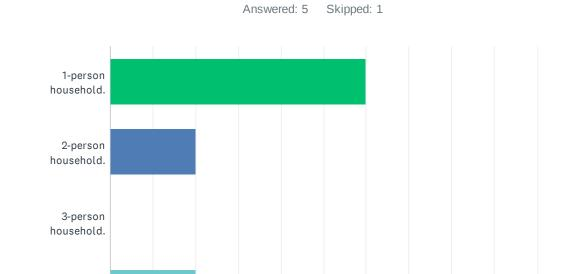
Q9 With what ethnicity do you most identify?

Answered: 5 Skipped: 1



ANSWER CHOICES	RESPONSES	
White or Caucasian.	100.00%	5
Black or African American.	0.00%	0
American Indian or Alaska Native.	0.00%	0
Asian or Asian American.	0.00%	0
Native Hawaiian or other Pacific Islander.	0.00%	0
Hispanic or Latino.	0.00%	0
Some other race.	0.00%	0
Two or more races.	0.00%	0
TOTAL		5

Q10 How many people live in your household?



4-or-more-perso n household.

0%

10%

20%

30%

40%

50%

60%

70%

80%

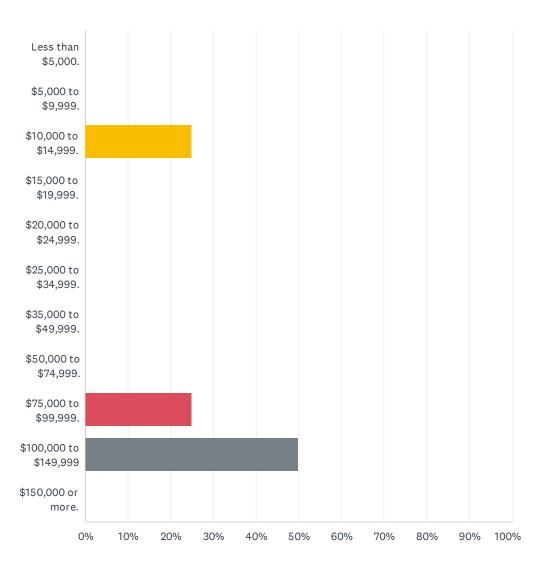
90%

100%

ANSWER CHOICES	RESPONSES	
1-person household.	60.00%	3
2-person household.	20.00%	1
3-person household.	0.00%	0
4-or-more-person household.	20.00%	1
TOTAL		5

Q11 What was your total household income last year?

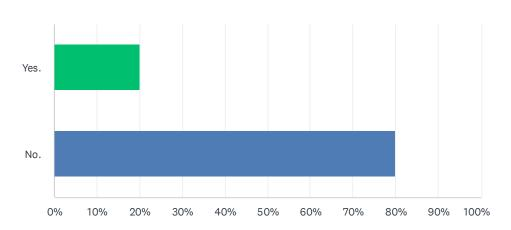




ANSWER CHOICES	RESPONSES	
Less than \$5,000.	0.00%	0
\$5,000 to \$9,999.	0.00%	0
\$10,000 to \$14,999.	25.00%	1
\$15,000 to \$19,999.	0.00%	0
\$20,000 to \$24,999.	0.00%	0
\$25,000 to \$34,999.	0.00%	0
\$35,000 to \$49,999.	0.00%	0
\$50,000 to \$74,999.	0.00%	0
\$75,000 to \$99,999.	25.00%	1
\$100,000 to \$149,999	50.00%	2
\$150,000 or more.	0.00%	0
TOTAL		4

Q12 Do you have a physical disability?

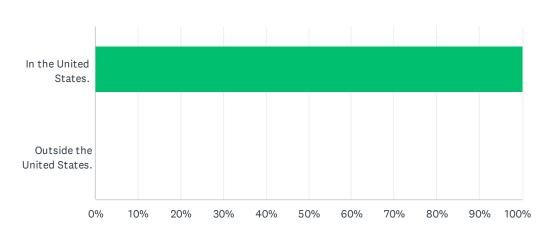




ANSWER CHOICES	RESPONSES	
Yes.	20.00%	1
No.	80.00%	4
TOTAL		5

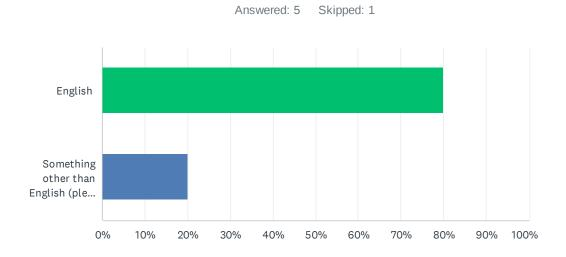
Q13 Where were you born?





ANSWER CHOICES	RESPONSES	
In the United States.	100.00%	5
Outside the United States.	0.00%	0
TOTAL		5

Q14 What is the primary language spoken in your home?



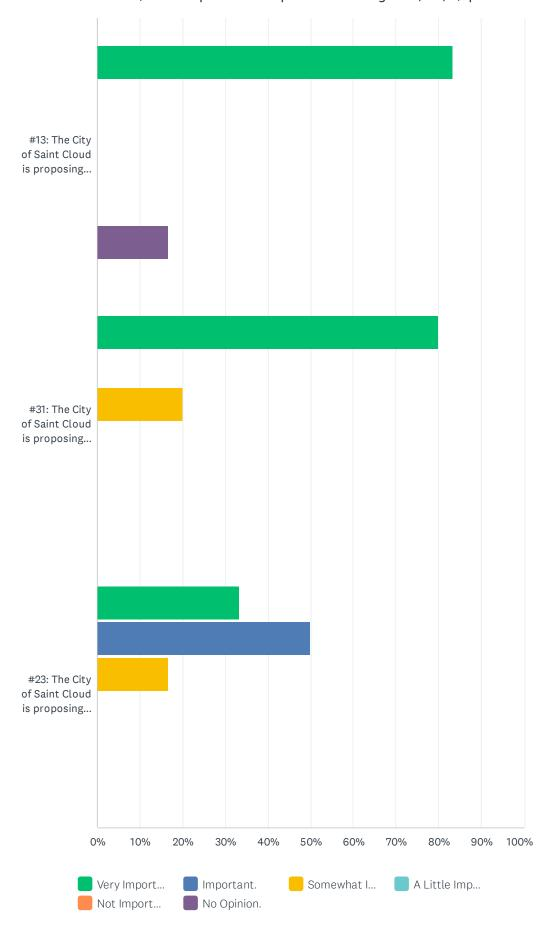
ANSWER CHOICES	RESPONSES	
English	80.00%	4
Something other than English (please specify).	20.00%	1
TOTAL		5

#	SOMETHING OTHER THAN ENGLISH (PLEASE SPECIFY).	DATE
1	Polish	7/17/2024 8:00 PM

Saint

Q1 The City of Saint Cloud has three projects programmed to receive federal funding during the time period of fiscal years 2025 through 2028. Please reference the above map for the next three questions and tell us how important these projects are to you and to regional transportation.

Answered: 6 Skipped: 0



City of Saint Cloud FY 2025-2028 Transportation Improvement Program (TIP)

	11 000000, -	ii alisportation	improvement	i i rogram (m) 1/5paris		
	VERY IMPORTANT.	IMPORTANT.	SOMEWHAT IMPORTANT.	A LITTLE IMPORTANT.	NOT IMPORTANT.	NO OPINION.	TOTAL
#13: The City of Saint Cloud is proposing to reconstruct 22nd Street S from Oak Grove Road/County Road 136 to Cooper Avenue S. This project will also include the addition of active transportation (bicycle/pedestrian) infrastructure. The estimated project cost is \$5,600,000 with \$1,800,000 coming from federal funding and \$3,800,000 coming from local sources.	83.33% 5	0.00%	0.00%	0.00%	0.00%	16.67%	6
#31: The City of Saint Cloud is proposing to fill in a sidewalk gap along Lincoln Avenue SE from Fourth Street SE to Seventh Street SE. The estimated project cost is \$125,000 with \$95,333 coming from federal funding and \$29,667 coming from local sources.	80.00%	0.00%	20.00%	0.00%	0.00%	0.00%	5
#23: The City of Saint Cloud is proposing to fill in sidewalk gaps along 13th Street S between 11th Avenue S and Ninth Avenue S near South Junior High School. In addition, the City is looking to install a pedestrian activated crossing (Rectangular Rapid Flashing Beacon RRFB) at the intersection of 13th Street S and Ninth Avenue S. The estimated project cost is \$225,000 with \$180,000 coming from federal funding and \$45,000 coming from local sources.	33.33% 2	50.00% 3	16.67%	0.00%	0.00%	0.00%	6

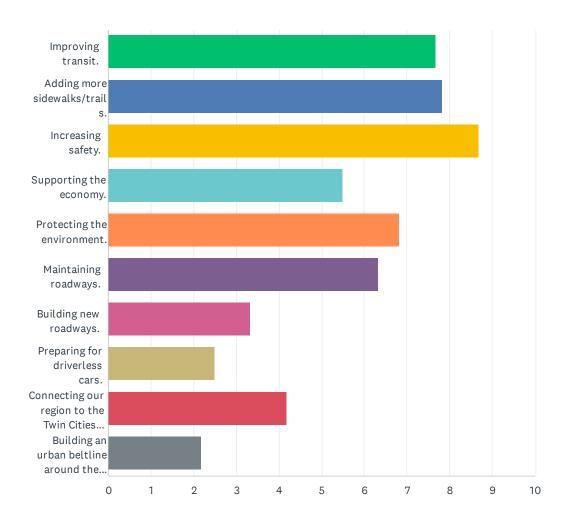
Q2 If there was sufficient funding for the City of Saint Cloud to add one project to be considered for future federal transportation funding opportunities, what project would you add?

Answered: 5 Skipped: 1

#	RESPONSES	DATE
1	Expanding one-way lanes near campus.	8/19/2024 1:37 PM
2	Extension of Heatherwood Road to I-94 Business Park	7/29/2024 10:29 AM
3	How about a bike link from W St Germain/Osseo across Cooper to 1st St N (Hanson Carpet-Eich Motors area).	7/28/2024 9:45 AM
4	Reconstruct 322nd Street as a LONG-TERM SOLUTION. Not a few year resurface or patch that will soon be destroyed when the street is updated.	7/17/2024 8:35 PM
5	Citywide bikeway network	7/17/2024 4:08 PM

Q3 In your opinion, please rank the transportation issues in order from 1 being the most important issue to 10 being the least important issue.





City of Saint Cloud FY 2025-2028 Transportation Improvement Program (TIP)

	•			-	3 . , . ,						
	1	2	3	4	5	6	7	8	9	10	TOTAL
Improving transit.	16.67% 1	0.00%	33.33%	33.33%	16.67% 1	0.00%	0.00%	0.00%	0.00%	0.00%	6
Adding more sidewalks/trails.	33.33%	33.33%	16.67% 1	0.00%	0.00%	0.00%	0.00%	0.00%	0.00%	16.67% 1	6
Increasing safety.	16.67% 1	33.33%	50.00%	0.00%	0.00%	0.00%	0.00%	0.00%	0.00%	0.00%	6
Supporting the economy.	0.00%	0.00%	0.00%	16.67% 1	16.67% 1	66.67% 4	0.00%	0.00%	0.00%	0.00%	6
Protecting the environment.	16.67% 1	16.67% 1	0.00%	33.33%	16.67% 1	0.00%	0.00%	0.00%	16.67% 1	0.00%	6
Maintaining roadways.	16.67% 1	0.00%	0.00%	16.67% 1	33.33%	16.67% 1	16.67% 1	0.00%	0.00%	0.00%	6
Building new roadways.	0.00%	0.00%	0.00%	0.00%	0.00%	16.67% 1	16.67% 1	50.00%	16.67% 1	0.00%	6
Preparing for driverless cars.	0.00%	0.00%	0.00%	0.00%	0.00%	0.00%	33.33%	16.67% 1	16.67% 1	33.33%	6
Connecting our region to the Twin Cities Metro.	0.00%	16.67%	0.00%	0.00%	16.67%	0.00%	16.67%	0.00%	50.00%	0.00%	6
Building an urban beltline around the Saint Cloud Metro.	0.00%	0.00%	0.00%	0.00%	0.00%	0.00%	16.67%	33.33%	0.00%	50.00%	6

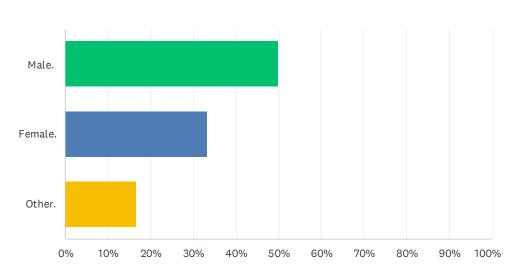
Q4 Do you have any other thoughts or comments about the draft TIP that you would like us to know?

Answered: 3 Skipped: 3

#	RESPONSES	DATE
1	No	7/29/2024 10:29 AM
2	Lower speeds, 20-25 on side roads and neighborhoods.	7/28/2024 9:45 AM
3	All of the projects are good!	7/17/2024 4:08 PM

Q6 What is your gender?

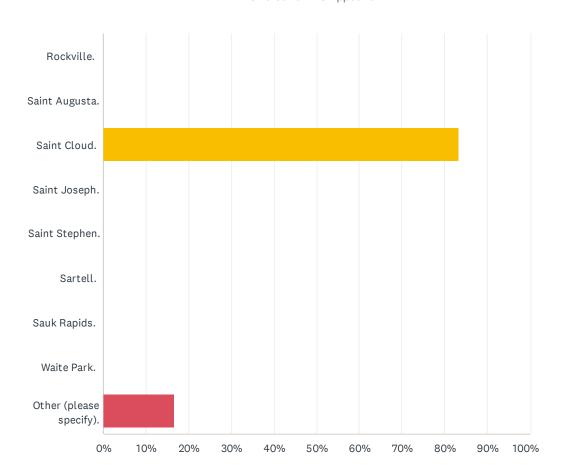




ANSWER CHOICES	RESPONSES	
Male.	50.00%	3
Female.	33.33%	2
Other.	16.67%	1
TOTAL		6

Q7 In what city do you reside?



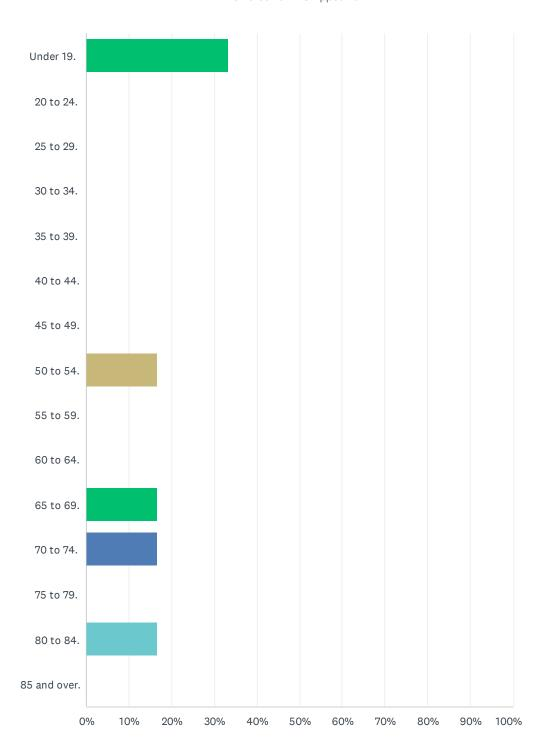


ANSWER CHOICES	RESPONSES	
Rockville.	0.00%	0
Saint Augusta.	0.00%	0
Saint Cloud.	83.33%	5
Saint Joseph.	0.00%	0
Saint Stephen.	0.00%	0
Sartell.	0.00%	0
Sauk Rapids.	0.00%	0
Waite Park.	0.00%	0
Other (please specify).	16.67%	1
TOTAL		6

#	OTHER (PLEASE SPECIFY).	DATE
1	Becker	7/29/2024 10:29 AM

Q8 What is your age?

Answered: 6 Skipped: 0

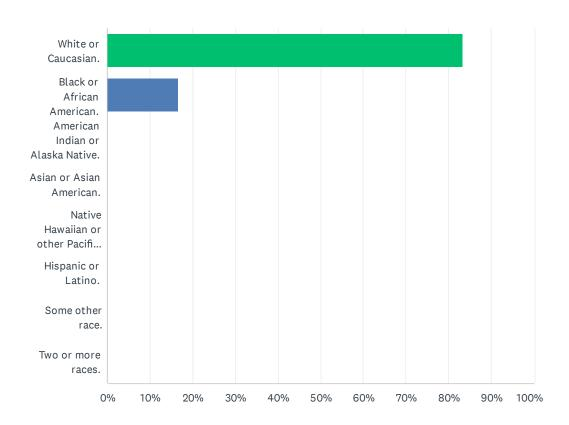


City of Saint Cloud FY 2025-2028 Transportation Improvement Program (TIP)

ANSWER CHOICES	RESPONSES	
Under 19.	33.33%	2
20 to 24.	0.00%	0
25 to 29.	0.00%	0
30 to 34.	0.00%	0
35 to 39.	0.00%	0
40 to 44.	0.00%	0
45 to 49.	0.00%	0
50 to 54.	16.67%	1
55 to 59.	0.00%	0
60 to 64.	0.00%	0
65 to 69.	16.67%	1
70 to 74.	16.67%	1
75 to 79.	0.00%	0
80 to 84.	16.67%	1
85 and over.	0.00%	0
TOTAL		6

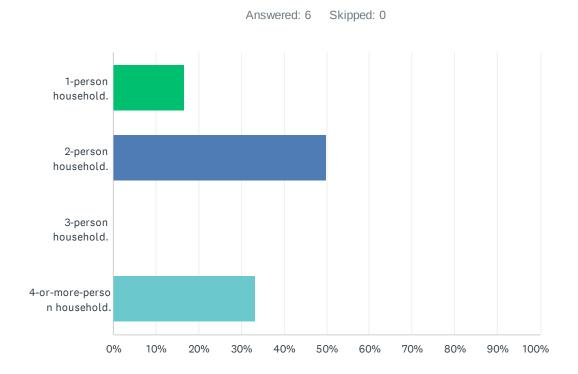
Q9 With what ethnicity do you most identify?

Answered: 6 Skipped: 0



ANSWER CHOICES	RESPONSES	
White or Caucasian.	83.33%	5
Black or African American.	16.67%	1
American Indian or Alaska Native.	0.00%	0
Asian or Asian American.	0.00%	0
Native Hawaiian or other Pacific Islander.	0.00%	0
Hispanic or Latino.	0.00%	0
Some other race.	0.00%	0
Two or more races.	0.00%	0
TOTAL		6

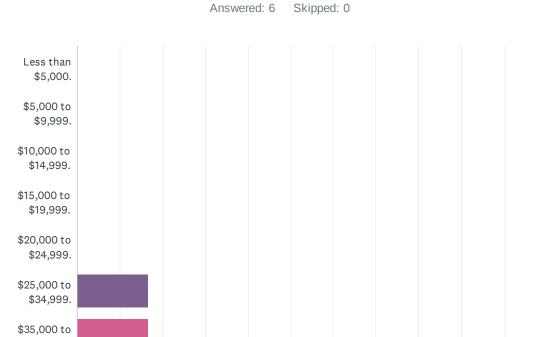
Q10 How many people live in your household?



ANSWER CHOICES	RESPONSES	
1-person household.	16.67%	1
2-person household.	50.00%	3
3-person household.	0.00%	0
4-or-more-person household.	33.33%	2
TOTAL		6

Q11 What was your total household income last year?

Skipped: 0



\$49,999.

\$50,000 to \$74,999.

\$75,000 to \$99,999.

\$100,000 to \$149,999.

\$150,000 or more.

0%

10%

20%

30%

40%

50%

60%

70%

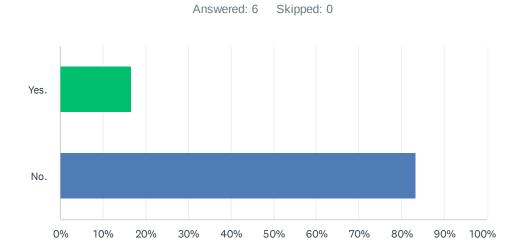
80%

90% 100%

City of Saint Cloud FY 2025-2028 Transportation Improvement Program (TIP)

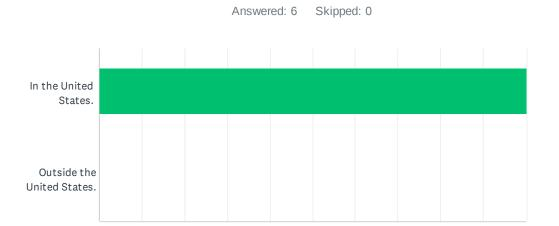
ANSWER CHOICES	RESPONSES	
Less than \$5,000.	0.00%	0
\$5,000 to \$9,999.	0.00%	0
\$10,000 to \$14,999.	0.00%	0
\$15,000 to \$19,999.	0.00%	0
\$20,000 to \$24,999.	0.00%	0
\$25,000 to \$34,999.	16.67%	1
\$35,000 to \$49,999.	16.67%	1
\$50,000 to \$74,999.	16.67%	1
\$75,000 to \$99,999.	16.67%	1
\$100,000 to \$149,999.	16.67%	1
\$150,000 or more.	16.67%	1
TOTAL		6

Q12 Do you have a physical disability?



ANSWER CHOICES	RESPONSES	
Yes.	16.67%	1
No.	83.33%	5
TOTAL		6

Q13 Where were you born?



40%

0%

10%

20%

30%

ANSWER CHOICES	RESPONSES	
In the United States.	100.00%	6
Outside the United States.	0.00%	0
TOTAL		6

50%

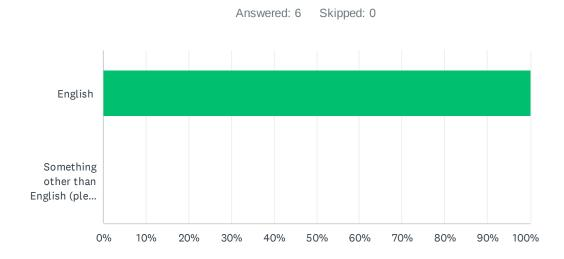
60%

70%

80%

90% 100%

Q14 What is the primary language spoken in your home?

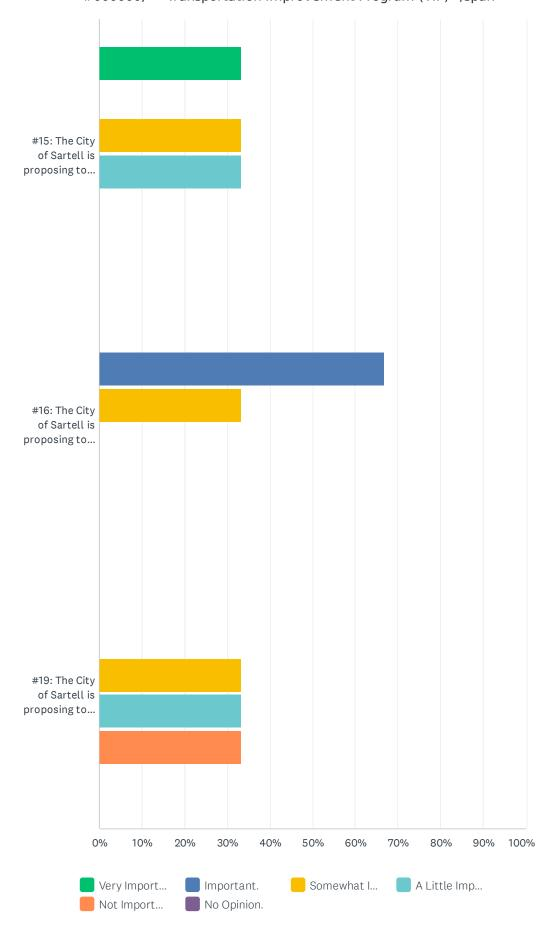


ANSWER C	RESPONSES		
English		100.00%	6
Something	other than English (please specify).	0.00%	0
TOTAL			6
#	SOMETHING OTHER THAN ENGLISH (PLEASE SPECIFY).	DATE	
	There are no responses.		

Sartell

Q1 The City of Sartell has three roadway projects programmed to receive federal funding during the time period of fiscal years 2025 through 2028. Please reference the above map for the next three questions and tell us how important these projects are to you and to regional transportation.

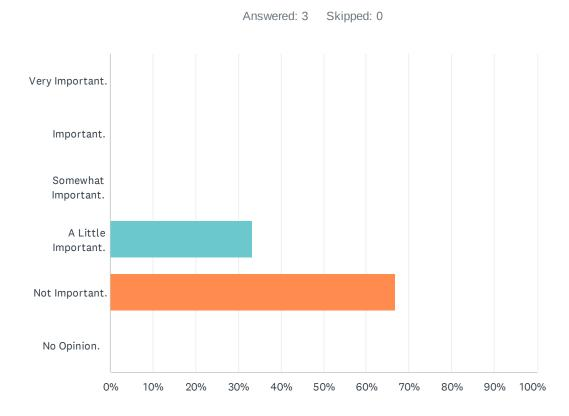
Answered: 3 Skipped: 0



City of Sartell FY 2025-2028/span> Transportation Improvement Program (TIP)

	#000000, > Iransportation improvement Program (Tir)						
	VERY IMPORTANT.	IMPORTANT.	SOMEWHAT IMPORTANT.	A LITTLE IMPORTANT.	NOT IMPORTANT.	NO OPINION.	TOTAL
#15: The City of Sartell is proposing to install a traffic signal at the intersection of Pinecone Road and Seventh Street N. The estimated project cost is \$550,000 with \$400,000 coming from federal funding and \$150,000 coming from local sources.	33.33%	0.00%	33.33%	33.33%	0.00%	0.00%	3
#16: The City of Sartell is proposing to construct a shared-use path on Heritage Drive completing the connection from Amber Avenue S to CSAH 1. In addition, the city is partnering with the Sartell-Saint Stephen School District's Riverview Intermediate School to complete some sidewalk connections on school property. The estimated project cost is \$637,900 with \$389,160 coming from federal funding, \$97,290 coming from the state's Active Transportation Infrastructure Grant award, and \$151,450 coming from local sources.	0.00%	66.67%	33.33%	0.00%	0.00% 0	0.00%	3
#19: The City of Sartell is proposing to acquire right-of-way property for the future construction of the 15th Street N connection between Pinecone Road and 19th Avenue N. The city was successful in receiving Congressionally Directed Spending (CDS) funding (formerly known as federal earmark funding) to complete this right-of-way acquisition. The estimated project cost is \$3,930,000 with \$2,200,000 coming from CDS funds, \$943,774 coming from federal funding, and \$786,226 coming from local sources.	0.00%	0.00%	33.33%	33.33%	33.33%	0.00%	3

Q2 In addition to the three roadway projects, the City of Sartell has one more project programmed during the time period of fiscal years 2025-2028. During the spring 2024 Carbon Reduction Program solicitation, the City of Sartell was successful in receiving federal funding assistance to purchase four electric vehicle (EV) police vehicles. The estimated project cost would be \$216,780 with \$165,333 coming from federal funding and \$51,447 coming from local funding sources. Please tell us how important this project is to you and to regional transportation.



ANSWER CHOICES	RESPONSES	
Very Important.	0.00%	0
Important.	0.00%	0
Somewhat Important.	0.00%	0
A Little Important.	33.33%	1
Not Important.	66.67%	2
No Opinion.	0.00%	0
TOTAL		3

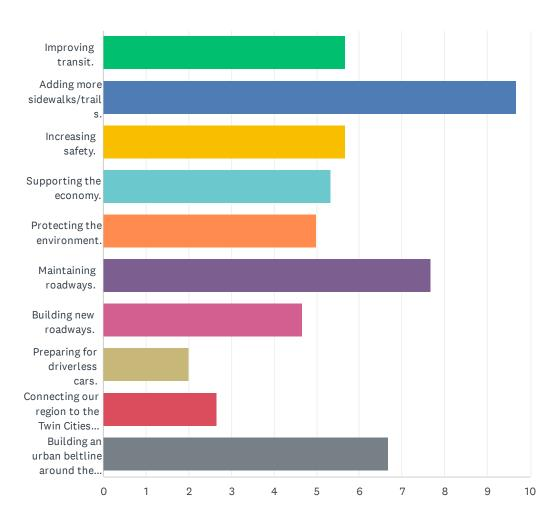
Q3 If there was sufficient funding for the City of Sartell to add one project to be considered for future federal transportation funding opportunities, what project would you add?

Answered: 1 Skipped: 2

#	RESPONSES	DATE
1	comprehensive regional trails connecting sauk rapids and sartell	8/6/2024 11:48 AM

Q4 In your opinion, please rank the transportation issues in order from 1 being the most important issue to 10 being the least important issue.





City of Sartell FY 2025-2028/span> Transportation Improvement Program (TIP)

	1	2	3	4	5	6	7	8	9	10	TOTAL
Improving transit.	0.00%	0.00%	0.00%	33.33% 1	33.33% 1	0.00%	33.33% 1	0.00%	0.00%	0.00%	3
Adding more sidewalks/trails.	66.67% 2	33.33%	0.00%	0.00%	0.00%	0.00%	0.00%	0.00%	0.00%	0.00%	3
Increasing safety.	0.00%	0.00%	33.33%	33.33%	0.00%	0.00%	0.00%	0.00%	33.33%	0.00%	3
Supporting the economy.	0.00%	0.00%	0.00%	0.00%	33.33%	66.67%	0.00%	0.00%	0.00%	0.00%	3
Protecting the environment.	0.00%	33.33%	0.00%	0.00%	0.00%	0.00%	0.00%	66.67% 2	0.00%	0.00%	3
Maintaining roadways.	0.00%	0.00%	66.67% 2	33.33%	0.00%	0.00%	0.00%	0.00%	0.00%	0.00%	3
Building new roadways.	0.00%	0.00%	0.00%	0.00%	33.33%	0.00%	66.67% 2	0.00%	0.00%	0.00%	3
Preparing for driverless cars.	0.00%	0.00%	0.00%	0.00%	0.00%	0.00%	0.00%	33.33%	33.33%	33.33%	3
Connecting our region to the Twin Cities Metro.	0.00%	0.00%	0.00%	0.00%	0.00%	33.33%	0.00%	0.00%	33.33%	33.33%	3
Building an urban beltline around the Saint Cloud Metro.	33.33%	33.33%	0.00%	0.00%	0.00%	0.00%	0.00%	0.00%	0.00%	33.33%	3

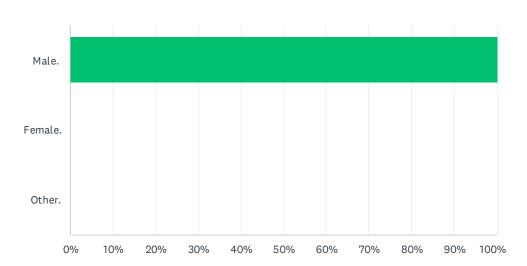
Q5 Do you have any other thoughts or comments about the draft TIP that you would like us to know?

Answered: 0 Skipped: 3

#	RESPONSES	DATE
	There are no responses.	

Q7 What is your gender?

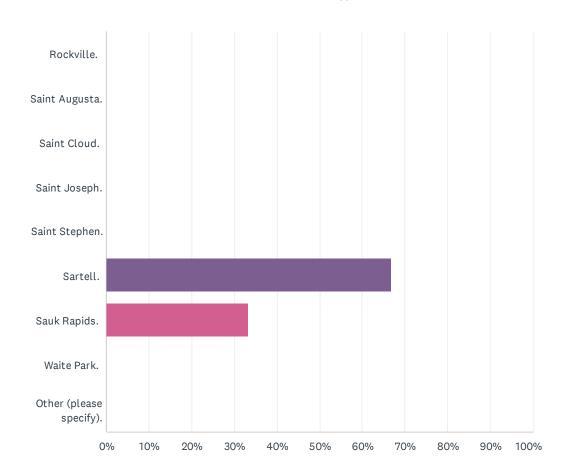
Answered: 3 Skipped: 0



ANSWER CHOICES	RESPONSES	
Male.	100.00%	3
Female.	0.00%	0
Other.	0.00%	0
TOTAL		3

Q8 In what city do you reside?

Answered: 3 Skipped: 0

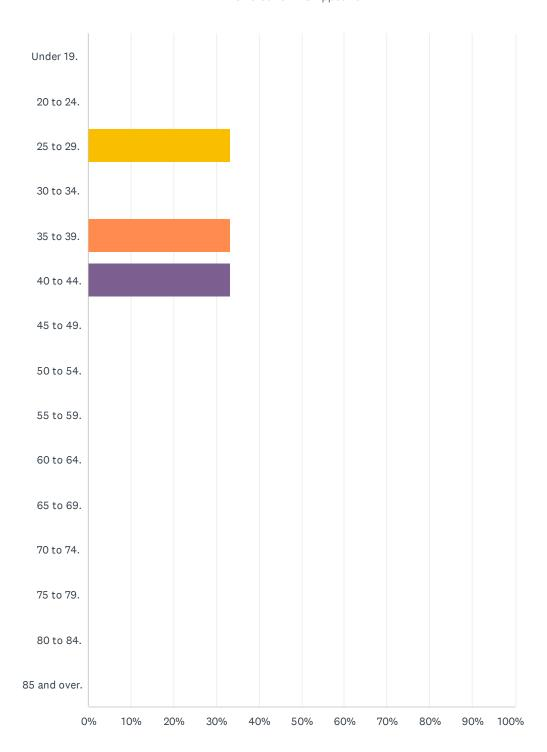


ANSWER CHOICES	RESPONSES	
Rockville.	0.00%	0
Saint Augusta.	0.00%	0
Saint Cloud.	0.00%	0
Saint Joseph.	0.00%	0
Saint Stephen.	0.00%	0
Sartell.	66.67%	2
Sauk Rapids.	33.33%	1
Waite Park.	0.00%	0
Other (please specify).	0.00%	0
TOTAL		3

#	OTHER (PLEASE SPECIFY).	DATE
	There are no responses.	

Q9 What is your age?

Answered: 3 Skipped: 0

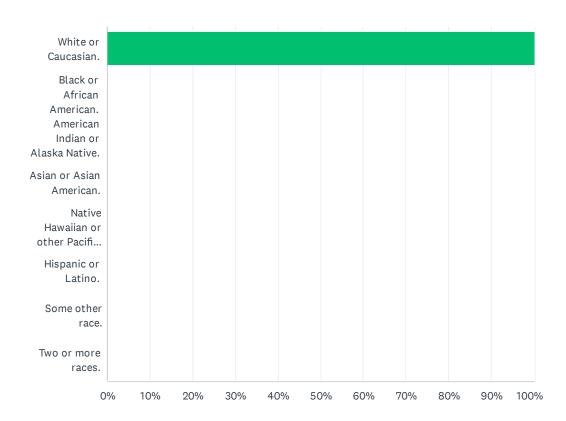


City of Sartell FY 2025-2028/span> Transportation Improvement Program (TIP)

ANSWER CHOICES	RESPONSES	
Under 19.	0.00%	0
20 to 24.	0.00%	0
25 to 29.	33.33%	1
30 to 34.	0.00%	0
35 to 39.	33.33%	1
40 to 44.	33.33%	1
45 to 49.	0.00%	0
50 to 54.	0.00%	0
55 to 59.	0.00%	0
60 to 64.	0.00%	0
65 to 69.	0.00%	0
70 to 74.	0.00%	0
75 to 79.	0.00%	0
80 to 84.	0.00%	0
85 and over.	0.00%	0
TOTAL		3

Q10 With what ethnicity do you most identify?

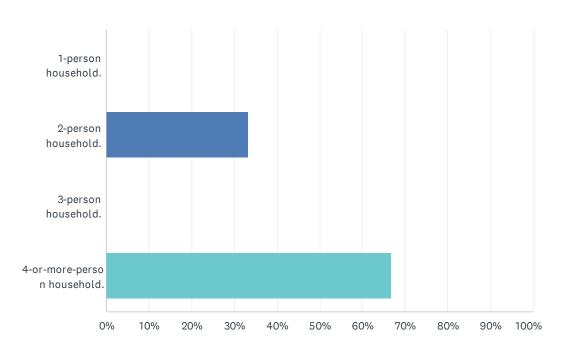
Answered: 3 Skipped: 0



ANSWER CHOICES	RESPONSES	
White or Caucasian.	100.00%	3
Black or African American.	0.00%	0
American Indian or Alaska Native.	0.00%	0
Asian or Asian American.	0.00%	0
Native Hawaiian or other Pacific Islander.	0.00%	0
Hispanic or Latino.	0.00%	0
Some other race.	0.00%	0
Two or more races.	0.00%	0
TOTAL		3

Q11 How many people live in your household?

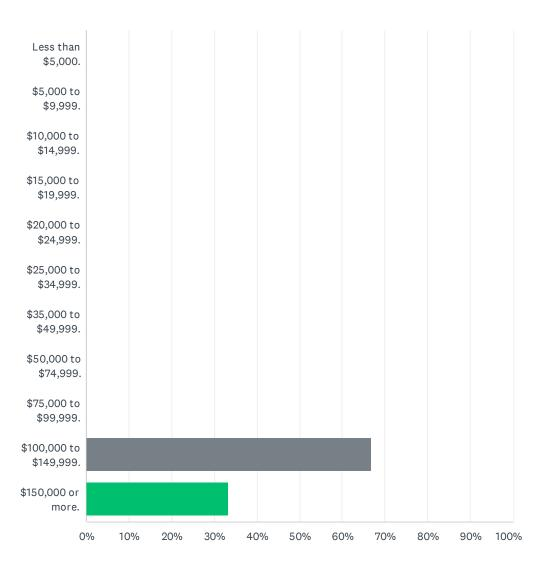




ANSWER CHOICES	RESPONSES	
1-person household.	0.00%	0
2-person household.	33.33%	1
3-person household.	0.00%	0
4-or-more-person household.	66.67%	2
TOTAL		3

Q12 What was your total household income last year?



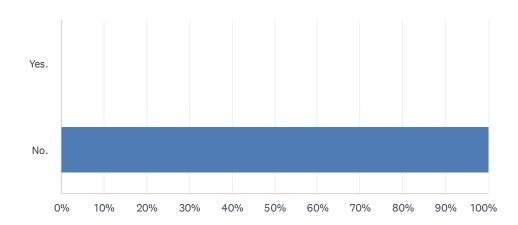


City of Sartell FY 2025-2028/span> Transportation Improvement Program (TIP)

ANSWER CHOICES	RESPONSES	
Less than \$5,000.	0.00%	0
\$5,000 to \$9,999.	0.00%	0
\$10,000 to \$14,999.	0.00%	0
\$15,000 to \$19,999.	0.00%	0
\$20,000 to \$24,999.	0.00%	0
\$25,000 to \$34,999.	0.00%	0
\$35,000 to \$49,999.	0.00%	0
\$50,000 to \$74,999.	0.00%	0
\$75,000 to \$99,999.	0.00%	0
\$100,000 to \$149,999.	66.67%	2
\$150,000 or more.	33.33%	1
TOTAL		3

Q13 Do you have a physical disability?

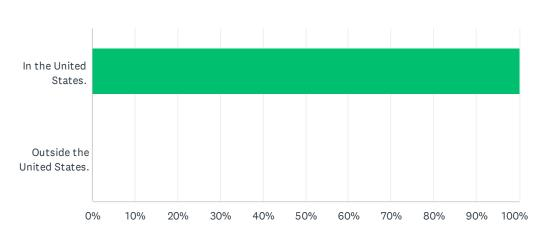
Answered: 3 Skipped: 0



ANSWER CHOICES	RESPONSES	
Yes.	0.00%	0
No.	100.00%	3
TOTAL		3

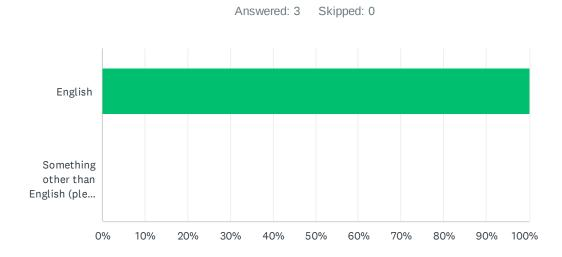
Q14 Where were you born?





ANSWER CHOICES	RESPONSES	
In the United States.	100.00%	3
Outside the United States.	0.00%	0
TOTAL		3

Q15 What is the primary language spoken in your home?

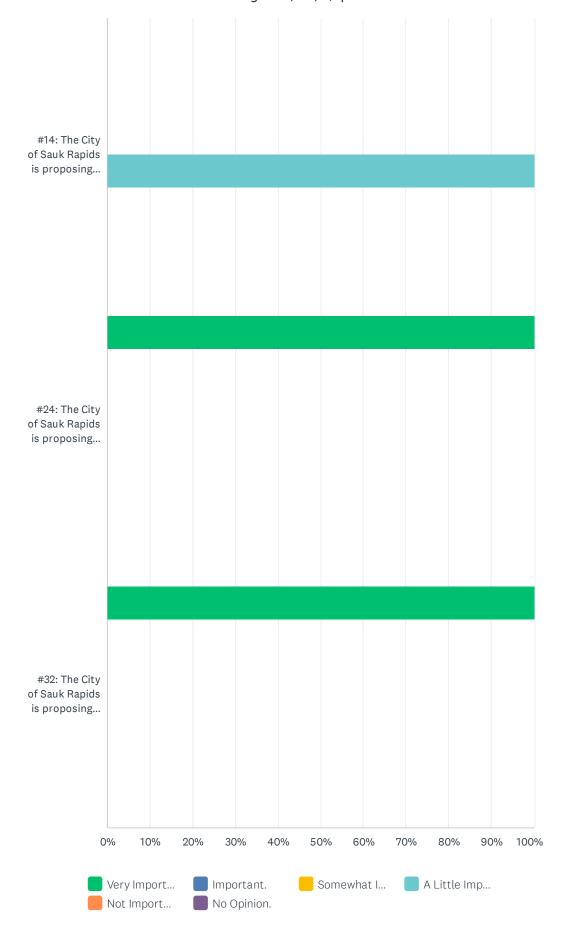


ANSWER C	HOICES	RESPONSES	
English		100.00%	3
Something of	other than English (please specify).	0.00%	0
TOTAL			3
#	SOMETHING OTHER THAN ENGLISH (PLEASE SPECIFY).	DATE	
	There are no responses.		

Sauk Rapids

Q1 The City of Sauk Rapids has three projects programmed to receive federal funding during the time period of fiscal years 2025 through 2028. Please reference the above map for the next three questions and tell us how important these projects are to you and to regional transportation.

Answered: 1 Skipped: 0



		rrogra	iii (iii)~/spai				
	VERY IMPORTANT.	IMPORTANT.	SOMEWHAT IMPORTANT.	A LITTLE IMPORTANT.	NOT IMPORTANT.	NO OPINION.	TOTAL
#14: The City of Sauk Rapids is proposing to reconstruct Second Avenue S from 10th Street S to the southern city limits. This project will also include sidewalk, Americans with Disabilities Act (ADA) improvements, lighting, drainage, sewer, and water main work. The estimated project cost is \$4,350,000 with \$1,400,000 coming from federal funding and \$2,950,000 coming from local funding.	0.00%	0.00%	0.00%	100.00%	0.00%	0.00%	1
#24: The City of Sauk Rapids is proposing to construct a sidewalk along Second Avenue S between Benton Drive and Sixth Street S, crossing the BNSF railroad tracks. The estimated project cost is \$737,834 with \$590,267 coming from federal funding and \$147,567 coming from local funding.	100.00%	0.00%	0.00% 0	0.00% 0	0.00% 0	0.00%	1
#32: The City of Sauk Rapids is proposing to install an electric vehicle (EV) charging station in the public parking lot near the Wash-n-Tan (at the corner of Second Avenue N and First Street N). The estimated project cost is \$230,000 with \$179,334 coming from federal funding and \$50,666 coming from local funding.	100.00%	0.00%	0.00%	0.00%	0.00%	0.00%	1

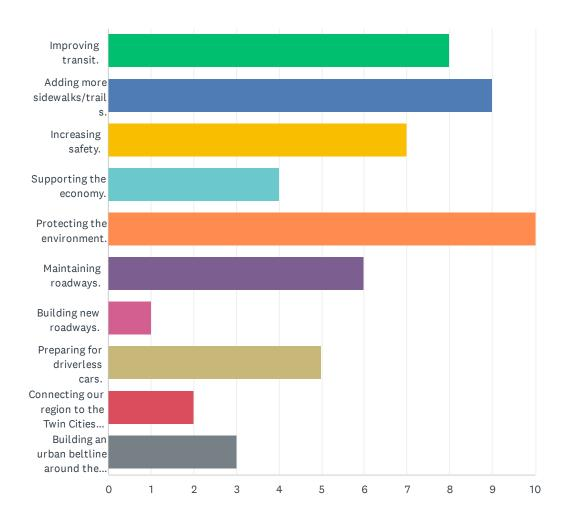
Q2 If there was sufficient funding for the City of Sauk Rapids to add one project to be considered for future federal transportation funding opportunities, what project would you add?

Answered: 1 Skipped: 0

#	RESPONSES	DATE
1	Bicycle Master Plan/staff.	7/31/2024 3:39 PM

Q3 In your opinion, please rank the transportation issues in order from 1 being the most important issue to 10 being the least important issue.





	1	2	3	4	5	6	7	8	9	10
Improving transit.	0.00%	0.00%	100.00% 1	0.00%	0.00%	0.00%	0.00%	0.00%	0.00%	0.00%
Adding more sidewalks/trails.	0.00%	100.00%	0.00%	0.00%	0.00%	0.00%	0.00%	0.00%	0.00%	0.00%
Increasing safety.	0.00%	0.00%	0.00%	100.00%	0.00%	0.00%	0.00%	0.00%	0.00%	0.00%
Supporting the economy.	0.00%	0.00%	0.00%	0.00%	0.00%	0.00%	100.00%	0.00%	0.00%	0.00%
Protecting the environment.	100.00%	0.00%	0.00%	0.00%	0.00%	0.00%	0.00%	0.00%	0.00%	0.00%
Maintaining roadways.	0.00%	0.00%	0.00%	0.00%	100.00%	0.00%	0.00%	0.00%	0.00%	0.00%
Building new roadways.	0.00%	0.00%	0.00%	0.00%	0.00%	0.00%	0.00%	0.00%	0.00%	100.00%
Preparing for driverless cars.	0.00%	0.00%	0.00%	0.00%	0.00%	100.00%	0.00%	0.00%	0.00%	0.00%
Connecting our region to the Twin Cities Metro.	0.00%	0.00%	0.00%	0.00%	0.00%	0.00%	0.00%	0.00%	100.00%	0.00%
Building an urban beltline around the Saint Cloud Metro.	0.00%	0.00%	0.00%	0.00%	0.00%	0.00%	0.00%	100.00%	0.00%	0.00%

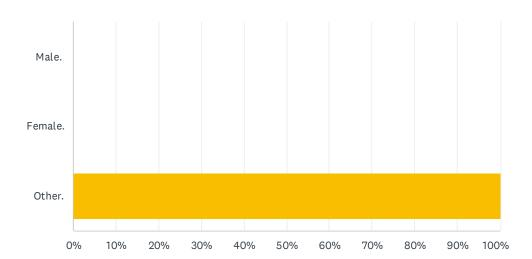
Q4 Do you have any other thoughts or comments about the draft TIP that you would like us to know?

Answered: 1 Skipped: 0

#	RESPONSES	DATE
1	Lower speed limits to 20/25 mph.	7/31/2024 3:39 PM

Q6 What is your gender?

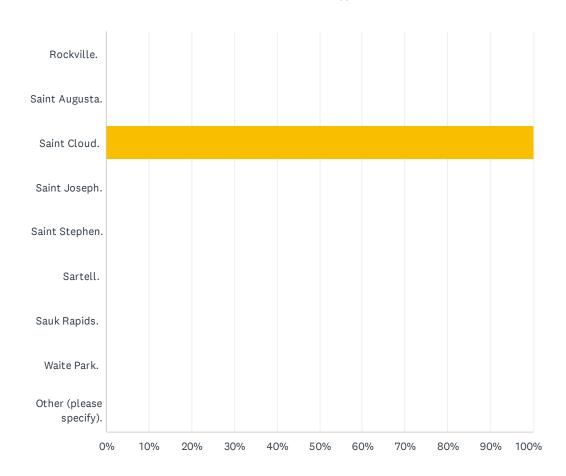
Answered: 1 Skipped: 0



ANSWER CHOICES	RESPONSES	
Male.	0.00%	0
Female.	0.00%	0
Other.	100.00%	1
TOTAL		1

Q7 In what city do you reside?

Answered: 1 Skipped: 0

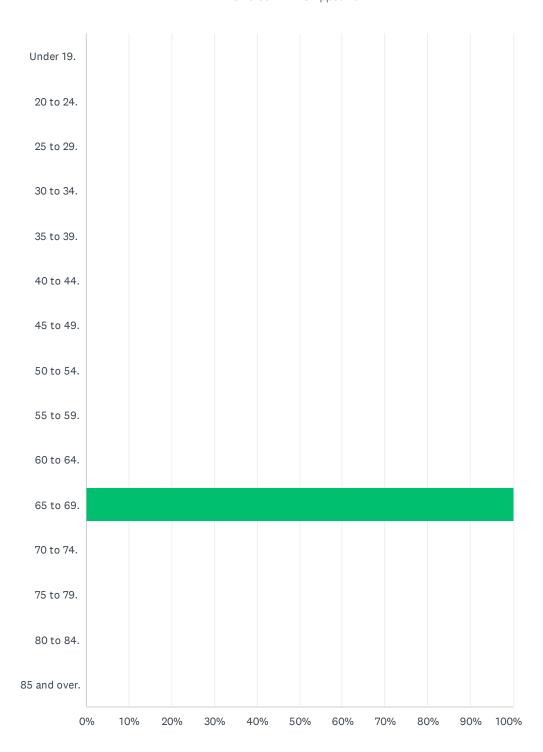


ANSWER CHOICES	RESPONSES	
Rockville.	0.00%	0
Saint Augusta.	0.00%	0
Saint Cloud.	100.00%	1
Saint Joseph.	0.00%	0
Saint Stephen.	0.00%	0
Sartell.	0.00%	0
Sauk Rapids.	0.00%	0
Waite Park.	0.00%	0
Other (please specify).	0.00%	0
TOTAL		1

#	OTHER (PLEASE SPECIFY).	DATE
	There are no responses.	

Q8 What is your age?

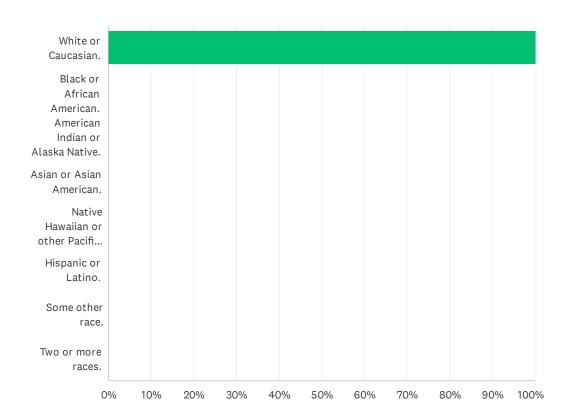
Answered: 1 Skipped: 0



ANSWER CHOICES	RESPONSES	
Under 19.	0.00%	0
20 to 24.	0.00%	0
25 to 29.	0.00%	0
30 to 34.	0.00%	0
35 to 39.	0.00%	0
40 to 44.	0.00%	0
45 to 49.	0.00%	0
50 to 54.	0.00%	0
55 to 59.	0.00%	0
60 to 64.	0.00%	0
65 to 69.	100.00%	1
70 to 74.	0.00%	0
75 to 79.	0.00%	0
80 to 84.	0.00%	0
85 and over.	0.00%	0
TOTAL		1

Q9 With what ethnicity do you most identify?


Answered: 1 Skipped: 0



ANSWER CHOICES		
White or Caucasian.	100.00%	1
Black or African American.	0.00%	0
American Indian or Alaska Native.	0.00%	0
Asian or Asian American.	0.00%	0
Native Hawaiian or other Pacific Islander.	0.00%	0
Hispanic or Latino.	0.00%	0
Some other race.	0.00%	0
Two or more races.	0.00%	0
TOTAL		1

Q10 How many people live in your household?

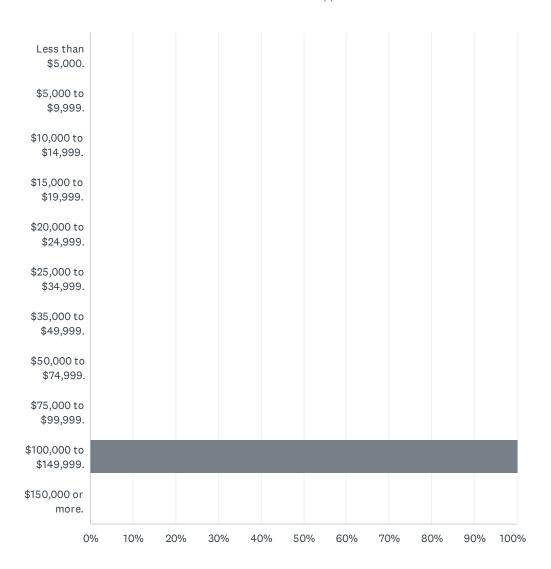




ANSWER CHOICES	RESPONSES	
1-person household.	0.00%	0
2-person household.	100.00%	1
3-person household.	0.00%	0
4-or-more-person household.	0.00%	0
TOTAL		1

Q11 What was your total household income last year?

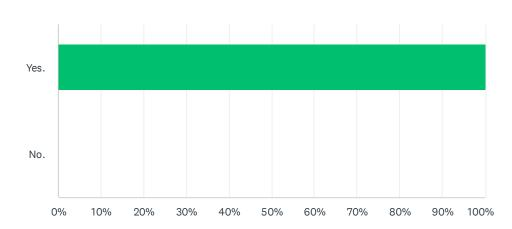




ANSWER CHOICES	RESPONSES	
Less than \$5,000.	0.00%	0
\$5,000 to \$9,999.	0.00%	0
\$10,000 to \$14,999.	0.00%	0
\$15,000 to \$19,999.	0.00%	0
\$20,000 to \$24,999.	0.00%	0
\$25,000 to \$34,999.	0.00%	0
\$35,000 to \$49,999.	0.00%	0
\$50,000 to \$74,999.	0.00%	0
\$75,000 to \$99,999.	0.00%	0
\$100,000 to \$149,999.	100.00%	1
\$150,000 or more.	0.00%	0
TOTAL		1

Q12 Do you have a physical disability?

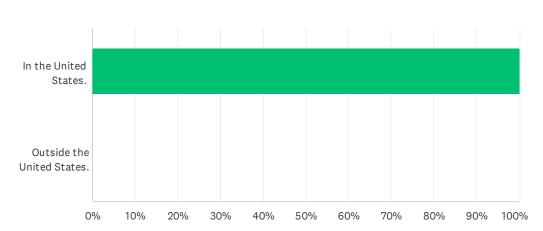




ANSWER CHOICES	RESPONSES	
Yes.	100.00%	1
No.	0.00%	0
TOTAL		1

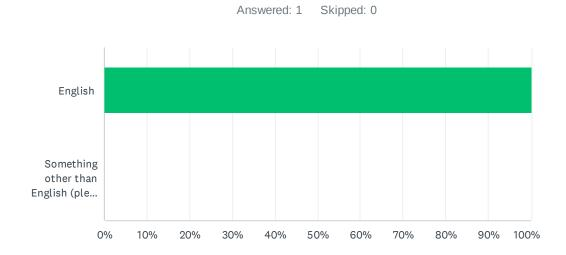
Q13 Where were you born?





ANSWER CHOICES	RESPONSES	
In the United States.	100.00%	1
Outside the United States.	0.00%	0
TOTAL		1

Q14 What is the primary language spoken in your home?

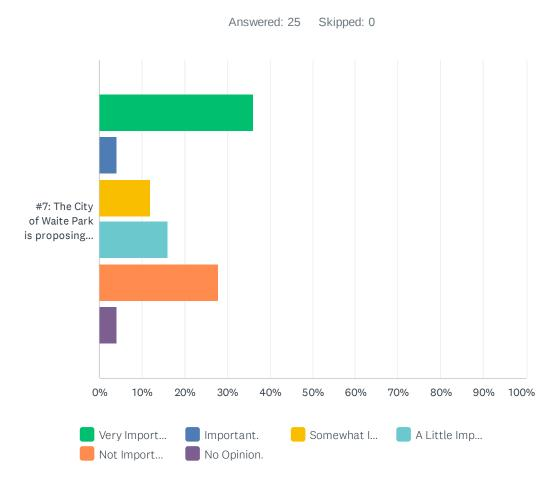


ANSWER C	CHOICES	RESPONSES	
English		100.00%	1
Something	other than English (please specify).	0.00%	0
TOTAL			1
#	SOMETHING OTHER THAN ENGLISH (PLEASE SPECIFY).	DATE	
	There are no responses.		

Waite

Park

Q1 The City of Waite Park has one project programmed to receive federal funding during the time period of fiscal years 2025 through 2028. Please reference the above map for the next question and tell us how important this project is to you and to regional transportation.



	VERY IMPORTANT.	IMPORTANT.	SOMEWHAT IMPORTANT.	A LITTLE IMPORTANT.	NOT IMPORTANT.	NO OPINION.	TOTAL
#7: The City of Waite Park is proposing to construct a shared-use path along CSAH 81/15th Avenue from just north of the CSAH 75 intersection to slightly west of 10th Avenue near Marcus Parkwood Cinema. The estimated project cost is \$603,177 with \$482,542 coming from Federal funding and \$120,635 coming from local sources.	36.00%	4.00%	12.00%	16.00%	28.00% 7	4.00%	25

Q2 If there was sufficient funding for the City of Waite Park to add one project to be considered for future federal transportation funding opportunities, what project would you add?

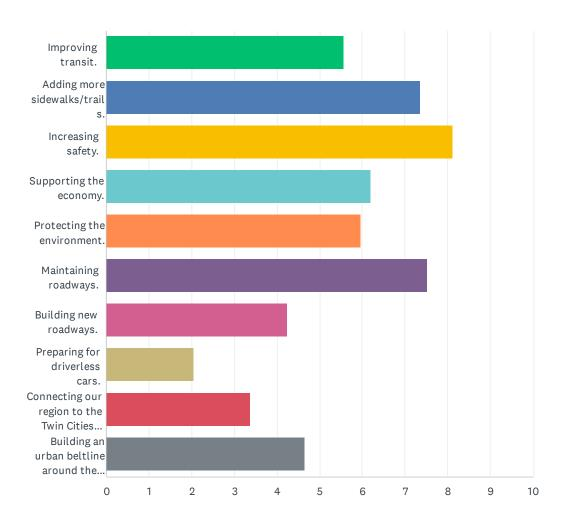
Answered: 22 Skipped: 3

#	RESPONSES	DATE
1	Linking up trails	8/14/2024 2:05 PM
2	I would connect the bike trail to continue Westerly from the end (by McDonalds on 10th Ave) to a direction Easterly. I would also create a way to get from the Wobegon to the St. Cloud trail that goes through the Westwood area without having to bike down either County Road 134, or what (I think) is also called 134 that crosses the tracks by PAMS auto parts.	8/11/2024 7:48 PM
3	Another extension of the bike trail to hook up with Beaver Island trail.	8/11/2024 3:45 PM
4	Make it to were all of the bike trails connect. Lake wabagon trail down to quarry Park and then on the Rockville.	8/10/2024 7:24 PM
5	As someone who has cycled over 2,000 miles all over metro St. Cloud, I would say focus on connecting existing bike paths and create separated bike paths that actually go somewhere IN THE CITY (as opposed to the middle of nowhere).	8/10/2024 11:12 AM
6	Safe bike crossings from south of Hwy 23 to Wobbegon Trail.	8/10/2024 8:47 AM
7	Clean up your existing parks and public spaces. Make them safer. More lights	8/10/2024 3:32 AM
8	Safer routes to cross Waite park enroute to Wobegon trail head	8/9/2024 7:47 PM
9	Made sure there are smooth sidewalks in all areas that are needed. For those in wheelchairs.	8/9/2024 6:39 PM
10	a walkway to the theater?? dumb place to add a trail. And walkers (who always have dogs) and bikers never fit well or work well on the SAME trail. Go to Lake Calhoun in MPLS and watch that shit show!	8/9/2024 6:06 PM
11	Separate biking from where vehicles drive, stressing on safety for bike riders.	8/9/2024 4:49 PM
12	Walking trail	8/9/2024 4:11 PM
13	Existing road improvements.	8/9/2024 2:40 PM
14	Lower the speed limits on current city streets.	8/9/2024 1:11 PM
15	A Dog Park	8/9/2024 12:36 PM
16	Include snowmobile trail access to Wobegon trail in St Joseph.	8/9/2024 12:11 PM
17	More bike trails are always fun for people of all ages	8/9/2024 11:47 AM
18	Connect sidewalk at 2nd Ave S and 7th St S to sidewalk at 7th and Dublin. I understand this stretch is at least partly St. Cloud.	8/9/2024 11:13 AM
19	More bike paths	8/9/2024 10:35 AM
20	1) Lighted crosswalks to stop traffic on 10th Avenue North and Great Oak Circle and on 3rd Street N and 8th Avenue N to get to River's Edge Park and the Wobegon trail safely. 2) Sidewalks/bike trail along 10th Avenue South from China Star to Menards to connect to Quarry Park and the Ledge Amphitheater.	8/2/2024 9:21 PM
21	the city of waite park needs to start worrying about the more important things within the city, like maybe trying to keep the police and fire departments instead of hiring st. cloud to do everything for them	8/2/2024 4:48 PM
22	Bring back the Yellow Smiley Face water tower! With the Ledge being so popular, it would be a great way to remember Waite Park, the city with a smile. Not the current blue and green that	8/2/2024 4:10 PM

looks like a random office building. Add appropriate trees/landscape and flowering hanging baskets (check out Cold Spring, amazing) to high traffic residential and commercial boulevards; 3rd street, 10th Ave, Division, Hwy 23, 2nd Ave and Waite Ave. There is ZERO curve appeal to Waite Park and with more people visiting The Ledge. Everyone thinks they're in St Cloud. Waite Park is missing a huge opportunity of making a first and lasting impression. Also, the popular splash pad needs more shaded picnic tables and a FENCE!

Q3 In your opinion, please rank the transportation issues in order from 1 being the most important issue to 10 being the least important issue.





	1	2	3	4	5	6	7	8	9	10	TOTAL
Improving transit.	0.00%	8.00% 2	24.00% 6	12.00% 3	4.00% 1	12.00% 3	12.00% 3	20.00% 5	8.00% 2	0.00%	25
Adding more sidewalks/trails.	24.00% 6	20.00%	8.00%	16.00% 4	4.00% 1	16.00% 4	8.00%	0.00%	0.00%	4.00% 1	25
Increasing safety.	40.00% 10	12.00% 3	20.00%	12.00% 3	4.00% 1	0.00%	4.00% 1	4.00% 1	4.00% 1	0.00%	25
Supporting the economy.	4.00%	12.00%	4.00%	32.00% 8	4.00%	20.00%	20.00%	4.00% 1	0.00%	0.00%	25
Protecting the environment.	4.00% 1	12.00%	16.00% 4	8.00%	24.00% 6	8.00% 2	8.00%	12.00% 3	4.00% 1	4.00% 1	25
Maintaining roadways.	20.00%	24.00% 6	12.00% 3	4.00%	24.00% 6	8.00%	4.00% 1	4.00% 1	0.00%	0.00%	25
Building new roadways.	0.00%	4.00%	4.00%	4.00%	16.00% 4	16.00% 4	16.00% 4	12.00% 3	24.00% 6	4.00% 1	25
Preparing for driverless cars.	0.00%	0.00%	0.00%	0.00%	4.00% 1	8.00% 2	4.00% 1	8.00% 2	24.00% 6	52.00% 13	25
Connecting our region to the Twin Cities Metro.	4.00%	0.00%	0.00%	4.00%	8.00%	8.00%	8.00%	32.00% 8	16.00% 4	20.00%	25
Building an urban beltline around the Saint Cloud Metro.	4.00%	8.00%	12.00%	8.00%	8.00%	4.00%	16.00% 4	4.00%	20.00%	16.00%	25

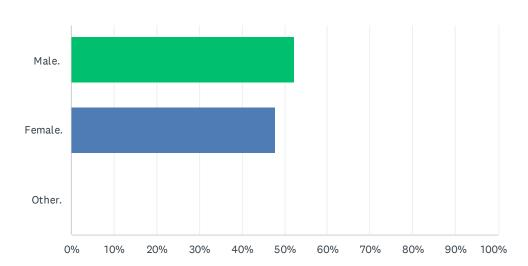
Q4 Do you have any other thoughts or comments about the draft TIP that you would like us to know?

Answered: 10 Skipped: 15

#	RESPONSES	DATE
1	Better signage showing where the bike trailhead is. I've been asked numerous times where it starts.	8/11/2024 3:45 PM
2	It seems like a big price tag for a strip of tar that will stretch for a couple of blocks.	8/10/2024 3:07 PM
3	MAJOR improvements need to be made to intersections for the safety and comfort of pedestrians and cyclists. Intersections are too wide, too fast, have broken signals, chipping and rusting paint on signals, full of road debris, have no safe place to wait, and are unsafe for kids and everyone. Don't just put paths where it's convenient but put them where they are USEFUL. I would love to bike to the grocery store with my kids and not be terrified of the giant death machines barreling by while texting at the same time.	8/10/2024 11:12 AM
4	The mayor has never listened to the general population of Waite Park.	8/10/2024 8:47 AM
5	Better enforcement of distracted drivers. Sweeping shoulders more often due to excessive debris like glass, etc.	8/9/2024 7:47 PM
6	Separate biking and vehicle traffic.	8/9/2024 4:49 PM
7	Stop raising taxes. Starting being fiscally responsible and planning ahead with the money that you already get from taxes. Trails are a trend that will come to an end.	8/9/2024 2:40 PM
8	It needs a crosswalk west of 13th.	8/9/2024 11:13 AM
9	1) It would be great to have more walking/biking trails. 2) More support to keep the current trails safe. (Roving gangs and homeless people living along the Nelson Health trail.) 3) More smaller neighborhood parks, less giant regional parks. 4) A frontage road along highway 15 to cross the Sauk River between the MNDOT building and Hennen's furniture.	8/2/2024 9:21 PM
10	this 1/4 mile long trail that the city wants to add going from the pickleball courts to marcus parkwood 18 is a waste of money and this money could be spent on more important stuff. idc if this money is coming from the government it's a waste. this city is falling apart and they need to figure it out.	8/2/2024 4:48 PM

Q6 What is your gender?

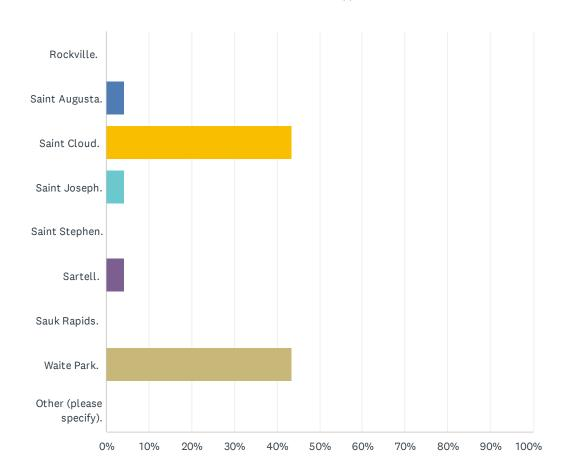
Answered: 23 Skipped: 2



ANSWER CHOICES	RESPONSES	
Male.	52.17%	12
Female.	47.83%	11
Other.	0.00%	0
TOTAL		23

Q7 In what city do you reside?

Answered: 23 Skipped: 2

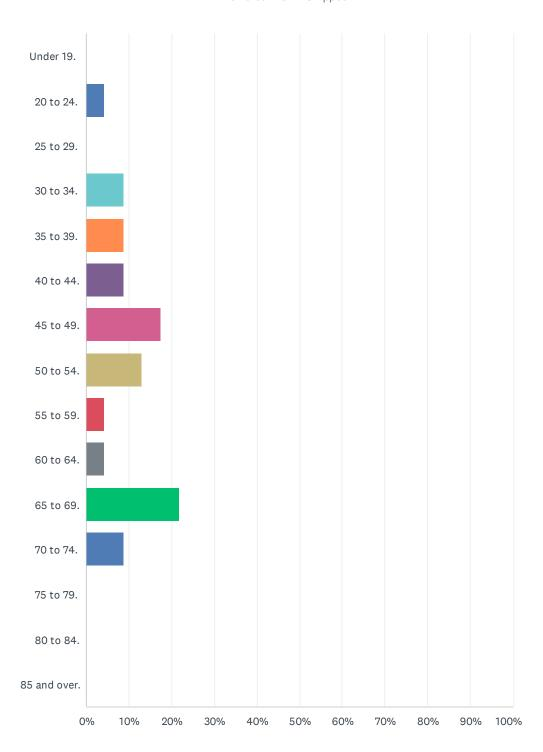


ANSWER CHOICES	RESPONSES	
Rockville.	0.00%	0
Saint Augusta.	4.35%	1
Saint Cloud.	43.48%	10
Saint Joseph.	4.35%	1
Saint Stephen.	0.00%	0
Sartell.	4.35%	1
Sauk Rapids.	0.00%	0
Waite Park.	43.48%	10
Other (please specify).	0.00%	0
TOTAL		23

#	OTHER (PLEASE SPECIFY).	DATE
	There are no responses.	

Q8 What is your age?


Answered: 23 Skipped: 2



ANSWER CHOICES	RESPONSES	
Under 19.	0.00%	0
20 to 24.	4.35%	1
25 to 29.	0.00%	0
30 to 34.	8.70%	2
35 to 39.	8.70%	2
40 to 44.	8.70%	2
45 to 49.	17.39%	4
50 to 54.	13.04%	3
55 to 59.	4.35%	1
60 to 64.	4.35%	1
65 to 69.	21.74%	5
70 to 74.	8.70%	2
75 to 79.	0.00%	0
80 to 84.	0.00%	0
85 and over.	0.00%	0
TOTAL		23

Q9 With what ethnicity do you most identify?

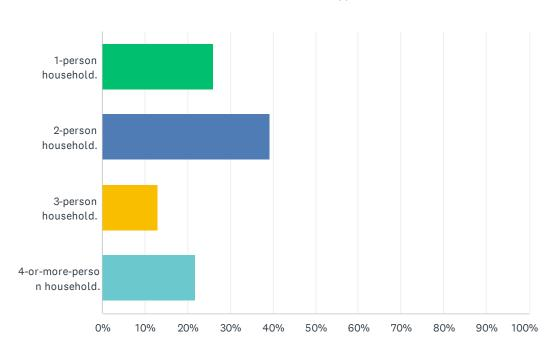
Answered: 22 Skipped: 3



ANSWER CHOICES	RESPONSES	
White or Caucasian.	100.00%	22
Black or African American.	0.00%	0
American Indian or Alaska Native.	0.00%	0
Asian or Asian American.	0.00%	0
Native Hawaiian or other Pacific Islander.	0.00%	0
Hispanic or Latino.	0.00%	0
Some other race.	0.00%	0
Two or more races.	0.00%	0
TOTAL		22

Q10 How many people live in your household?

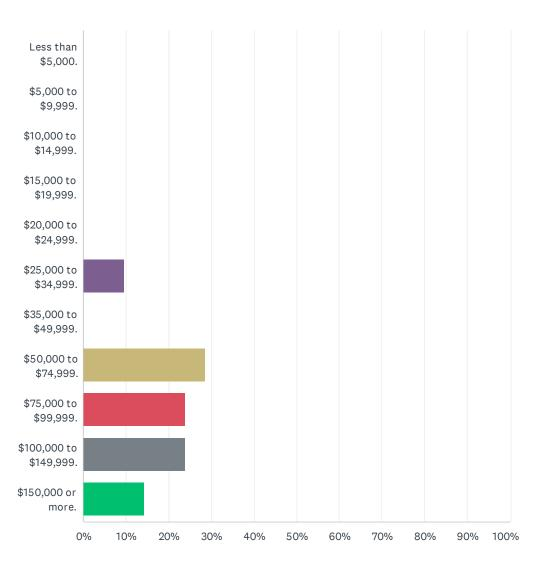




ANSWER CHOICES	RESPONSES	
1-person household.	26.09%	6
2-person household.	39.13%	9
3-person household.	13.04%	3
4-or-more-person household.	21.74%	5
TOTAL		23

Q11 What was your total household income last year?

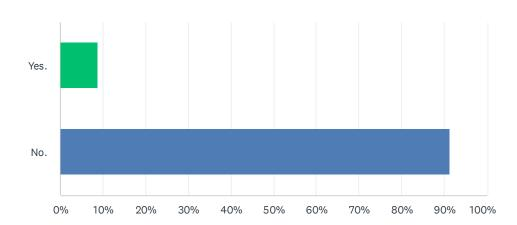




ANSWER CHOICES	RESPONSES	
Less than \$5,000.	0.00%	0
\$5,000 to \$9,999.	0.00%	0
\$10,000 to \$14,999.	0.00%	0
\$15,000 to \$19,999.	0.00%	0
\$20,000 to \$24,999.	0.00%	0
\$25,000 to \$34,999.	9.52%	2
\$35,000 to \$49,999.	0.00%	0
\$50,000 to \$74,999.	28.57%	6
\$75,000 to \$99,999.	23.81%	5
\$100,000 to \$149,999.	23.81%	5
\$150,000 or more.	14.29%	3
TOTAL		21

Q12 Do you have a physical disability?


Answered: 23 Skipped: 2



ANSWER CHOICES	RESPONSES	
Yes.	8.70%	2
No.	91.30%	21
TOTAL		23

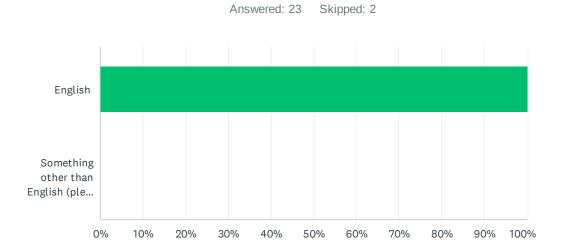
Q13 Where were you born?

Answered: 23 Skipped: 2



ANSWER CHOICES	RESPONSES	
In the United States.	100.00%	23
Outside the United States.	0.00%	0
TOTAL		23

Q14 What is the primary language spoken in your home?

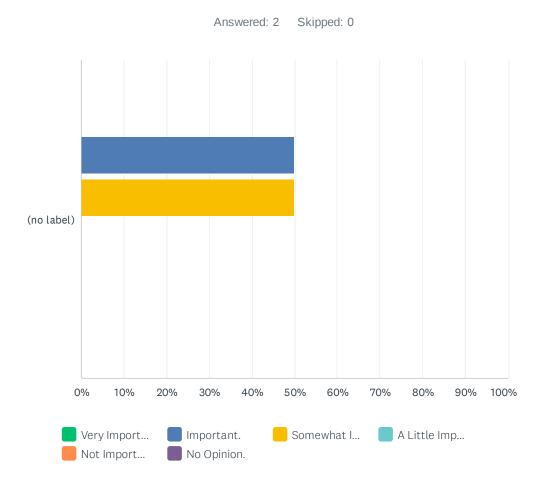


ANSWER C	HOICES	RESPONSES	
English		100.00%	23
Something of	other than English (please specify).	0.00%	0
TOTAL			23
#	SOMETHING OTHER THAN ENGLISH (PLEASE SPECIFY).	DATE	
	There are no responses.		

Metro

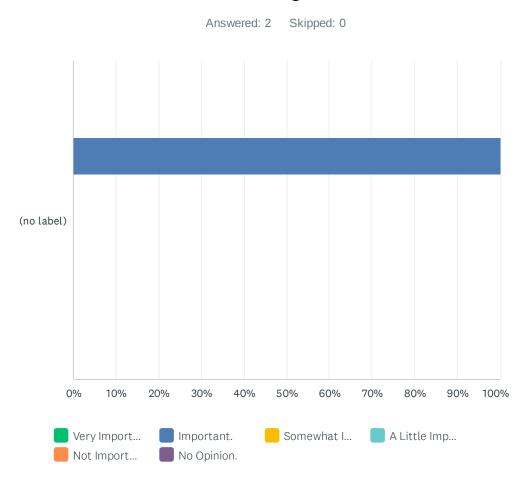
BUS

Q1 Metro Bus is proposing the following budgets for operating assistance:o 2025: \$12,127,500 (\$1,500,000 in federal funding + \$10,627,500 in local funding)o 2026: \$12,430,600 (\$1,500,000 in federal funding + \$10,930,600 in local funding)o 2027: \$12,679,200 (\$1,600,000 in federal funding + \$11,079,200 in local funding)o 2028: \$13,343,952 (\$1,600,000 in federal funding + \$11,743,952 in local funding)



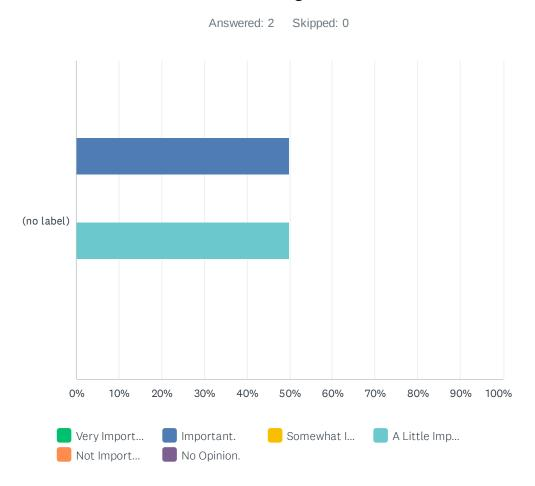
	VERY IMPORTANT.	IMPORTANT.	SOMEWHAT IMPORTANT.	A LITTLE IMPORTANT.	NOT IMPORTANT.	NO OPINION.	TOTAL	WEIGHTED AVERAGE
(no label)	0.00%	50.00% 1	50.00% 1	0.00%	0.00%	0.00%	2	2.50

Q2 Metro Bus is proposing the following budgets for paratransit operations:o 2025: \$6,063,750 in local funding.o 2026: \$6,215,000 in local funding.o 2027: \$6,339,300 in local funding.o 2028: \$6,719,658 in local funding.



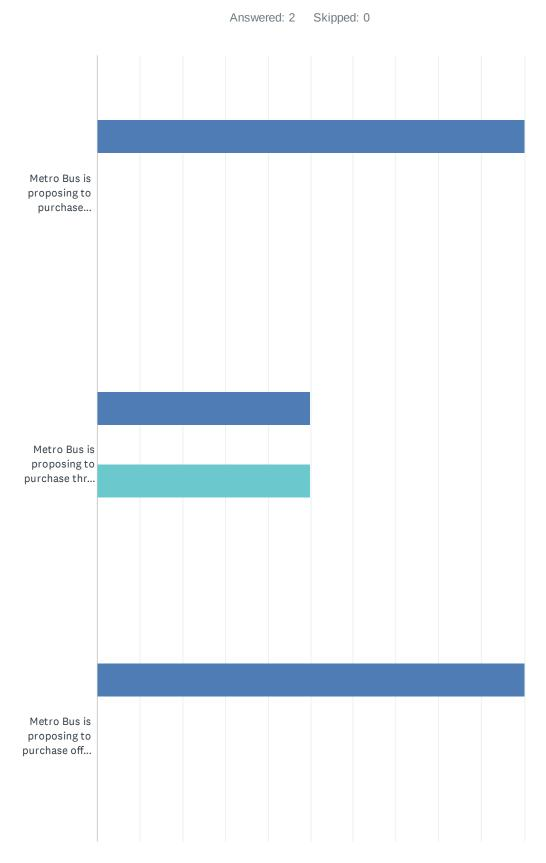
	VERY IMPORTANT.	IMPORTANT.	SOMEWHAT IMPORTANT.	A LITTLE IMPORTANT.	NOT IMPORTANT.	NO OPINION.	TOTAL	WEIGHTED AVERAGE
(no	0.00%	100.00%	0.00%	0.00%	0.00%	0.00%		
label)	0	2	0	0	0	0	2	2.00

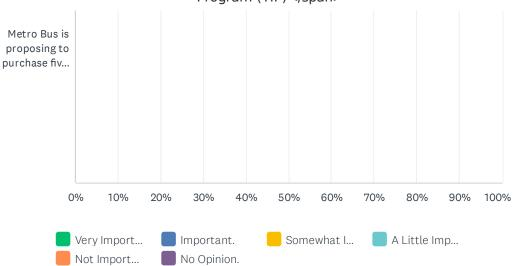
Q3 Metro Bus is proposing the following budgets for Northstar Commuter operations:o 2025: \$1,486,250 in local funding.o 2026: \$1,516,000 in local funding.o 2027: \$1,546,300 in local funding.o 2028: \$1,608,152 in local funding.



	VERY IMPORTANT.	IMPORTANT.	SOMEWHAT IMPORTANT.	A LITTLE IMPORTANT.	NOT IMPORTANT.	NO OPINION.	TOTAL	WEIGHTED AVERAGE
(no	0.00%	50.00%	0.00%	50.00%	0.00%	0.00%		
label)	0	1	0	1	0	0	2	3.00

Q4 Saint Cloud Metro Bus has seven projects programmed to receive federal funding during fiscal year 2025. Please tell us how important these projects are to you and to regional transportation.

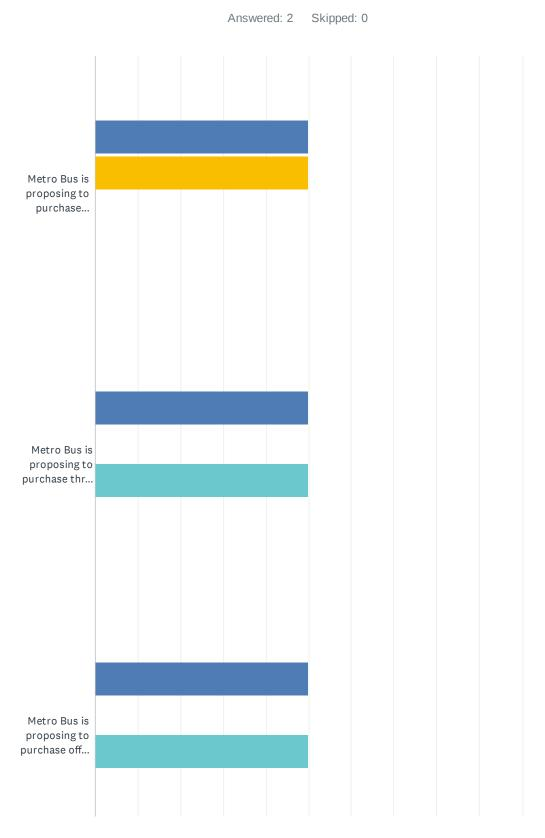


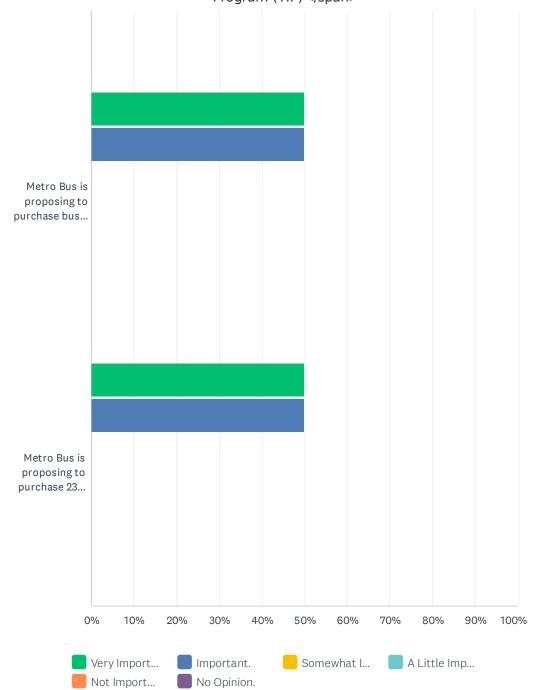


Flogram (TIF)											
	VERY IMPORTANT.	IMPORTANT.	SOMEWHAT IMPORTANT.	A LITTLE IMPORTANT.	NOT IMPORTANT.	NO OPINION.	TOTAL	WEIGHT AVERAG			
Metro Bus is proposing to purchase maintenance tools and equipment. The estimated project cost is \$15,000 with \$12,000 coming from federal funding and \$3,000 coming from local funding sources.	0.00%	100.00%	0.00%	0.00%	0.00%	0.00%	2	;			
Metro Bus is proposing to purchase three replacement operations vehicles (NOT buses). The estimated project cost is \$120,000 with \$96,000 coming from federal funding and \$24,000 coming from local funding sources.	0.00%	50.00%	0.00%	50.00%	0.00%	0.00%	2	;			
Metro Bus is proposing to purchase office equipment, IT, and communications projects. The estimated project cost is \$535,000 with \$428,000 coming from federal funding and \$107,000 coming from local funding sources.	0.00%	100.00%	0.00% 0	0.00%	0.00%	0.00%	2	2			
Metro Bus is proposing to do additional facility improvements. The estimated project cost is \$650,000 with \$520,000	0.00%	100.00%	0.00%	0.00%	0.00%	0.00%	2				

		P	rogram (TIP)<	/span>				
coming from federal funding and \$130,000 coming from local funding sources.								
Metro Bus is proposing to purchase one replacement Class 700 Compressed Natural Gas (CNG) fixed route bus. The estimated project cost is \$729,000 with \$583,200 coming from federal funding, \$72,900 coming from state funding, and \$72,900 coming from local funding sources.	0.00%	100.00%	0.00%	0.00%	0.00%	0.00%	2	
Metro Bus is proposing to purchase one replacement Class 400 Compressed Natural Gas (CNG) Dial-a-Ride bus. The estimated project cost is \$367,000 with \$311,950 coming from federal funding and \$55,050 coming from local funding sources.	50.00%	50.00%	0.00%	0.00%	0.00%	0.00%	2	:
Metro Bus is proposing to purchase five replacement Class 400 Compressed Natural Gas (CNG) Dial-a-Ride buses. The estimated project cost is \$1,835,000 with \$1,468,000 coming from federal funding,	50.00%	50.00%	0.00%	0.00%	0.00%	0.00%	2	:

\$183,500 coming from state funding, and \$183,500 coming from local funding sources. Q5 Saint Cloud Metro Bus has four projects programmed to receive federal funding during fiscal year 2026 and one regionally significant project funded with local dollars. Please tell us how important these projects are to you and to regional transportation.



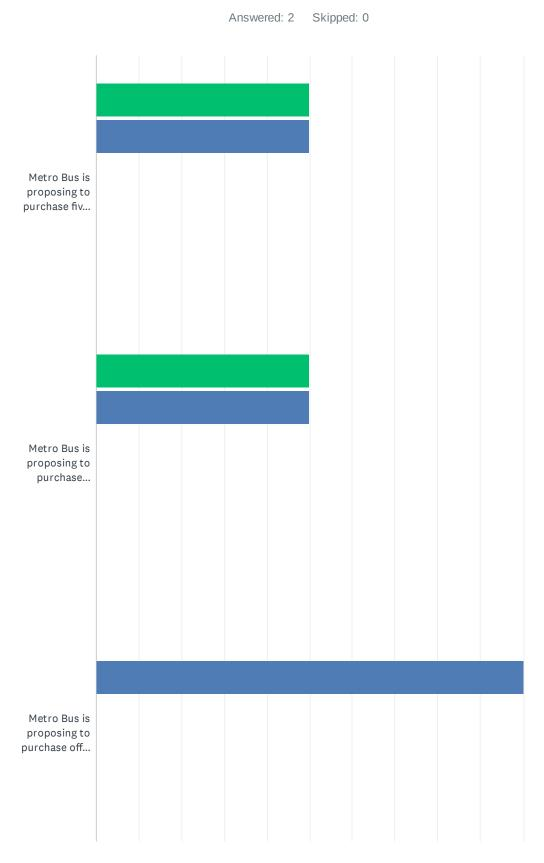


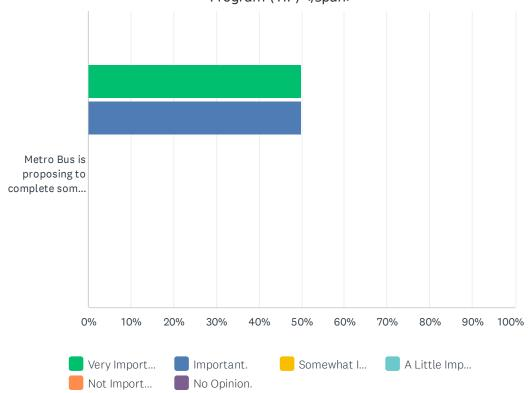
		110g/um (111) 4/3puns						
	VERY IMPORTANT.	IMPORTANT.	SOMEWHAT IMPORTANT.	A LITTLE IMPORTANT.	NOT IMPORTANT.	NO OPINION.	TOTAL	WEIGHTI AVERAG
Metro Bus is proposing to purchase maintenance tools and equipment. The estimated project cost is \$15,000 with \$12,000 coming from federal funding and \$3,000 coming from local funding sources.	0.00%	50.00%	50.00%	0.00%	0.00%	0.00%	2	2.
Metro Bus is proposing to purchase three replacement operations vehicles (NOT buses). The estimated project cost is \$120,000 with \$96,000 coming from federal funding and \$24,000 coming from local funding sources.	0.00%	50.00%	0.00%	50.00%	0.00%	0.00%	2	3.
Metro Bus is proposing to purchase office equipment, IT, and communication projects. The estimated project cost is \$250,000 with \$200,000 coming from federal funding and \$50,000 coming from local funding sources.	0.00%	50.00%	0.00%	50.00%	0.00%	0.00%	2	3.
Metro Bus is proposing to purchase bus shelters. The estimated project cost is \$25,000 with \$20,000	50.00%	50.00%	0.00%	0.00%	0.00%	0.00%	2	1.

coming from
federal funding
and \$5,000
coming from
local funding
sources.

Metro Bus is	50.00%	50.00%	0.00%	0.00%	0.00%	0.00%		
proposing to	1	1	0	0	0	0	2	1.
purchase 23								
Class 700								
Compressed								
Natural Gas								
(CNG) fixed								
route buses.								
The estimated								
project cost is								
\$15,295,000								
and will be								
funded entirely								
with local								
funding								
sources.								

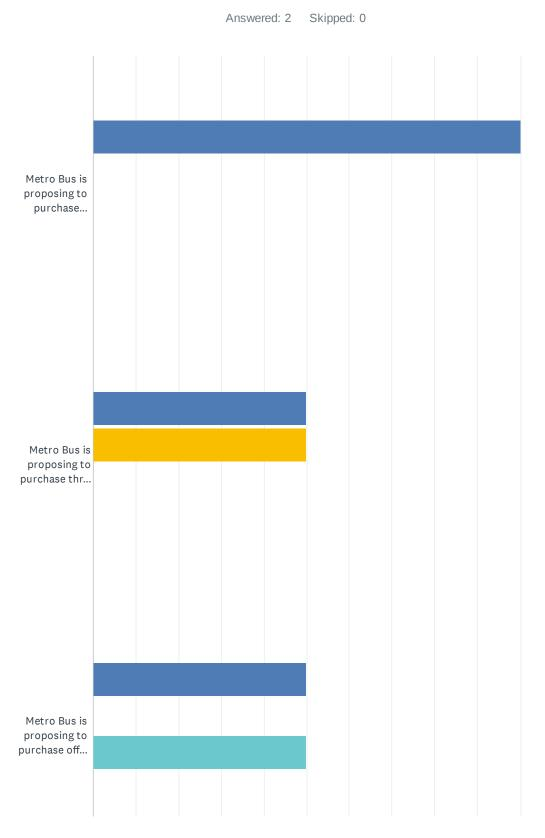
Q6 Saint Cloud Metro Bus has four projects programmed to receive federal funding during fiscal year 2027. Please tell us how important these projects are to you and to regional transportation.

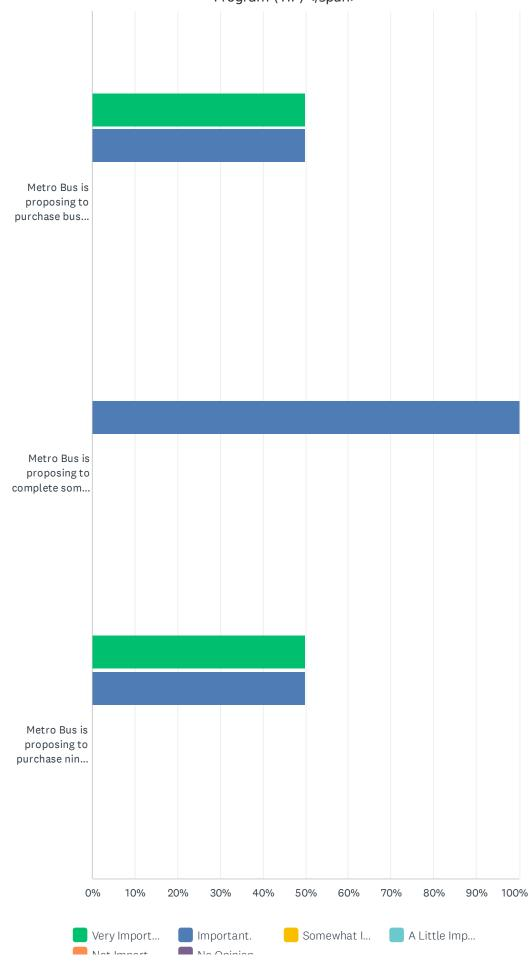




	riogram (Tir/~/span>							
	VERY IMPORTANT.	IMPORTANT.	SOMEWHAT IMPORTANT.	A LITTLE IMPORTANT.	NOT IMPORTANT.	NO OPINION.	TOTAL	WEIGHTI AVERAG
Metro Bus is proposing to purchase five Class 400 Compressed Natural Gas (CNG) Dial-a-Ride buses. The estimated project cost is \$2,160,000 with \$1,728,000 coming from federal funding and \$432,000 coming from local funding sources.	50.00%	50.00%	0.00%	0.00%	0.00%	0.00%	2	1.
Metro Bus is proposing to purchase maintenance tools and equipment. The estimated project cost is \$74,000 with \$59,200 coming from federal funding and \$14,800 coming from local funding sources.	50.00%	50.00%	0.00%	0.00%	0.00%	0.00%	2	1.
Metro Bus is proposing to purchase office equipment, IT, and communication projects. The estimated project cost is \$122,000 with \$97,600 coming from federal funding and \$24,400 coming from local funding sources.	0.00%	100.00%	0.00%	0.00%	0.00%	0.00%	2	2.
Metro Bus is proposing to complete some facility improvements. The estimated	50.00%	50.00%	0.00%	0.00%	0.00%	0.00%	2	1.

project cost is \$410,000 with \$328,000 coming from federal funding and \$82,000 coming from local funding sources. Q7 Saint Cloud Metro Bus has five projects programmed to receive federal funding and one regionally significant project funded with local dollars programmed during fiscal year 2028. Please tell us how important these projects are to you and to regional transportation.





INOL IMPORT... INO OPINION.

		110g.u.i. (111) 1,5pu.i.						
	VERY IMPORTANT.	IMPORTANT.	SOMEWHAT IMPORTANT.	A LITTLE IMPORTANT.	NOT IMPORTANT.	NO OPINION.	TOTAL	WEIGHT AVERAC
Metro Bus is proposing to purchase maintenance tools and equipment. The estimated project cost is \$59,000 with \$47,200 coming from federal funding and \$11,800 coming from local funding sources.	0.00%	100.00%	0.00%	0.00%	0.00%	0.00%	2	
Metro Bus is proposing to purchase three replacement operations vehicles (NOT buses). The estimated project cost is \$135,000 with \$108,000 coming from federal funding and \$27,000 coming from local funding sources.	0.00%	50.00%	50.00%	0.00%	0.00%	0.00%	2	7
Metro Bus is proposing to purchase office equipment, IT, and communications projects. The estimated project cost is \$372,000 with \$297,000 coming from federal funding and \$74,400 coming from local funding sources.	0.00% 0	50.00%	0.00% 0	50.00%	0.00%	0.00%	2	;
Metro Bus is proposing to purchase bus shelters. The estimated project cost is \$25,000 with \$20,000 coming from federal	50.00%	50.00%	0.00%	0.00%	0.00%	0.00%	2	:

funding and \$5,000 coming from local funding sources.								
Metro Bus is proposing to complete some facility improvements. The estimated project cost is \$600,000 with \$480,000 coming from federal funding and \$120,000 coming from local funding sources.	0.00%	100.00%	0.00%	0.00%	0.00%	0.00%	2	
Metro Bus is proposing to purchase nine Class 400 Compressed Natural Gas (CNG) Dial-a-Ride buses. The estimated project cost is \$2,565,000 and will be funded entirely through local funding sources.	50.00%	50.00%	0.00%	0.00%	0.00%	0.00%	2	· ·

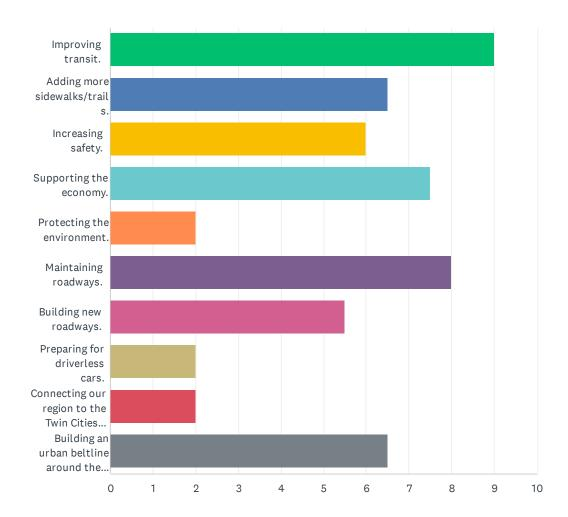
Q8 If there was sufficient funding for Metro Bus to add one project to be considered for future federal transportation funding opportunities, what project would you add?

Answered: 1 Skipped: 1

#	RESPONSES	DATE
1	Expanding bus routes. Transitioning to cleaner green energy.	8/19/2024 10:31 AM

Q9 In your opinion, please rank the transportation issues in order from 1 being the most important issue to 10 being the least important issue.





				•		•					
	1	2	3	4	5	6	7	8	9	10	TOTA
Improving transit.	50.00% 1	0.00%	50.00% 1	0.00%	0.00%	0.00%	0.00%	0.00%	0.00%	0.00%	
Adding more sidewalks/trails.	0.00%	50.00%	0.00%	0.00%	0.00%	0.00%	50.00%	0.00%	0.00%	0.00%	
Increasing safety.	0.00%	0.00%	0.00%	50.00%	0.00%	50.00%	0.00%	0.00%	0.00%	0.00%	
Supporting the economy.	0.00%	0.00%	50.00%	50.00%	0.00%	0.00%	0.00%	0.00%	0.00%	0.00%	
Protecting the environment.	0.00%	0.00%	0.00%	0.00%	0.00%	0.00%	0.00%	50.00%	0.00%	50.00%	
Maintaining roadways.	50.00%	0.00%	0.00%	0.00%	50.00%	0.00%	0.00%	0.00%	0.00%	0.00%	
Building new roadways.	0.00%	0.00%	0.00%	0.00%	50.00%	50.00%	0.00%	0.00%	0.00%	0.00%	
Preparing for driverless cars.	0.00%	0.00%	0.00%	0.00%	0.00%	0.00%	0.00%	50.00%	0.00%	50.00%	
Connecting our region to the Twin Cities Metro.	0.00%	0.00%	0.00%	0.00%	0.00%	0.00%	0.00%	0.00%	100.00%	0.00%	
Building an urban beltline around the Saint Cloud Metro.	0.00%	50.00%	0.00%	0.00%	0.00%	0.00%	50.00%	0.00%	0.00%	0.00%	

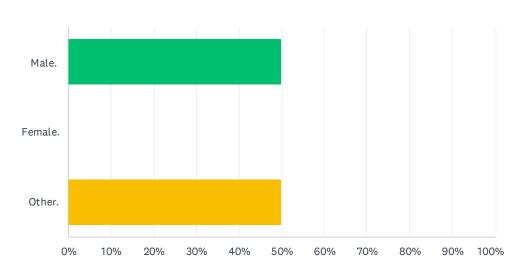
Q10 Do you have any other thoughts or comments about the draft TIP that you would like us to know?

Answered: 0 Skipped: 2

#	RESPONSES	DATE
	There are no responses.	

Q12 What is your gender?

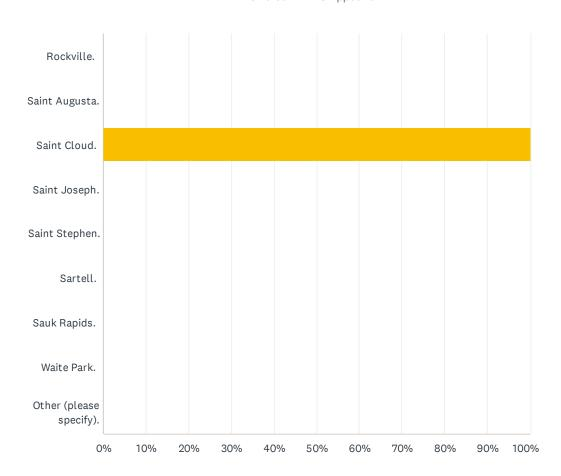
Answered: 2 Skipped: 0



ANSWER CHOICES	RESPONSES	
Male.	50.00%	1
Female.	0.00%	0
Other.	50.00%	1
TOTAL		2

Q13 In what city do you reside?

Answered: 2 Skipped: 0

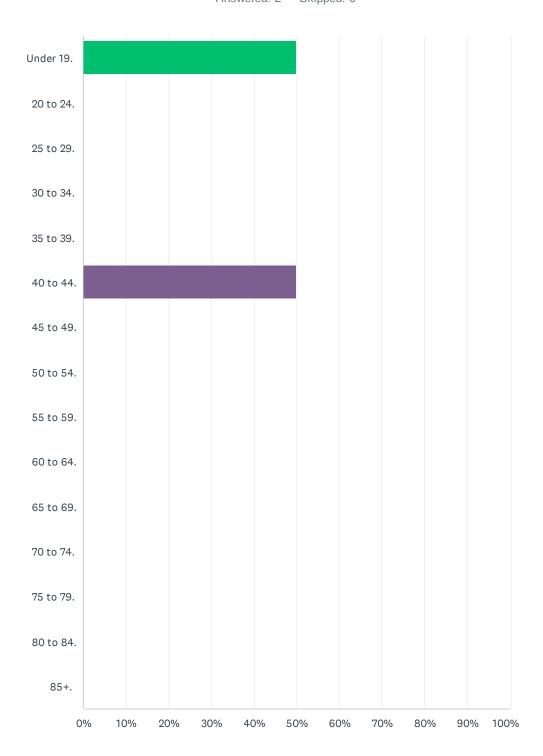


ANSWER CHOICES	RESPONSES	
Rockville.	0.00%	0
Saint Augusta.	0.00%	0
Saint Cloud.	100.00%	2
Saint Joseph.	0.00%	0
Saint Stephen.	0.00%	0
Sartell.	0.00%	0
Sauk Rapids.	0.00%	0
Waite Park.	0.00%	0
Other (please specify).	0.00%	0
TOTAL		2

#	OTHER (PLEASE SPECIFY).	DATE
	There are no responses.	

Q14 What is your age?

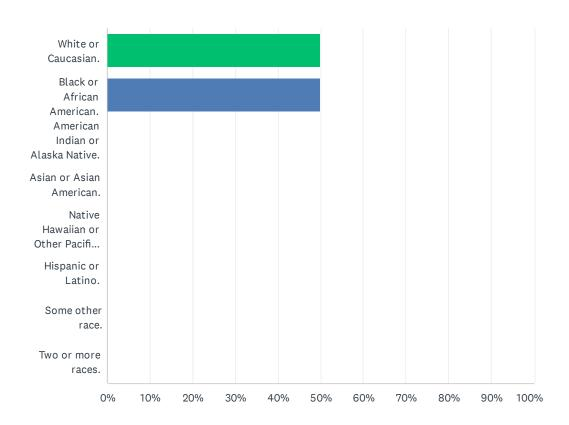
Answered: 2 Skipped: 0



ANSWER CHOICES	RESPONSES	
Under 19.	50.00%	1
20 to 24.	0.00%	0
25 to 29.	0.00%	0
30 to 34.	0.00%	0
35 to 39.	0.00%	0
40 to 44.	50.00%	1
45 to 49.	0.00%	0
50 to 54.	0.00%	0
55 to 59.	0.00%	0
60 to 64.	0.00%	0
65 to 69.	0.00%	0
70 to 74.	0.00%	0
75 to 79.	0.00%	0
80 to 84.	0.00%	0
85+.	0.00%	0
TOTAL		2

Q15 With what ethnicity do you most identify?

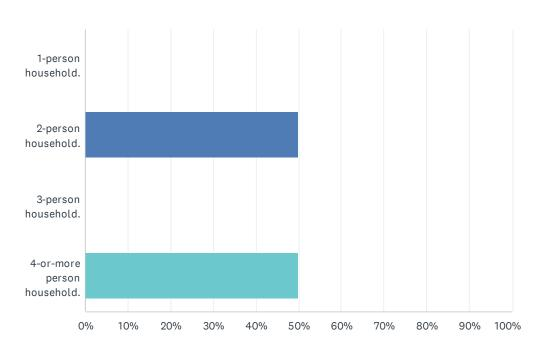
Answered: 2 Skipped: 0



White or Caucasian. 50.00% Black or African American. 50.00%	1 0
Black or African American. 50.00%	1
	0
American Indian or Alaska Native. 0.00%	U
Asian or Asian American. 0.00%	0
Native Hawaiian or Other Pacific Islander. 0.00%	0
Hispanic or Latino. 0.00%	0
Some other race. 0.00%	0
Two or more races.	0
TOTAL	2

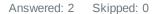
Q16 How many people live in your household?

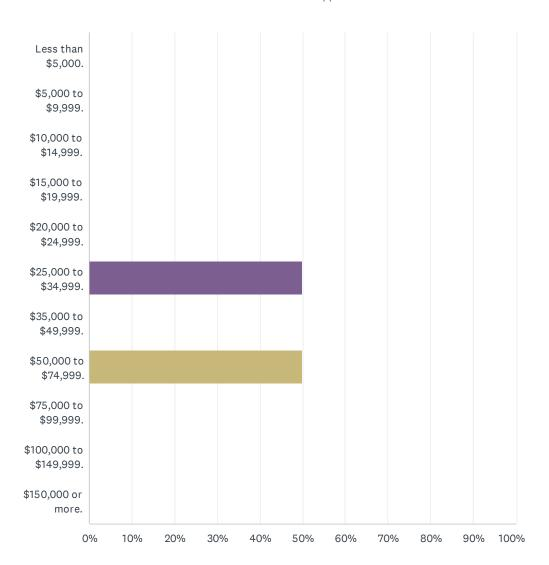




ANSWER CHOICES	RESPONSES	
1-person household.	0.00%	0
2-person household.	50.00%	1
3-person household.	0.00%	0
4-or-more person household.	50.00%	1
TOTAL		2

Q17 What was your total household income last year?

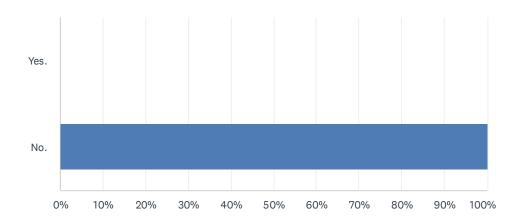




ANSWER CHOICES	RESPONSES	
Less than \$5,000.	0.00%	0
\$5,000 to \$9,999.	0.00%	0
\$10,000 to \$14,999.	0.00%	0
\$15,000 to \$19,999.	0.00%	0
\$20,000 to \$24,999.	0.00%	0
\$25,000 to \$34,999.	50.00%	1
\$35,000 to \$49,999.	0.00%	0
\$50,000 to \$74,999.	50.00%	1
\$75,000 to \$99,999.	0.00%	0
\$100,000 to \$149,999.	0.00%	0
\$150,000 or more.	0.00%	0
TOTAL		2

Q18 Do you have a physical disability?


Answered: 2 Skipped: 0



ANSWER CHOICES	RESPONSES	
Yes.	0.00%	0
No.	100.00%	2
TOTAL		2

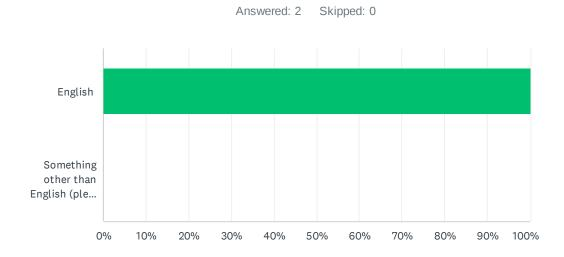
Q19 Where were you born?

Answered: 2 Skipped: 0



ANSWER CHOICES	RESPONSES	
In the United States.	100.00%	2
Outside the United States.	0.00%	0
TOTAL		2

Q20 What is the primary language spoken in your home?



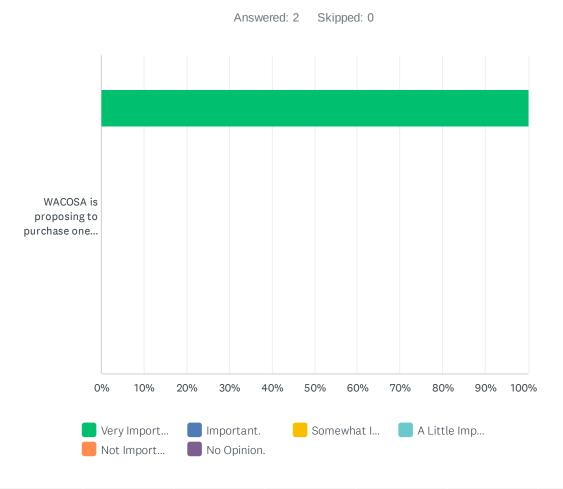
ANSWER C	CHOICES	RESPONSES	
English		100.00%	2
Something	other than English (please specify).	0.00%	0
TOTAL			2
#	SOMETHING OTHER THAN ENGLISH (PLEASE SPECIFY).	DATE	
	There are no responses.		

Minnesota Department of Transportation

(No Responses)

WACOSA

Q1 WACOSA has one project programmed to receive federal funding during the time period of fiscal years 2025 through 2028. Please tell us how important this project is to you and to regional transportation.



	VERY IMPORTANT.	IMPORTANT.	SOMEWHAT IMPORTANT.	A LITTLE IMPORTANT.	NOT IMPORTANT.	NO OPINION.	TOTAL
WACOSA is proposing to purchase one replacement Class 400 bus during the calendar year 2025. The estimated project cost is \$197,200 with \$157,760 coming from federal funding and \$39,440 coming from local funding sources.	100.00%	0.00%	0.00%	0.00%	0.00%	0.00%	2

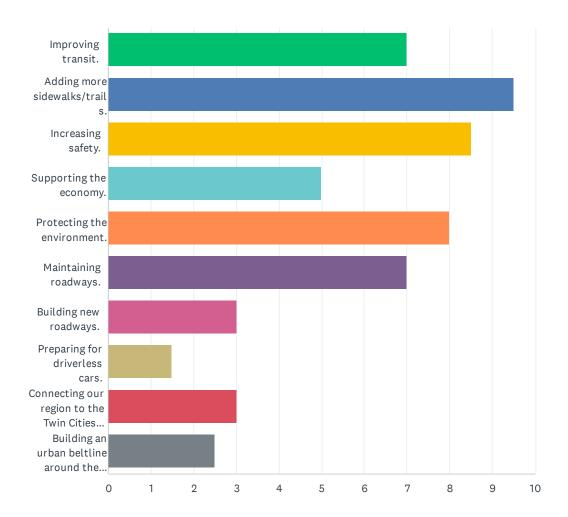
Q2 If there was sufficient funding for WACOSA to add one project to be considered for future federal transportation funding opportunities, what project would you add?

Answered: 1 Skipped: 1

#	RESPONSES	DATE
1	Additional vehicles as needed to transport WACOSA participant/clients.	7/20/2024 9:28 PM

Q3 In your opinion, please rank the transportation issues in order from 1 being the most important issue to 10 being the least important issue.





	1	2	3	4	5	6	7	8	9	10	TOT
Improving transit.	0.00%	0.00%	50.00% 1	0.00%	50.00% 1	0.00%	0.00%	0.00%	0.00%	0.00%	
Adding more sidewalks/trails.	50.00% 1	50.00%	0.00%	0.00%	0.00%	0.00%	0.00%	0.00%	0.00%	0.00%	
Increasing safety.	50.00%	0.00%	0.00%	50.00%	0.00%	0.00%	0.00%	0.00%	0.00%	0.00%	
Supporting the economy.	0.00%	0.00%	0.00%	0.00%	0.00%	100.00%	0.00%	0.00%	0.00%	0.00%	
Protecting the environment.	0.00%	50.00%	0.00%	50.00%	0.00%	0.00%	0.00%	0.00%	0.00%	0.00%	
Maintaining roadways.	0.00%	0.00%	50.00%	0.00%	50.00%	0.00%	0.00%	0.00%	0.00%	0.00%	
Building new roadways.	0.00%	0.00%	0.00%	0.00%	0.00%	0.00%	0.00%	100.00%	0.00%	0.00%	
Preparing for driverless cars.	0.00%	0.00%	0.00%	0.00%	0.00%	0.00%	0.00%	0.00%	50.00% 1	50.00%	
Connecting our region to the Twin Cities Metro.	0.00%	0.00%	0.00%	0.00%	0.00%	0.00%	50.00%	0.00%	50.00%	0.00%	
Building an urban beltline around the Saint Cloud Metro.	0.00%	0.00%	0.00%	0.00%	0.00%	0.00%	50.00%	0.00%	0.00%	50.00%	

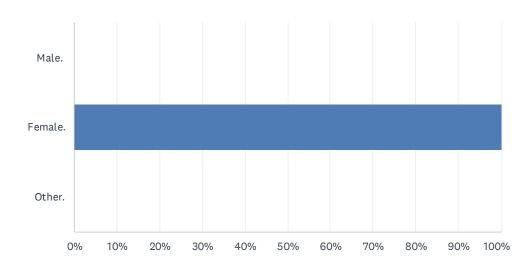
Q4 Do you have any other thoughts or comments about the draft TIP that you would like us to know?

Answered: 0 Skipped: 2

#	RESPONSES	DATE
	There are no responses.	

Q6 What is your gender?


Answered: 1 Skipped: 1



ANSWER CHOICES	RESPONSES	
Male.	0.00%	0
Female.	100.00%	1
Other.	0.00%	0
TOTAL		1

Q7 In what city do you reside?

Answered: 1 Skipped: 1

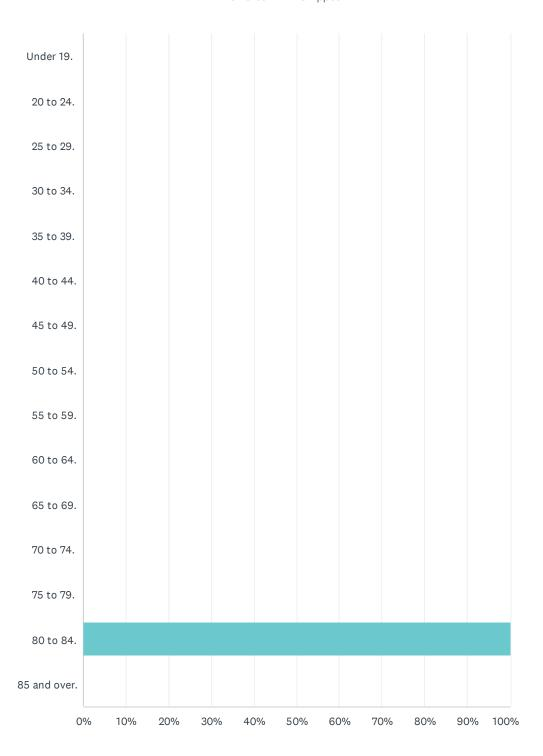


ANSWER CHOICES	RESPONSES	
Rockville.	0.00%	0
Saint Augusta.	0.00%	0
Saint Cloud.	100.00%	1
Saint Joseph.	0.00%	0
Saint Stephen.	0.00%	0
Sartell.	0.00%	0
Sauk Rapids.	0.00%	0
Waite Park.	0.00%	0
Other (please specify).	0.00%	0
TOTAL		1

#	OTHER (PLEASE SPECIFY).	DATE
	There are no responses.	

Q8 What is your age?

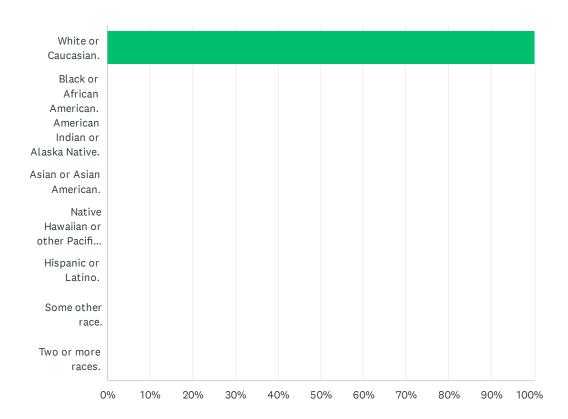
Answered: 1 Skipped: 1



ANSWER CHOICES	RESPONSES	
Under 19.	0.00%	0
20 to 24.	0.00%	0
25 to 29.	0.00%	0
30 to 34.	0.00%	0
35 to 39.	0.00%	0
40 to 44.	0.00%	0
45 to 49.	0.00%	0
50 to 54.	0.00%	0
55 to 59.	0.00%	0
60 to 64.	0.00%	0
65 to 69.	0.00%	0
70 to 74.	0.00%	0
75 to 79.	0.00%	0
80 to 84.	100.00%	1
85 and over.	0.00%	0
TOTAL		1

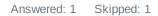
Q9 With what ethnicity do you most identify?

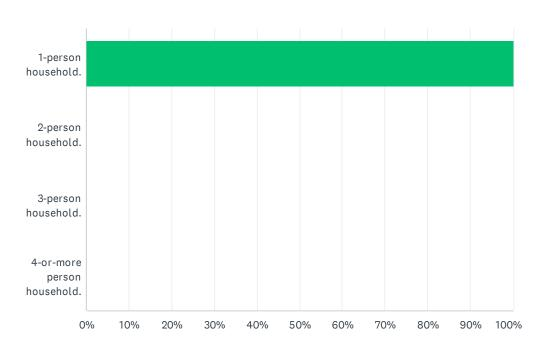
Answered: 1 Skipped: 1



ANSWER CHOICES	RESPONSES	
White or Caucasian.	100.00%	1
Black or African American.	0.00%	0
American Indian or Alaska Native.	0.00%	0
Asian or Asian American.	0.00%	0
Native Hawaiian or other Pacific Islander.	0.00%	0
Hispanic or Latino.	0.00%	0
Some other race.	0.00%	0
Two or more races.	0.00%	0
TOTAL		1

Q10 How many people live in your household?

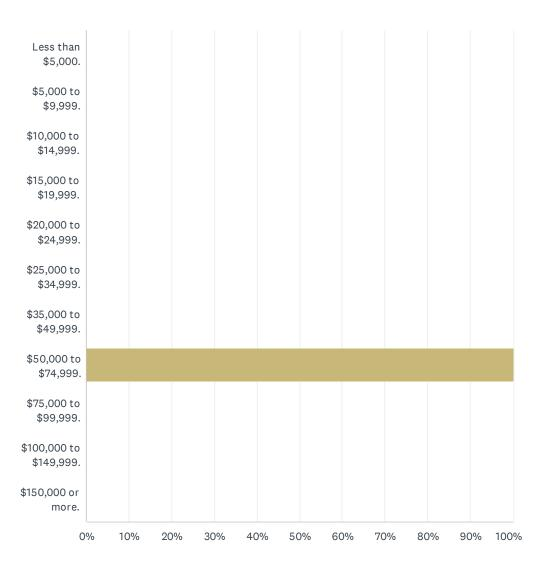




ANSWER CHOICES	RESPONSES	
1-person household.	100.00%	1
2-person household.	0.00%	0
3-person household.	0.00%	0
4-or-more person household.	0.00%	0
TOTAL		1

Q11 What was your total household income last year?

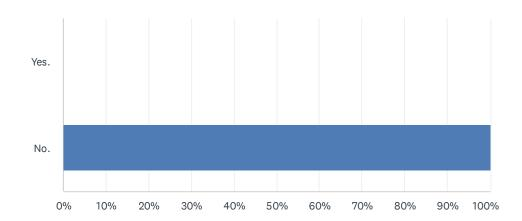




ANSWER CHOICES	RESPONSES	
Less than \$5,000.	0.00%	0
\$5,000 to \$9,999.	0.00%	0
\$10,000 to \$14,999.	0.00%	0
\$15,000 to \$19,999.	0.00%	0
\$20,000 to \$24,999.	0.00%	0
\$25,000 to \$34,999.	0.00%	0
\$35,000 to \$49,999.	0.00%	0
\$50,000 to \$74,999.	100.00%	1
\$75,000 to \$99,999.	0.00%	0
\$100,000 to \$149,999.	0.00%	0
\$150,000 or more.	0.00%	0
TOTAL		1

Q12 Do you have a physical disability?


Answered: 1 Skipped: 1



ANSWER CHOICES	RESPONSES	
Yes.	0.00%	0
No.	100.00%	1
TOTAL		1

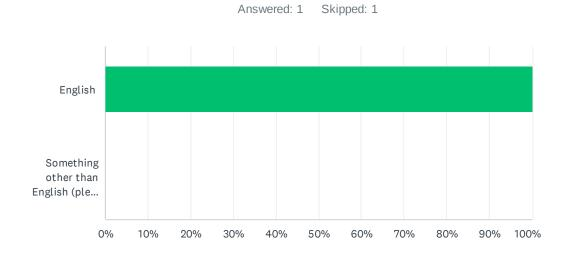
Q13 Where were you born?





ANSWER CHOICES	RESPONSES	
In the United States.	100.00%	1
Outside the United States.	0.00%	0
TOTAL		1

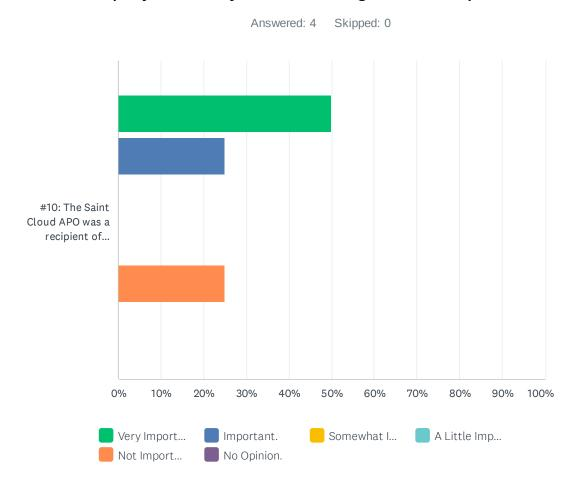
Q14 What is the primary language spoken in your home?



ANSWER C	HOICES	RESPONSES	
English		100.00%	1
Something	other than English (please specify).	0.00%	0
TOTAL			1
#	SOMETHING OTHER THAN ENGLISH (PLEASE SPECIFY).	DATE	
	There are no responses.		

Saint Cloud APO

Q1 The Saint Cloud APO has one project programmed to receive federal funding during the time period of fiscal years 2025 through 2028. Please reference the above map for the next question and tell us how important this project is to you and to regional transportation.



1.03.4.11 (111) 4.554.11							
	VERY IMPORTANT.	IMPORTANT.	SOMEWHAT IMPORTANT.	A LITTLE IMPORTANT.	NOT IMPORTANT.	NO OPINION.	TOTAL
#10: The Saint Cloud APO was a recipient of Congressionally Directed Spending (CDS) funds (formerly known as federal earmark funding) to lead the effort in completing the environmental process for the proposed Mississippi River bridge crossing corridor from the intersection of 33rd Street S and CSAH 75 to US 10. The estimated project cost is \$1,000,000 with \$800,000 coming from CDS funds, \$100,000 to be assessed to the City of Saint Cloud, and the remaining \$100,000 to be drawn from the APO's reserves to be replenished through the increase of dues to member jurisdictions over a 10-year period.	50.00%	25.00%	0.00%	0.00%	25.00%	0.00%	4

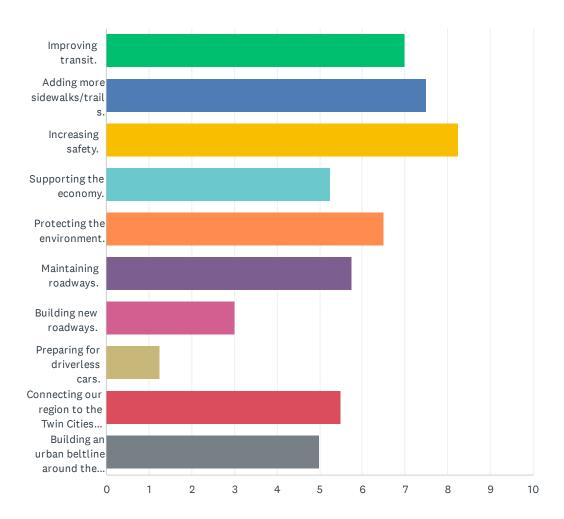
Q2 If there was sufficient funding for the Saint Cloud APO to add one project to be considered for future federal transportation funding opportunities, what project would you add?

Answered: 3 Skipped: 1

#	RESPONSES	DATE
1	Walkability improvements.	8/19/2024 10:09 AM
2	Rail transit in St. Cloud area	8/9/2024 1:11 PM
3	A bridge farther south, such as Opportunity Drive instead of 33rd st.	7/20/2024 9:41 PM

Q3 In your opinion, please rank the transportation issues in order from 1 being the most important issue to 10 being the least important issue.





	1	2	3	4	5	6	7	8	9	10	TOTAL
Improving transit.	25.00% 1	25.00% 1	0.00%	0.00%	0.00%	25.00% 1	25.00% 1	0.00%	0.00%	0.00%	4
Adding more sidewalks/trails.	50.00%	0.00%	0.00%	0.00%	25.00% 1	0.00%	25.00% 1	0.00%	0.00%	0.00%	4
Increasing safety.	25.00% 1	0.00%	50.00%	25.00% 1	0.00%	0.00%	0.00%	0.00%	0.00%	0.00%	4
Supporting the economy.	0.00%	0.00%	25.00% 1	0.00%	25.00% 1	0.00%	25.00% 1	25.00% 1	0.00%	0.00%	4
Protecting the environment.	0.00%	25.00% 1	25.00% 1	0.00%	25.00% 1	0.00%	0.00%	25.00% 1	0.00%	0.00%	4
Maintaining roadways.	0.00%	0.00%	0.00%	25.00% 1	25.00% 1	50.00%	0.00%	0.00%	0.00%	0.00%	4
Building new roadways.	0.00%	0.00%	0.00%	0.00%	0.00%	25.00% 1	0.00%	25.00% 1	50.00%	0.00%	4
Preparing for driverless cars.	0.00%	0.00%	0.00%	0.00%	0.00%	0.00%	0.00%	0.00%	25.00% 1	75.00% 3	4
Connecting our region to the Twin Cities Metro.	0.00%	25.00% 1	0.00%	25.00% 1	0.00%	0.00%	25.00%	0.00%	25.00% 1	0.00%	4
Building an urban beltline around the Saint Cloud Metro.	0.00%	25.00% 1	0.00%	25.00% 1	0.00%	0.00%	0.00%	25.00% 1	0.00%	25.00%	4

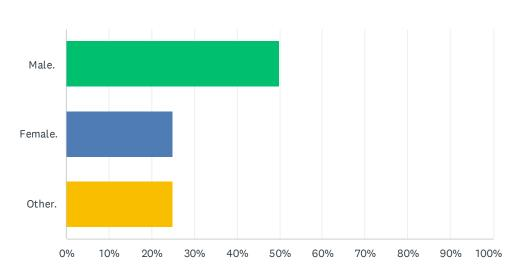
Q4 Do you have any other thoughts or comments about the draft TIP that you would like us to know?

Answered: 2 Skipped: 2

#	RESPONSES	DATE
1	I hope the bridge project includes pedestrian and bike infrastructure and not just lanes for cars.	8/9/2024 1:11 PM
2	No to 33rd Ave Bridge.	7/20/2024 9:41 PM

Q6 What is your gender?

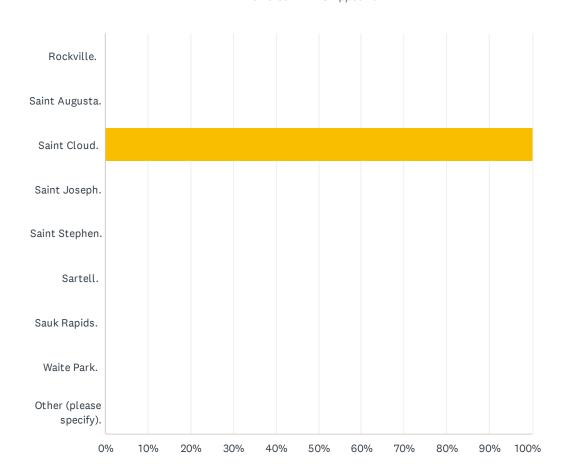




ANSWER CHOICES	RESPONSES	
Male.	50.00%	2
Female.	25.00%	1
Other.	25.00%	1
TOTAL		4

Q7 In what city do you reside?



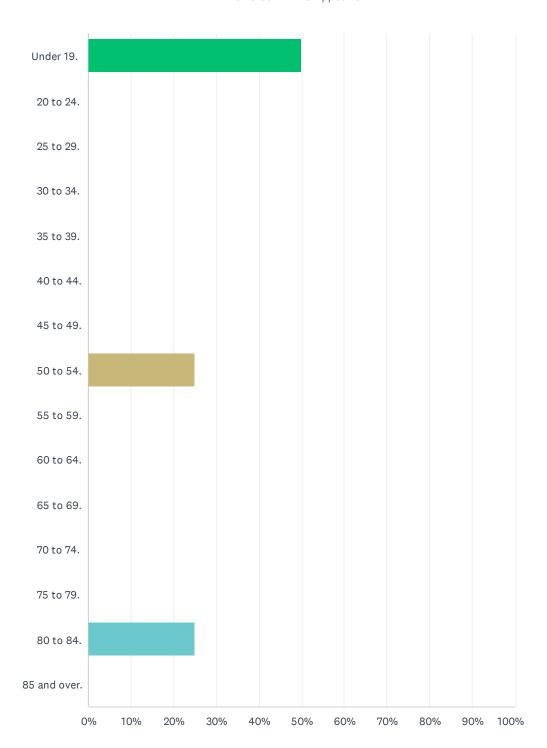


ANSWER CHOICES	RESPONSES	
Rockville.	0.00%	0
Saint Augusta.	0.00%	0
Saint Cloud.	100.00%	4
Saint Joseph.	0.00%	0
Saint Stephen.	0.00%	0
Sartell.	0.00%	0
Sauk Rapids.	0.00%	0
Waite Park.	0.00%	0
Other (please specify).	0.00%	0
TOTAL		4

#	OTHER (PLEASE SPECIFY).	DATE
	There are no responses.	

Q8 What is your age?

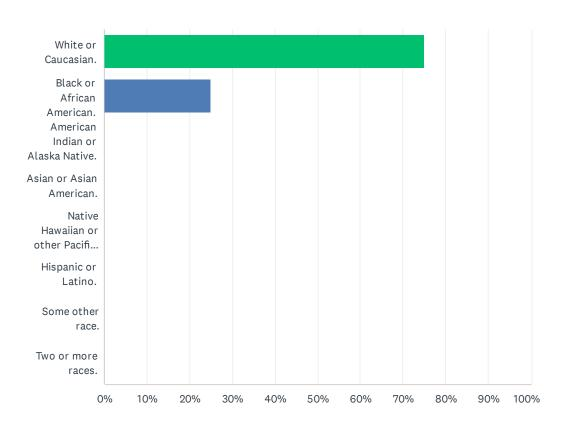
Answered: 4 Skipped: 0



ANSWER CHOICES	RESPONSES	
Under 19.	50.00%	2
20 to 24.	0.00%	0
25 to 29.	0.00%	0
30 to 34.	0.00%	0
35 to 39.	0.00%	0
40 to 44.	0.00%	0
45 to 49.	0.00%	0
50 to 54.	25.00%	1
55 to 59.	0.00%	0
60 to 64.	0.00%	0
65 to 69.	0.00%	0
70 to 74.	0.00%	0
75 to 79.	0.00%	0
80 to 84.	25.00%	1
85 and over.	0.00%	0
TOTAL		4

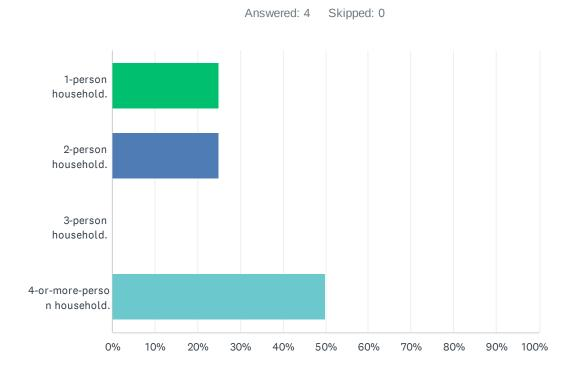
Q9 With what ethnicity do you most identify?

Answered: 4 Skipped: 0



ANSWER CHOICES	RESPONSES	
White or Caucasian.	75.00%	3
Black or African American.	25.00%	1
American Indian or Alaska Native.	0.00%	0
Asian or Asian American.	0.00%	0
Native Hawaiian or other Pacific Islander.	0.00%	0
Hispanic or Latino.	0.00%	0
Some other race.	0.00%	0
Two or more races.	0.00%	0
TOTAL		4

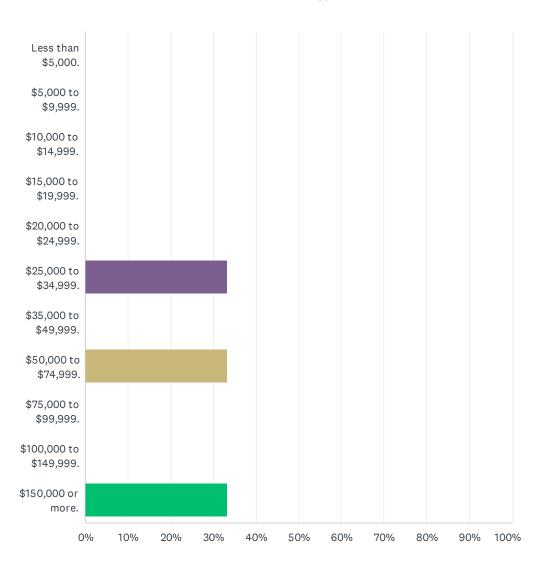
Q10 How many people live in your household?



ANSWER CHOICES	RESPONSES	
1-person household.	25.00%	1
2-person household.	25.00%	1
3-person household.	0.00%	0
4-or-more-person household.	50.00%	2
TOTAL		4

Q11 What was your total household income last year?

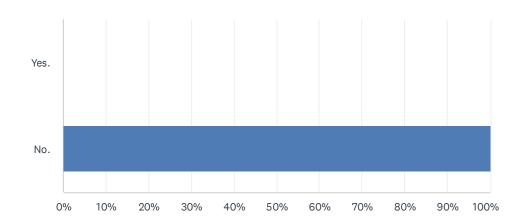




ANSWER CHOICES	RESPONSES	
Less than \$5,000.	0.00%	0
\$5,000 to \$9,999.	0.00%	0
\$10,000 to \$14,999.	0.00%	0
\$15,000 to \$19,999.	0.00%	0
\$20,000 to \$24,999.	0.00%	0
\$25,000 to \$34,999.	33.33%	1
\$35,000 to \$49,999.	0.00%	0
\$50,000 to \$74,999.	33.33%	1
\$75,000 to \$99,999.	0.00%	0
\$100,000 to \$149,999.	0.00%	0
\$150,000 or more.	33.33%	1
TOTAL		3

Q12 Do you have a physical disability?

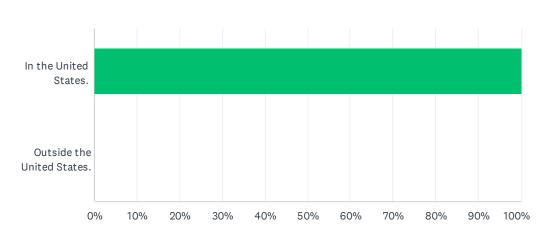




ANSWER CHOICES	RESPONSES	
Yes.	0.00%	0
No.	100.00%	4
TOTAL		4

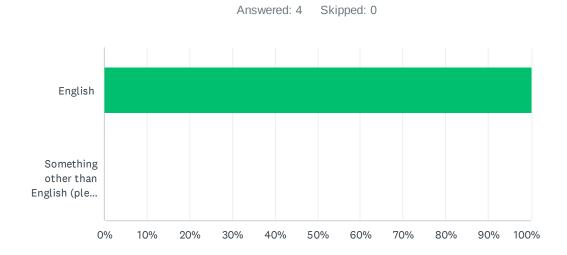
Q13 Where were you born?





ANSWER CHOICES	RESPONSES	
In the United States.	100.00%	4
Outside the United States.	0.00%	0
TOTAL		4

Q14 What is the primary language spoken in your home?



ANSWER C	HOICES	RESPONSES	
English		100.00%	4
Something other than English (please specify).		0.00%	0
TOTAL			4
#	SOMETHING OTHER THAN ENGLISH (PLEASE SPECIFY).	DATE	
	There are no responses.		

Full 2025-2028 TIP

(No Responses)