Census OnTheMap

Home Destination Report - Work Selection Area to Home Counties All Jobs for All Workers in 2019

Created by the U.S. Census Bureau's OnTheMap https://onthemap.ces.census.gov on 07/01/2022

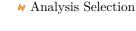
Counts of All Jobs from Work Selection Area to Home Counties in 2019

Carlton Wadena Cass Aitkin **Crow Wing** 23 Pine 371 Todd 35 10 Kanabec Mille Lacs Burne 5 Benton 15 Pope Isanti 🕨 169 Stearns Chisago Pol Sherburne 8 Anoka 35W 101 Wright [10] andive ashington 50 km eker Brooklyn, Park 64 20 mi Minneapolis 355

All Workers

Job Count

- **39,601**
- 13,020
- **5**,663
- 2,967
- 2,834
- 2,407
- 998
- 958
- 914
- 877

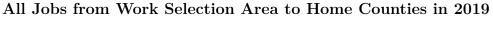


Selection Areas

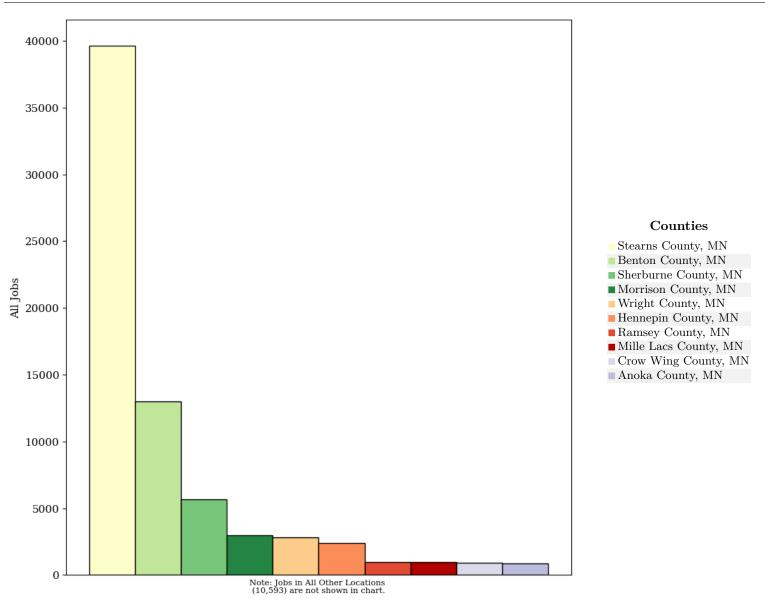
Map Legend







All Workers



All Jobs from Work Selection Area to Home Counties in 2019

All Workers

| | 2019 | |
|-----------------------------------|------------|-------|
| Counties as Home Destination Area | Count | Share |
| All Counties | 80,832 | 100.0 |
| Stearns County, MN | 39,601 | 49.0 |
| Benton County, MN | 13,020 | 16.1 |
| Sherburne County, MN | $5,\!663$ | 7.0 |
| Morrison County, MN | 2,967 | 3.7 |
| Wright County, MN | 2,834 | 3.5 |
| Hennepin County, MN | 2,407 | 3.0 |
| Ramsey County, MN | 998 | 1.2 |
| Mille Lacs County, MN | 958 | 1.2 |
| Crow Wing County, MN | 914 | 1.1 |
| Anoka County, MN | 877 | 1.1 |
| All Other Locations | $10,\!593$ | 13.1 |



Analysis Settings

| Analysis Type | Destination |
|--------------------------|--|
| Destination Type | Counties |
| Selection area as | Work |
| Year(s) | 2019 |
| Job Type | All Jobs |
| Selection Area | Selection Area Shape from C:_Boundry.shp |
| Selected Census Blocks | 4,052 |
| Analysis Generation Date | 07/01/2022 16:43 - On The Map 6.8.1 |
| Code Revision | ${\it f9358819d46a60bb89052036516a1c8fe8bbbeac}$ |
| LODES Data Version | 20211018_1647 |

Data Sources

Source: U.S. Census Bureau, OnTheMap Application and LEHD Origin-Destination Employment Statistics (Beginning of Quarter Employment, 2nd Quarter of 2002-2019).

Notes

1. Race, Ethnicity, Educational Attainment, and Sex statistics are beta release results and are not available before 2009.

2. Educational Attainment is only produced for workers aged 30 and over.

3. Firm Age and Firm Size statistics are beta release results for All Private jobs and are not available before 2011.

