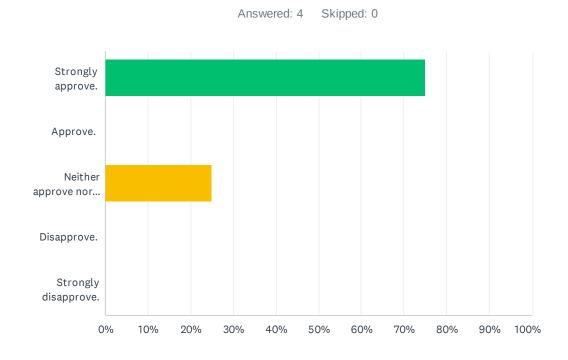
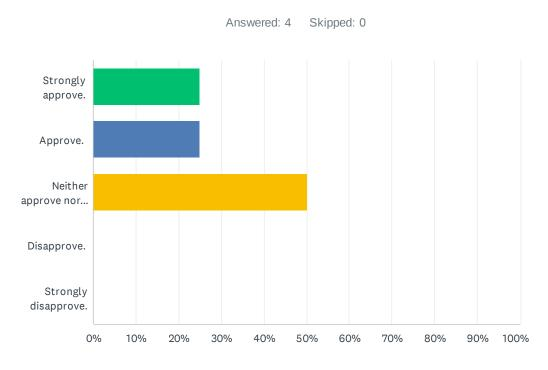
Q1 Due to an increase in funding due to the Infrastructure Investment and Jobs Act (IIJA), additional Transportation Alternatives (TA) funding -- the program that provided Federal funding assistance for this project -- was made available. Rather than having the city wait for reimbursement in 2025, the Central Minnesota Area Transportation Partnership (ATP-3) is recommending MOVING the Federal funding to fiscal year 2023. Thus, this project will be fully funded in 2023. No changes to the estimated project cost of \$458,740 is anticipated at this time. How do you feel about this proposed change?



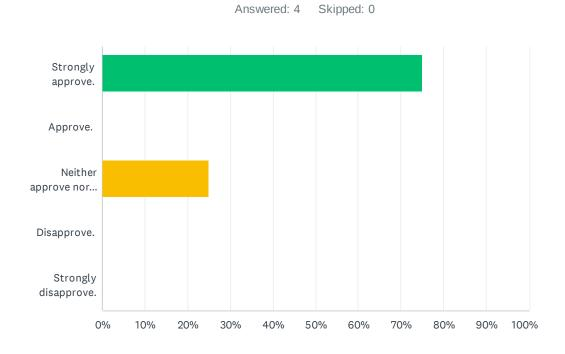
ANSWER (	CHOICES	RESPONSES		
Strongly ap	prove.	75.00%		3
Approve.		0.00%		0
Neither app	rove nor disapprove.	25.00%		1
Disapprove		0.00%		0
Strongly dis	approve.	0.00%		0
TOTAL				4
#	IF YOU HAVE SPECIFIC COMMENTS, YOU MAY TYPE THEM IN BELOW.		DATE	
	There are no responses.			

Q2 Saint Cloud Metro Bus is currently has a \$4 million project programmed into the FY 2023-2026 TIP for its western transit center. Of that, \$2 million is funded with state bonding funding, \$1.2 million is funded with state funding, and \$800,000 is funded with local funding. Per discussions with MnDOT's Office of Transit and Active Transportation (OTAT), the state is requesting to SWAP Federal funding for state funding for this project. This will result in the \$1.2 million coming from Federal rather than state funding. The estimated project cost is not anticipated to change at this time. How do you feel about this proposed change?



ANSWER O	CHOICES	RESPONSES		
Strongly ap	prove.	25.00%		1
Approve.		25.00%		1
Neither app	rove nor disapprove.	50.00%		2
Disapprove		0.00%		0
Strongly dis	approve.	0.00%		0
TOTAL				4
#	IF YOU HAVE SPECIFIC COMMENTS, YOU MAY TYPE THEM IN BELOW.		DATE	
	There are no responses.			

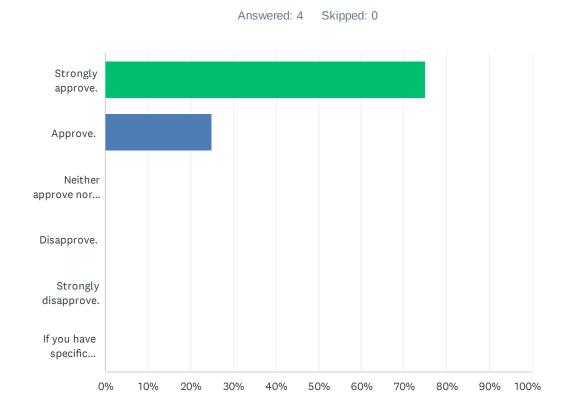
Q3 Due to the influx in Transportation Alternatives (TA) funding -- the program that provided federal funding for this project -- Stearns County is hoping to receive an ADDITIONAL \$135,090 in Federal funding to complete this project. This action was recommended by the Central Minnesota Area Transportation Partnership (ATP-3) to: 1) spend the remaining FY 2023 funds available to the ATP-3 and 2) to get Stearns County closer to the ideal 80/20 split (80% Federal funding / 20% local funding). This will INCREASE the amount of Federal funding from \$427,106 to \$562,196 and DECREASE the amount of local funding from \$797,894 to \$662,804. How do you feel about this proposed change?



**ANSWER CHOICES RESPONSES** 75.00% 3 Strongly approve. 0.00% 0 Approve. 25.00% 1 Neither approve nor disapprove. 0.00% 0 Disapprove. 0.00% 0 Strongly disapprove. TOTAL 4

#	IF YOU HAVE SPECIFIC COMMENTS, YOU MAY TYPE THEM IN BELOW.	DATE
	There are no responses.	

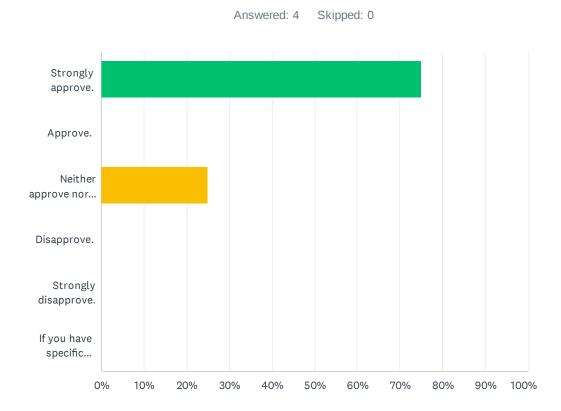
Q4 Due to the Infrastructure Investment and Jobs Act (IIJA), additional Federal funding has been made available in fiscal years 2023-2026. In order to spend down those additional funds within this time frame, the Central Minnesota Area Transportation Partnership (ATP-3) has recommended MOVING UP the advance construction payback for this project from FY 2026 to both FY 2024 and FY 2025. Essentially Stearns County will be receiving their Federal reimbursement earlier than FY 2026. No changes in the overall project cost for this \$5 million project are anticipated. How do you feel about this proposed change?



ANSWER CHOICES	RESPONSES	
Strongly approve.	75.00%	3
Approve.	25.00%	1
Neither approve nor disapprove.	0.00%	0
Disapprove.	0.00%	0
Strongly disapprove.	0.00%	0
If you have specific comments, you may type them in below.	0.00%	0
TOTAL		4

#	IF YOU HAVE SPECIFIC COMMENTS, YOU MAY TYPE THEM IN BELOW.	DATE
	There are no responses.	

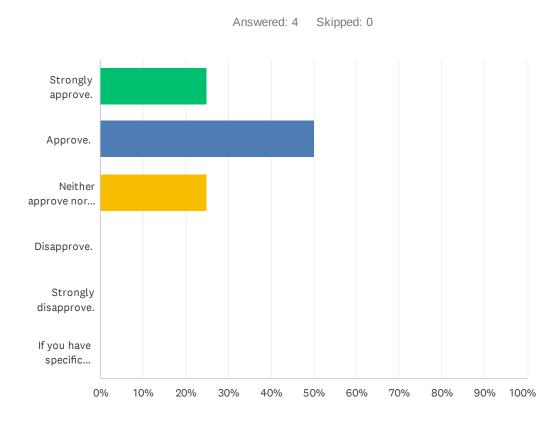
Q5 Due to an increase in funding as a result of the Infrastructure Investment and Jobs Act (IIJA), Stearns County is requesting the advance construction payback for this project be adjusted. Instead of having Federal funding paid back in both 2023 (\$520,000) and 2024 (\$292,270), the Central Minnesota Area Transportation Partnership (ATP-3) is proposing to have all the Federal funding MOVED UP to FY 2023 (\$812,270). This means Stearns County would not have to wait until 2024 to receive its final reimbursement. No changes to the estimated project cost of \$,1813,000 are anticipated at this time. How do you feel about this proposed change?



**ANSWER CHOICES RESPONSES** 3 75.00% Strongly approve. 0.00% 0 Approve. 25.00% 1 Neither approve nor disapprove. 0.00% 0 Disapprove. 0.00% 0 Strongly disapprove. 0.00% 0 If you have specific comments, you may type them in below. TOTAL 4

#	IF YOU HAVE SPECIFIC COMMENTS, YOU MAY TYPE THEM IN BELOW.	DATE
	There are no responses.	

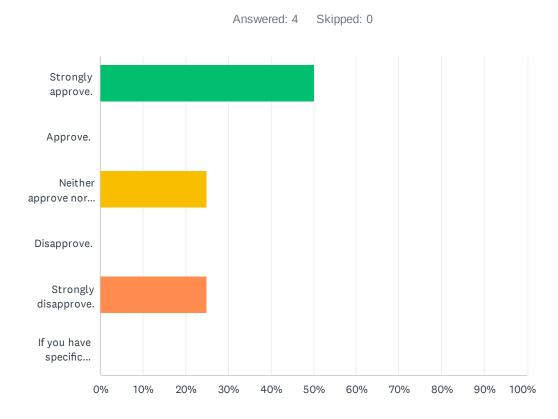
Q6 Stearns County was the recipient of \$1,250,000 in Congressionally Directed Spending to be used to reconstruct the roundabout at County Road 120 and CSAH 1 as well as doing a mill and overlay of County Road 120 from MN 15 to CSAH 1. In order to utilize this funding -- to be awarded in FY 2024 -- Stearns County will need to ADD this project to the TIP. Stearns County will be providing a local match of \$750,000 for this project, bringing the estimated project cost to \$2,000,000. How do you feel about this proposed change?



ANSWER CHOICES		RESPONSES	
Strongly approve.		25.00%	1
Approve.		50.00%	2
Neither approve nor disapprove.		25.00%	1
Disapprove.		0.00%	0
Strongly disa	approve.	0.00%	0
If you have specific comments, you may type them in below.		0.00%	0
TOTAL			4
#	IF YOU HAVE SPECIFIC COMMENTS, YOU MAY TYPE THEM IN BELOW.	DATE	

There are no responses.

Q7 The City of Saint Cloud is proposing to ADD a project to the APO's TIP. The City of Saint Cloud is proposing to install five electric vehicle charging stations in FY 2024 at the following locations: Eastman Park; YMCA; Great River Regional Library; City Hall; Stearns County History Museum. This project is slated to be funded using the newly created Carbon Reduction Program (CRP) developed as a result of the Infrastructure Investment and Jobs Act (IIJA). The estimated project cost is \$250,000 with \$200,000 coming from Federal funding and \$50,000 coming from local funding sources. How do you feel about this proposed change?

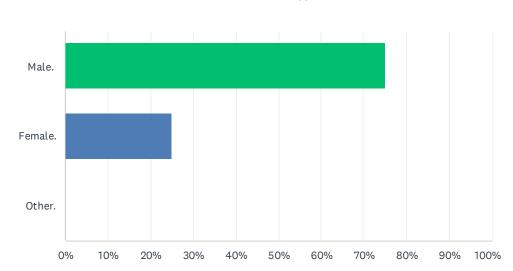


**ANSWER CHOICES RESPONSES** 2 50.00% Strongly approve. 0.00% 0 Approve. 25.00% 1 Neither approve nor disapprove. 0.00% 0 Disapprove. 25.00% 1 Strongly disapprove. 0.00% 0 If you have specific comments, you may type them in below. TOTAL 4

#	IF YOU HAVE SPECIFIC COMMENTS, YOU MAY TYPE THEM IN BELOW.	DATE
	There are no responses.	

# Q9 What is your gender?

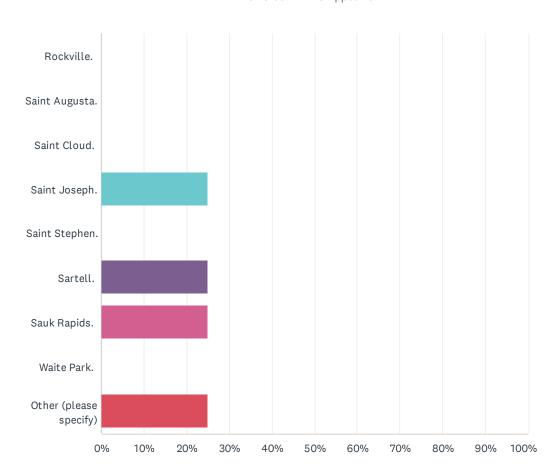




ANSWER CHOICES	RESPONSES	
Male.	75.00%	3
Female.	25.00%	1
Other.	0.00%	0
TOTAL		4

# Q10 In what city do you reside?

Answered: 4 Skipped: 0

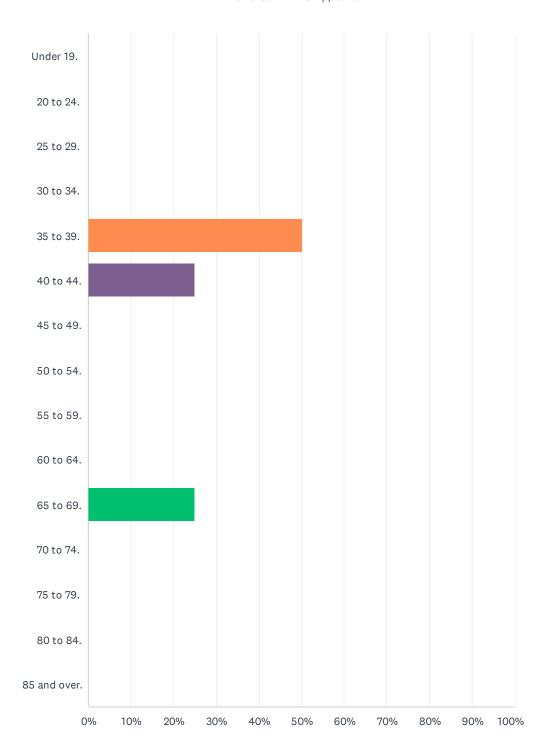


ANSWER CHOICES	RESPONSES	
Rockville.	0.00%	0
Saint Augusta.	0.00%	0
Saint Cloud.	0.00%	0
Saint Joseph.	25.00%	1
Saint Stephen.	0.00%	0
Sartell.	25.00%	1
Sauk Rapids.	25.00%	1
Waite Park.	0.00%	0
Other (please specify)	25.00%	1
TOTAL		4

1 Grand Rapids 2/15/2023 5:48 AM	#	OTHER (PLEASE SPECIFY)	DATE
	1	Grand Rapids	2/15/2023 5:48 AM

### Q11 What is your age?

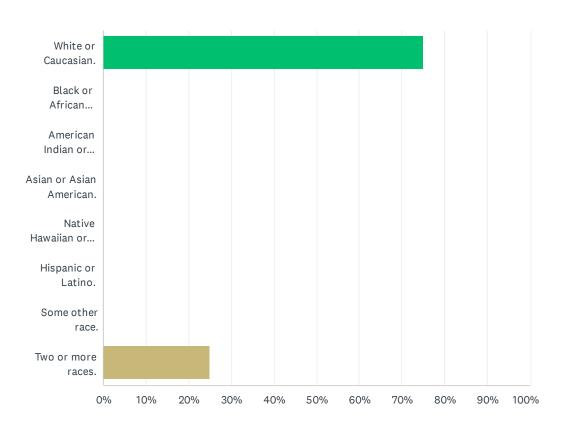
Answered: 4 Skipped: 0



ANSWER CHOICES	RESPONSES	
Under 19.	0.00%	0
20 to 24.	0.00%	0
25 to 29.	0.00%	0
30 to 34.	0.00%	0
35 to 39.	50.00%	2
40 to 44.	25.00%	1
45 to 49.	0.00%	0
50 to 54.	0.00%	0
55 to 59.	0.00%	0
60 to 64.	0.00%	0
65 to 69.	25.00%	1
70 to 74.	0.00%	0
75 to 79.	0.00%	0
80 to 84.	0.00%	0
85 and over.	0.00%	0
TOTAL		4

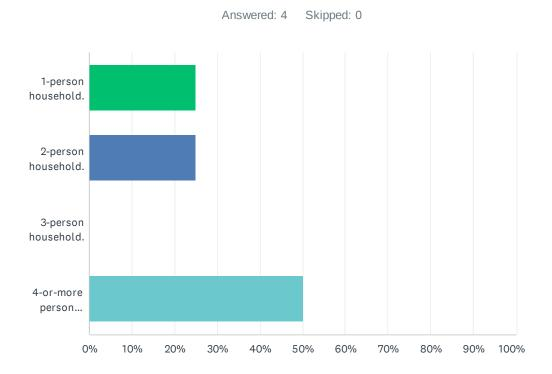
# Q12 With what ethnicity do you most identify?

Answered: 4 Skipped: 0



ANSWER CHOICES	RESPONSES	
White or Caucasian.	75.00%	3
Black or African American.	0.00%	0
American Indian or Alaska Native.	0.00%	0
Asian or Asian American.	0.00%	0
Native Hawaiian or other Pacific Islander.	0.00%	0
Hispanic or Latino.	0.00%	0
Some other race.	0.00%	0
Two or more races.	25.00%	1
TOTAL		4

# Q13 How many people live in your household?



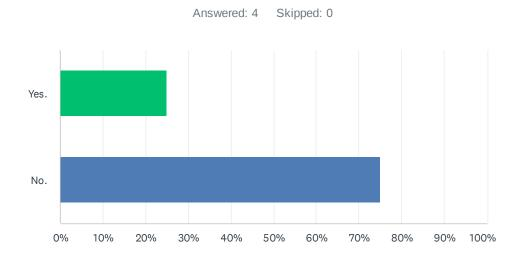
ANSWER CHOICES	RESPONSES	
1-person household.	25.00%	1
2-person household.	25.00%	1
3-person household.	0.00%	0
4-or-more person household.	50.00%	2
TOTAL		4

### Q14 What was your total household income last year?



ANSWER CHOICES	RESPONSES	
Less than \$5,000.	0.00%	0
\$5,000 to \$9,999.	0.00%	0
\$10,000 to \$14,999.	0.00%	0
\$15,000 to \$19,999.	0.00%	0
\$20,000 to \$24,999.	0.00%	0
\$25,000 to \$34,999.	0.00%	0
\$35,000 to \$49,999.	50.00%	2
\$50,000 to \$74,999.	0.00%	0
\$75,000 to \$99,999.	0.00%	0
\$100,000 to \$149,999.	0.00%	0
\$150,000 or more.	50.00%	2
TOTAL		4

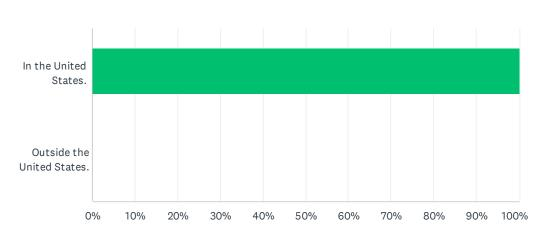
# Q15 Do you have a physical disability?



ANSWER CHOICES	RESPONSES	
Yes.	25.00%	1
No.	75.00%	3
TOTAL		4

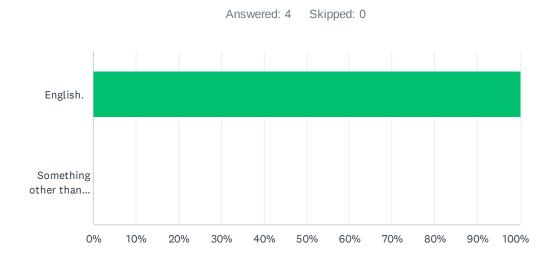
# Q16 Where were you born?





ANSWER CHOICES	RESPONSES	
In the United States.	100.00%	4
Outside the United States.	0.00%	0
TOTAL		4

# Q17 What is the primary language spoken in your home?



ANSWER C	HOICES	RESPONSES	
English.		100.00%	4
Something	other than English (please specify).	0.00%	0
TOTAL			4
#	SOMETHING OTHER THAN ENGLISH (PLEASE SPECIFY).	DATE	
	There are no responses.		